KUMARAGURU COLLEGE OF TECHNOLOGY

An autonomous Institution affiliated to Anna University, Chennai

COIMBATORE – 641 049

B.TECH., INFORMATION TECHNOLOGY

REGULATIONS 2018A (2021 Batch)



CURRICULUM AND SYLLABI

I to VIII Semesters

Department of Information Technology

VISION

The department of Information Technology aspires to become a school of excellence in providing quality education, constructive research and professional opportunities in Information Technology.

MISSION

- To provide academic programs that engage, enlighten and empower the students to learn technology through practice, service and outreach
- * To educate the students about social responsibilities and entrepreneurship
- To encourage research through continuous improvement in infrastructure, curriculum and faculty development in collaboration with industry and institutions

PROGRAMEDUCATIONAL OBJECTIVES (PEOs)

- **PEO1 :** Graduates will have progressive learning and successful career in Information, Communication Technologies and their applications
- **PEO2 :** Graduates will be leaders in their chosen field
- **PEO3 :** Graduates will utilize the acquired technical skills and knowledge for the benefit of society

PROGRAMOUTCOMES (POs)

- **PO1 : Engineering knowledge:**Apply the knowledge of mathematics, science, engineering fundamentals, and an engineering specialization to the solution of complex engineering problems.
- **PO2 : Problem analysis:**Identify, formulate, research literature, and analyze complex engineering problems reaching substantiated conclusions using first principles of mathematics, natural sciences, and engineering sciences.
- **PO3 : Design/development of solutions:**Design solutions for complex engineering problems and design system components or processes that meet the specified needs with appropriate consideration for the public health and safety, and the cultural, societal, and environmental considerations.
- **PO4 : Conduct investigations of complex problems:**Use research-based knowledge and research methods including design of experiments, analysis and interpretation of data, and synthesis of the information to provide valid conclusions.
- **PO5 :** Modern tool usage: Create, select, and apply appropriate techniques, resources, and modern engineering and IT tools including prediction and modeling to complex engineering activities with an understanding of the limitations.

- **PO6 : The engineer and society:** Apply reasoning informed by the contextual knowledge to assess societal, health, safety, legal and cultural issues and the consequent responsibilities relevant to the professional engineering practice.
- **PO7 : Environment and sustainability:** Understand the impact of the professional engineering solutions in societal and environmental contexts, and demonstrate the knowledge of, and need for sustainable development.
- **PO8 : Ethics:** Apply ethical principles and commit to professional ethics and responsibilities and norms of the engineering practice.
- **PO9 :** Individual and team work: Function effectively as an individual, and as a member or leader in diverse teams, and in multidisciplinary settings.
- **PO10 : Communication:** Communicate effectively on complex engineering activities with the engineering community and with society at large, such as, being able to comprehend and write effective reports and design documentation, make effective presentations, and give and receive clear instructions.
- **PO11 : Project management and finance:** Demonstrate knowledge and understanding of the engineering and management principles and apply these to one's own work, as a member and leader in a team, to manage projects and in multidisciplinary environments.
- **PO12 : Life-long learning:** Recognize the need for, and have the preparation and ability to engage in independent and life-long learning in the broadest context of technological change.

PROGRAM SPECIFIC OUTCOMES (PSOs)

1. Technical Skills: Apply the fundamental knowledge to **develop computer based solutions** in the areas related to information management and networking.

2. Leadership Skills: Apply standard practices and strategies in managing quality software products.

3. Social Responsibility: Develop attitude to understand the societal issues and apply the acquired professional skills to provide feasible IT based solutions

KUMARAGURU COLLEGE OF TECHNOLOGY

COIMBATORE – 641 049

REGULATIONS 2018

B.TECH INFORMATION TECHNOLOGY CURRICULUM

List of Courses

S.No	Course code	Course Title	Course Mode	CT	L	T	P	J	С	Pre-requisite
		BASIC SCIENCE	ES(BS)							
1	U18MAI1202	Linear Algebra and Calculus	Embedded - Theory	BS	3	0	2	0	4	
			& Lab							
2	U18PHI2202	Engineering Physics	Embedded - Theory	BS	3	0	2	0	4	
			& Lab							
3	U18MAI2201	Advanced Calculus and Laplace	Embedded - Theory	BS	3	0	2	0	4	U18MAI1202
		Transforms	& Lab							
4	U18MAT3102	Discrete Mathematics	Theory	BS	3	1	0	0	4	
5	U18MAI4201	Probability and Statistics	Embedded - Theory	BS	3	0	2	0	4	
			& Lab							
6	U18MAT5101	Partial Differential Equations and	Theory	BS	3	1	0	0	4	-
		Transforms								
	Total Credits 2						24			

S.No	Course code	Course Title	Course Mode	CT	L	T	P	J	С	Pre-
		HUMANITIES AND SOC	CIAL SCIENCES(HS)							requisite
1	U18	Language Elective	Embedded - Theory & Lab	HS	2	0	2	0	3	
2	U18ENI0202	Professional Communication	Embedded - Theory & Lab	HS	2	0	2	0	3	
3	U18VET4101	Universal Human Values 2:Understanding Harmony	Theory	HS	2	1	0	0	3	
4	U18ITT7001	Social Media Marketing	Theory	HS	3	0	0	0	3	-
					То	tal (Cred	lits	12	

S.No	Course code	Course Title	Course Mode	СТ	L	Т	Р	J	С	Pre- requisite
			Language Electives							

1	U18FRI2201	French Level I	Embedded - Theory and Lab	HS	2	0	2	0	3	
2	U18GEI2202	German Level I	Embedded - Theory and Lab	HS	2	0	2	0	3	
3	U18HII2201	Hindi Level I	Embedded - Theory and Lab	HS	2	0	2	0	3	
4	U18JAI2201	Japanese Level I	Embedded - Theory and Lab	HS	2	0	2	0	3	

S.No	Course code	Course Title	Course Mode	CT	L	Τ	P	J	C	Pre-requisite
	1	ENGIN	EERING SCIENCES(ES)	I	<u> </u>					
1	U18CSI1201	Structured Programming using C	Embedded - Theory & Lab	ES	3	0	2	0	4	
2	U18EEI1201	Basic Electrical and Electronics Engineering	Embedded - Theory & Lab	ES	3	0	2	0	4	
3	U18INI1600	Engineering Clinic-I	Project based course with lab	ES	0	0	4	2	3	
4	U18CSI2201	Python Programming	Embedded - Theory & Lab	ES	2	0	2	0	3	U18CSI1201
5	U18INI2600	Engineering Clinic-II	Project based course with lab	ES	0	0	4	2	3	U18INI1600
6	U18ECT3011	Principles of Communication	Theory	ES	3	0	0	0	3	
7	U18ITI3203	Object Oriented Programming	Embedded - Theory & Lab	ES	3	0	2	0	4	U18CSI2201
8	U18INI3600	Engineering Clinic-III	Project based course with lab	ES	0	0	4	2	3	U18INI2600
9	U18INI4600	Engineering Clinic-IV	Project based course with lab	ES	0	0	4	2	3	U18INI3600
					To	tal (Cred	its	30	

S.No	Course code	Course Title	Course Mode	CT	L	Τ	Р	J	С	Pre-requisite
		Professional Core	e (PC)							
1	U18ITI2201	Digital Logic and Microprocessor	Embedded -	PC	3	0	2	0	4	U18EEI1201
			Theory & Lab							
2	U18ITT3001	Computer Architecture	Theory	PC	3	0	0	0	3	-
3	U18ITI3202	Data Structures	Embedded -	PC	3	0	2	0	4	-
			Theory & Lab							
4	U18ITT4001	Operating Systems	Theory	PC	3	0	0	0	3	-
5	U18ITI4202	Design and Analysis of	Embedded -	PC	3	0	2	0	4	U18ITI3202
		Algorithms	Theory & Lab							
6	U18ITI4303	Data Base Management Systems	Embedded -	PC	3	0	0	2	4	-
			Theory & Project							
7	U18ITI4204	Computer Networks	Embedded -	PC	3	0	2	0	4	U18ECT3011
			Theory & Lab							

					To	tal (Cred	lits	62	
			Theory and Lab							
17	U18ITI7203	Machine Learning	Embedded -	PC	3	0	2	0	4	U18ITI5201
			Theory and Lab							
16	U18ITI7202	Cloud Computing	Embedded -	PC	2	0	2	0	3	U18ITI4204
			Theory & Project							
15	U18ITI6304	Big Data Analytics	Embedded -	PC	3	0	0	2	4	U18ITI5201
			Theory & Lab							
14	U18ITI6203	Web Technology	Embedded -	PC	3	0	2	0	4	U18ITI3203
		and Protocols								010111201
13	U18ITT6002	Internet of Things – Architecture	Theory	PC	3	0	0	0	3	U18ITI4204
12	U18ITT6001	Information Security	Theory	PC	3	0	0	0	3	U18ITT5002
			Theory & Project							
11	U18ITI5304	Software Engineering	Embedded -	PC	3	0	0	2	4	-
			Theory & Lab							
10	U18ITI5203	Mobile and Pervasive Computing	Embedded -	PC	3	0	2	0	4	U18ITI4204
		Security								
9	U18ITT5002	Cryptography and Network	Theory	PC	3	0	0	0	3	U18ITI4204
			Theory & Lab							U18MAI4201
8	U18ITI5201	Data Mining Techniques	Embedded -	PC	3	0	2	0	4	U18ITI4303,

S.No	Course code	Course Title	Course Mode	СТ	L	Τ	Р	J	C	Pre-
										requisite
		Proje	ct Work(PW)							
1	U18ITP7704	Project Phase-I	Project only	Project	0	0	0	6	3	
			Course	Work						
2	U18ITP8701	Project Phase-II	Project only	Project	0	0	0	24	12	
			Course	Work						
						Tot	tal C	redits	15	

S.No	Course code	Course Title	Course	CT	L	Τ	P	J	С	Pre-
			Mode							requisite
		Professional Elective (Theo	ory/Embedd	led) (F	PE)					
1	U18****	Professional Elective – I	Theory	PE	3	*	*	*	3	
2	U18****	Professional Elective – II	Theory	PE	3	*	*	*	3	
3	U18****	Professional Elective – III	Theory	PE	3	*	*	*	3	
4	U18****	Professional Elective – IV	Theory	PE	3	*	*	*	3	
	Total Credits 12									

S.No	Course code	Course Title	Course	СТ	L	Τ	P	J	С	Pre-
			Mode							requisite
		Ор	en Elective ((OE)						
1	U18****	Open Elective – I	Theory	OE	3	0	0	0	3	
2	U18****	Open Elective – II	Theory	OE	3	0	0	0	3	
					Т	otal	Cre	dits	6	

Professional Electives / Honors - Specialization Track (From 2022 Batch), Professional Elective (2021 Batch) and minors for Non – Computing Departments

S.	Specializat	Course Code	Course Name	Course	L	T	Р	J	Cr	Pre-requisite	Offered
N	ion Track			Mode					ed it		to
0.			Profession	al Elective (P	 (E.)				IL		
1.	Extended	U18CSE0314	3D Modelling	Embedded	2	0	0	2	3	U18ITI3203	CSE, IT,
	Reality		and Game Design	- Theory &		Ū					AIDS
	5			Project							
2.		U18CSE0315	Augmented Reality	Embedded	2	0	0	2	3	U18ITI3203	CSE, IT,
			and Virtual Reality	- Theory &							AIDS
			Application	Project							
			Development								
3.		U18CSE0016	Advanced Metaverse	Theory	3	0	0	0	3	-	CSE, IT,
			Technologies								AIDS
4.				Embedded						U18ITI3203	CSE, IT,
		U18CSE0228	Game Programming	- Theory &	2	0	2	0	3		AIDS
_			7 1 11 1 7	Lab							
5.	IoT, Edge,	U18CSE0217	Embedded Systems	Embedded	2	0	2	0	3	U18ITI2201	CSE, IT,
	UAV		for IoT	- Theory &							AIDS
6		U18CSE0318	LaT Sustana Dasian	Lab Embedded	2	0	0	2	2	11101712201	COE IT
6.		018CSE0318	IoT Systems Design		2	0	0	2	3	U18ITI2201	CSE, IT, AIDS
				- Theory & Project							AIDS
7.		U18CSE0219	IoT Application	Embedded	2	0	2	0	3	U18ITI2201	CSE, IT,
/.		0100320217	Development	- Theory &			2		5	010112201	AIDS
			Development	Lab							7 MD 5
8.		U18CSE0220	3D Printing	Embedded	2	0	2	0	3	-	CSE, IT,
				- Theory &		Ū					AIDS
				Lab							
9.		U18CSE0221	Robotic Operating	Embedded	2	0	2	0	3	U18ITT4001	CSE, IT,
			Systems	- Theory &							AIDS
				Lab							
10.		U18CSE0022	Software Defined	Theory	3	0	0	0	3	U18ITT3001	CSE, IT,
			Vehicle								AI&DS
11.	Cyber	U18CSE0223	Ethical Hacking and	Embedded	2	0	2	0	3	U18ITI4204	CSE, IT,
	Security		Network Defence	- Theory &							AI&DS
				Lab							
12.		U18CSE0024	Cyber Ethics and	Theory	3	0	0	0	3	NIL	CSE, IT,
10		LIIOCODOCO	Laws	T 1 1 1 1	-						AI&DS
13.		U18CSE0225	Secure Software	Embedded	2	0	2	0	3	U18ITI4204	CSE, IT,
			Development	- Theory &							AI&DS
14.		U18CSE0226	Notwork Somity	Lab Embedded	2	0	2	0	3	U18ITI4204	CSE, IT,
14.		U10CSEU220	Network Security Administration	- Theory &	2	U	Ζ	U	3	0101114204	AI&DS
				- Theory & Lab							AIGDS
				Lau	<u> </u>						

S. N	Specializat ion Track	Course Code	Course Name	Course Mode	L	T	Р	J	Cr ed	Pre-requisite	Offered to
0.									it		
		I	Profession	al Elective (P	E)					I	
15.		U18CSE0227	Digital Forensics	Embedded - Theory & Lab	2	0	2	0	3	U18ITI4204	CSE, IT, AI&DS
16.	Automation and Artificial	U18AIE0211	Computer Vision	Embedded - Theory & Lab	2	0	2	0	3	U18MAI1201 U18MAT3102	CSE, IT, ISE
17.	Intelligence	U18AIE0212	Intelligent Automation systems	Embedded - Theory & Lab	2	0	2	0	3	U18MAI1201 U18MAT3102	CSE, IT, ISE, AI&DS
18.		U18AIE0214	Generative AI	Embedded - Theory & Lab	2	0	2	0	3	U18MAI1201 U18MAT3102	CSE, IT, ISE, AI&DS
19.		U18AIE0015	Responsible AI	Theory	3	0	0	0	3	U18MAI1201 U18MAT3102	CSE, IT, ISE, AI&DS
20.	Data Science, Analytics	U18AIE0216	Principles of Data Science	Embedded - Theory & Lab	2	0	2	0	3	U18MAI4201	CSE, IT, ISE
21.	and Visualizatio n Cohort	U18AIE0217	Data Processing Techniques	Embedded - Theory & Lab	2	0	2	0	3	U18ITI4303	CSE, IT, ISE, AI&DS
22.		U18AIE0218	Data Modelling	Embedded - Theory & Lab	2	0	2	0	3	U18ITI4303	CSE, IT, ISE, AI&DS
23.		U18AIE0219	Data Analysis and Visualization	Embedded - Theory & Lab	2	0	2	0	3	U18ITI4303	CSE, IT, ISE
24.		U18AIE0220	Business Intelligence for Decision Making	Embedded - Theory & Lab	2	0	2	0	3	U18CSI2201	CSE, IT, ISE, AI&DS
25.		U18AIE0021	Data Ethics and Privacy	Theory	3	0	0	0	3	U18ITI4303	CSE,IT, ISE, AI&DS
26.	Network and Distributed	U18ITE0218	Smart Contract Development	Embedded - Theory & Lab	2	0	2	0	3	U18ITE0007	CSE, IT
27.	Computing	U18ITE0019	Decentralized Finance	Theory	3	0	0	0	3	U18ITI4204	CSE, IT
28.	Cloud	U18ITE0220	Virtualization and	Embedded	2	0	2	0	3	U18ITI3001	CSE, IT,

S. N o.	Specializat ion Track	Course Code	Course Name	Course Mode	L	Τ	Р	J	Cr ed it	Pre-requisite	Offered to
			Profession	al Elective (P	E)	<u> </u>					
	Computing		Resource	- Theory &							ISE,
			Management	Lab							AI&DS
29.		U18ITE0221	Cloud Infrastructure	Embedded	2	0	2	0	3	U18ITI3001	CSE, IT,
			and Architecture	- Theory & Lab							ISE, AI&DS
30.		U18ITE0222	Cloud Storage	Embedded	2	0	2	0	3	U18ITI3001	CSE, IT,
			Management	- Theory & Lab							ISE, AI&DS
31.		U18ITE0323	Cloud Application	Embedded	2	0	0	2	3	U18ITI7202	CSE, IT,
			Development	- Theory & Project							ISE, AI&DS
32.		U18ITE0224	Cloud Security	Embedded	2	0	2	0	3	U18ITI7202	CSE, IT,
				- Theory & Lab							ISE, AI&DS
33.		U18ITE0325	Cloud Automation	Embedded	2	0	0	2	3	U18ITI7202	CSE, IT,
55.		0101120323		- Theory &	2		U		5	010111/202	ISE,
				Project							AI&DS
34.		U18ITE0226	Full Stack	Embedded	2	0	2	0	3	U18ITI6203	CSE, IT,
			software	- Theory &							AI&DS
			Development	Lab							
35.	Web and			Embedded							CSE, IT,
	Software	U18ITE0227	UI and UX Design	- Theory &	2	0	2	0	3	U18ITI6203	AI&DS
	Developme nt			Lab							
36.	111			Embedded						U18ITI5304	CSE, IT,
		U18ITE0228	Principles of DevOps	- Theory & Lab	2	0	2	0	3		AI&DS

	OTHER PROFESSIONAL ELECTIVE COURSES											
S.No	Course Code	Course Title	Course	CT	L	Τ	P	J	C			
			Mode									
1.	U18ITE0001	Artificial Intelligence	Theory	PE	3	0	0	0	3	U18MAT3102		
2.	U18ITE0002	Deep Learning	Theory	PE	3	0	0	0	3	U18ITI7203		
3.	U18ITE0003	Data Visualization	Theory	PE	3	0	0	0	3			
4.	U18ITE0014	Business Intelligence	Theory	PE	3	0	0	0	3			
5.	U18ITE0015	Natural Language	Theory	PE	3	0	0	0	3			
		Processing										
6.	U18ITE0016	Information Retrieval	Theory	PE	3	0	0	0	3			
		Techniques										
7.	U18ITE0004	Information Coding	Theory	PE	3	0	0	0	3			
		Techniques										
8.	U18ITE0005	Web Application Security	Theory	PE	3	0	0	0	3	U18ITT5001		

										U18ITI6203
9.	U18ITE0006	Biometric Systems	Theory	PE	3	0	0	0	3	
10.	U18ITE0007	Blockchain Technology	Theory	PE	3	0	0	0	3	U18ITT5002
11.	U18ITE0008	Adhoc and Sensor	Theory	PE	3	0	0	0	3	U18ITI4204
		Networks								0181114204
12.	U18ITE0009	Next Generation	Theory	PE	3	0	0	0	3	U18ITI4204
		Networks								0181114204
13.	U18ITE0010	Software Defined	Theory	PE	3	0	0	0	3	U18ITI4204
		Networks								0181114204
14	U18ITE0017	Security of Internet of	Theory	PE	3	0	0	0	3	U18ITT6002
		Things								0181110002
15.	U18ITE0011	Distributed Systems	Theory	PE	3	0	0	0	3	U18ITT4001
16.	U18ITE0012	Principles of Compiler	Theory	PE	3	0	0	0	3	
		Design								
17.	U18ITE0013	Graphics and Multimedia	Theory	PE	3	0	0	0	3	
18.	U18CSE0013	Professional Readiness	Theory	PE	0	0	6	0	3	
		for Innovation,								
		Employability and								
		Entrepreneurship								

S.No	Course code	Course Title	Course	СТ	L	Τ	P	J	C	Pre-requisite
			Mode							
		Mandatory	Courses							
1	U18CHT4000	Environmental Science	Theory	Mandatory	3	0	0	0	0	
		and Engineering		(non CGPA)						
2	U18INT5000	Constitution of India	Theory	Mandatory	2	0	0	0	0	
				(non CGPA)						
					Tot	tal (Cred	lits	0	

Courses Offered by Forge (for Protosem Students)

S.No	Course Code	Course Name	Course Type	Credits
1.	U18CSE0828	Computational Hardware	PE	3
2.	U18CSE0829	Coding For Innovators	PE	3
3.		Industrial Design & Rapid Prototyping	PE	3
	U18CSE0830	Techniques		
4.	U18CSE0831	Industrial Automation	PE	3
5.	U18CSP0532	MUP Development	Practical	12

TENTATIVE SEMESTER

SEMESTER I											
S.No	Course Code	Course Title	Course Mode	СТ	L	T	P	J	С	requisite	
1	U18MAI1202	Linear Algebra and	Embedded -	Engineering	3	0	2	0	4	-	
		Calculus	Theory & Lab	Sciences							
2	U18CSI1201	Structured	Embedded -	Engineering	3	0	2	0	4	-	
		Programming using	Theory & Lab	Sciences							
		C									
3	U18EEI1201	Basic Electrical and	Embedded -	Engineering	3	0	2	0	4	-	
		Electronics	Theory & Lab	Sciences							
		Engineering									
4	U18ENI1202	Fundamentals of	Embedded -	Engineering	2	0	2	0	3	-	
		Communication I	Theory & Lab	Sciences							
5	U18INI1600	Engineering Clinic I	Embedded -	Engineering	0	0	4	2	3	-	
Lab & Project Sciences											
Total Credits 18											
Total Periods per week 25											

	SEMESTER – II										
S.No	Course Code	Course Title	Course Mode	СТ	L	T	P	J	C		
1	U18MAI2201	Advanced Calculus	Embedded -	Basic	3	0	2	0	4	U18MAI1201	
		and Laplace	Theory & Lab	Sciences							
	Transforms										
2	U18PHI2202	Engineering Physics	Embedded -	Basic	3	0	2	0	4	-	
			Theory & Lab	Sciences							
3	U18CSI2201	Python Programming	Embedded -	Engineering	2	0	2	0	3	U18CSI1201	
			Theory & Lab	Sciences							
4	U18ITI2201	Digital Logic and	Embedded -	Professional	3	0	2	0	4	U18EEI1201	
		Microprocessor	Theory & Lab	Core							
5	U18ENI2202	Fundamentals of	Embedded -	Humanities	2	0	2	0	3	U18ENI1201	
		Communication II	Theory & Lab	and Social							
				Sciences							
6	U18INI2600	Engineering Clinic II	Embedded -	Engineering	0	0	4	2	3	-	
			Lab& Project	Sciences							
					Tot	al C	Cred	lits	21		
Total Periods per week 29											

	Pre-									
S.No	Course Code	Course Title	Course Mode	СТ	L	Т	Р	J	C	requisite
1	U18MAT3102	Discrete	Theory	Basic	3	1	0	0	4	-
		Mathematics		Sciences						
2	U18ECT3011	Principles of	Theory	Engineering	3	0	0	0	3	-
		Communication		Sciences						
3	U18ITT3001	Computer	Theory	Professional	3	0	0	0	3	-
		Architecture		Core						
4	U18ITI3202	Data Structures	Embedded -	Professional	3	0	2	0	4	-
			Theory &	Core						
			Lab							

5	U18ITI3203	Object Oriented Programming	Embedded - Theory & Lab	Engineering Sciences	3	0	2	0	4	U18CSI2201
6	U18INI3600	Engineering Clinic III	Embedded –Lab & Project	Engineering Sciences	0	0	4	2	3	U18INI2600
				T-4-1 D-		al C			21	
	Total Periods per week 26									

SEMESTER – IV											
S.No	Course Code	Course Title	Course Mode	СТ	L	Т	P	J	C		
1	U18MAI4201	Probability and Statistics	Embedded	Basic	3	0	2	0	4	-	
			- Theory & Lab	Sciences							
2	2U18ITT4001Operating SystemsTheoryProfessional30003Core										
3	U18ITI4202	Design and Analysis of Algorithms	Embedded - Theory & Lab	Professional Core	3	0	2	0	4	U18ITI3202	
4	U18ITI4303	Data Base Management Systems	Embedded - Theory &Project	Professional Core	3	0	0	2	4	-	
5	U18ITI4204	Computer Networks	Embedded - Theory & Lab	Professional Core	3	0	2	0	4	U18ECT3011	
6	U18INI4600	Engineering Clinic IV	Embedded - Lab& Project	Engineering Sciences	0	0	4	2	3	U18INI3600	
7	U18VET4101*	Universal Human Values 2:UnderstandingHarmony	Theory	Humanities and Social Sciences	2	1	0	0	3		
8U18CHT4000Environmental Science and EngineeringTheoryMC30000											
Total Credits 25											
	Total Periods per week 35										
Note:	* (2020 Batch On	wards)									

	Pre-requisite									
S.No	Course Code	Course Title	Course Mode	СТ	L	T	Р	J	С	
1	U18MAT5101	Partial Differential Equations and Transforms	Theory	Basic Sciences	3	1	0	0	4	-
2	U18ITI5201	Data Mining Techniques	Embedded - Theory & Lab	Professional Core	3	0	2	0	4	U18ITI4303, U18MAI4201
3	U18ITT5002	Cryptography	Theory	Professional	3	0	0	0	3	U18ITI4204

		and Network Security		Core						
4	U18ITI5203	Mobile and Pervasive Computing	Embedded - Theory & Lab	Professional Core	3	0	2	0	4	U18ITI4204
5	U18ITI5304	Software Engineering	Embedded - Theory & Project	Professional Core	3	0	0	2	4	-
6	U18ITE	Professional Elective I	Theory	Professional Elective	3	0	0	0	3	-
7	U18	Open Elective	Theory	Professional Elective	3	0	0	0	3	-
8	U18INT5000	Constitution of India	Theory	MC	2	0	0	0	0	
					То	tal (Cred	lits	25	
				Total P	Period	s pe	r we	ek	30]

		SE	MESTER – VI							Pre-requisite
S.No	Course Code	Course Title	Course Mode	СТ	L	T	P	J	C	
1	U18ITT6001	Information	Theory	Professional	3	0	0	0	3	U18ITT5002
		Security		Core						
2	U18ITT6002	Internet of	Theory	Professional	3	0	0	0	3	U18ITI4204
		Things –		Core						
		Architecture								
		and Protocols								
3	U18ITI6203	Web	Embedded –	Professional	3	0	2	0	4	U18ITI3203
		Technology	Theory & Lab	Core						
4	U18ITI6304	Big Data	Embedded –	Professional	3	0	0	2	4	U18ITI5201
		Analytics	Theory &	Core						
			Project							
5	U18ITI7202	Cloud	Embedded –	Professional	2	0	2	0	3	U18ITI4204
		Computing	Theory and Lab	Core						
6	U18ITE	Professional	Theory	Professional	3	0	0	0	3	-
		Elective II		Elective						
7	U18	Open Elective	Theory	Professional	3	0	0	0	3	-
				Elective						
	Total Credits 23									
	Total Periods per week 20								26	

	SEMESTER – VII									
S.No	Course Code	Course Title	Course Mode	СТ	L	T	Р	J	С	requisite
1	U18ITT7001	Social Media Marketing	Theory	Humanities and Social Sciences	3	0	0	0	3	-
2	U18ITI7203	Machine Learning	Embedded – Theory and Lab	Professional Core	3	0	2	0	4	U18ITI5201

3	U18ITE	Professional	Theory	Professional	3	0	0	0	3	-
		Elective III		Elective						
4	U18ITE	Professional	Theory	Professional	3	0	0	0	3	-
		Elective IV		Elective						
5	U18ITP7704	Project Phase I	Project	Project	0	0	0	6	3	-
		_	-	Work						
	Total Credits						16			
	Total Periods per week						17			
						-			1/	

SEMESTER – VIII									Pre-	
S.No	Course Code	Course Title	Course Mode	СТ	L	Т	Р	J	C	requisite
1	U18ITP8701	Project Phase II	Project	PW	0	0	0	24	12	U18ITP7704
	Total Credits 12									
	Total Periods per week 24									

	List of Mandatory Non-Credit Courses							
S.No	Couse Code	Course Title	Course Mode	СТ	Semester			
1	U18CHT4000	Environmental Science and Engineering	Theory	MC	4			
2	U18INT5000	Constitution of India	Theory	MC	5			

	List of Mandatory Courses with Credits								
S.No	Course Code	Course Title	Course Mode	Credit	Semester				
1	U18VET4101	Universal Human Values 2:Understanding Harmony	Theory	3	4				

S.No	BATCH	Total Credits
1	2021	161

BASIC SCIENCES(BS)

U18MAI1202 LINEAR ALGEBRA AND CALCULUS (Common to All branches)

L	Т	Р	J	C
3	0	2	0	4

COURSE OUTCOMES

After successful completion of this course, the students should be able to:

CO1: Identify eigenvalues and eigenvectors and apply Cayley Hamilton theorem. **CO2:** Apply orthogonal diagonalisation to convert quadratic form to canonical form. **CO3:**Solve first order ordinary differential equations and apply them to certain physical situations.

CO4: Solve higher order ordinary differential equations.

CO5:Evaluate the total derivative of a function, expand the given function as series and locate the maximum and minimum for multivariate function.

CO6:Determine Rank, Inverse, Eigenvalues, Eigenvectors of the given matrix, Maxima-Minima of the function and Solving Differential equations using MATLAB

	CO/PO Mapping											
	(S/M/W indicates strength of correlation) S-Strong, M-Medium, W-Weak											
COs	Progr	amme	Outcon	nes(PC	Ds)							
	PO1	PO2	PO3	PO4	PO5	PO6	PO7	PO8	PO9	PO10	PO11	PO12
CO1	S	S			М				М	М		М
CO2	S	S			М				М	М		М
CO3	S	S			М				М	М		М
CO4	S	S			Μ				М	М		М
CO5	S	S			М				М	М		М
CO6	S	S			М				М	М		М

Pre-requisite: NIL

COURSE ASSESSMENT METHODS:

DIRECT

- 1. Continuous Assessment Test I, II (Theory component)
- 2. Open Book Test; Cooperative Learning Report, Assignment; Journal Paper Review, Group Presentation, Project Report, Poster Preparation, Prototype or Product
- 3. Demonstration etc (as applicable) (Theory component)
- 4. Pre/Post Experiment Test/Viva; Experimental Report for each Experiment (lab Component)
- 5. Model Examination (lab component)
- 6. End Semester Examination (Theory and lab components)

INDIRECT

1. Course-end survey

THEORY COMPONENT

MATRICES

Rank of a matrix – Consistency of a system of linear equations - Rouche's theorem - Solution of a system of linear equations - Linearly dependent and independent vectors– Eigenvalues and Eigenvectors of a real matrix – Properties of eigenvalues and eigenvectors – Cayley Hamilton theorem (excluding proof)

DIAGONALISATION OF A REAL SYMMETRIC MATRIX

Orthogonal matrices – Orthogonal transformation of a symmetric matrix to diagonal form – Reduction of quadratic form to canonical form by orthogonal transformation.

FIRST ORDER ORDINARY DIFFERENTIAL EQUATIONS

Leibnitz's equation – Bernoulli's equation – Equations of first order and higher degree - Clairauts form– Applications: Orthogonal trajectories.

HIGHER ORDER LINEAR DIFFERENTIAL EQUATIONS

Linear equations of second and higher order with constant coefficients – Euler's and Legendre's linear equations – Method of variation of parameters – First order Simultaneous linear equations with constant coefficients – Applications.

FUNCTIONS OF SEVERAL VARIABLES

Total derivative – Taylor's series expansion – Maxima and minima of functions of two variables – Constrained maxima and minima: Lagrange's multiplier method with single constraints – Jacobians.

Theory: 45	Tutorial: 0	Practical: 0	Project: 0	Total: 45 Hours

REFERENCES

- 1. Grewal B.S., "Higher Engineering Mathematics", Khanna Publishers, New Delhi, 41st Edition, 2011.
- 2. Ramana B.V., "Higher Engineering Mathematics", Tata McGraw Hill Co. Ltd., New Delhi, 11th Reprint, 2010.
- 3. Kreyzig E., "Advanced Engineering Mathematics", Tenth Edition, John Wiley and sons, 2011.
- 4. Veerarajan T., Engineering Mathematics (for First Year), Tata McGraw Hill Pub. Co. Ltd., New Delhi, Revised Edition, 2007
- 5. Kandasamy P., Thilagavathy K., and Gunavathy K., "Engineering Mathematics", S. Chand & Co., New Delhi, (Reprint) 2008
- 6. Venkataraman M.K., "Engineering Mathematics", The National Pub. Co., Chennai,2003
- Weir, MD, Hass J, Giordano FR: Thomas' Calculus, Pearson education 12th Edition, 2015
- 8. P.Bali., Dr. Manish Goyal., Transforms and partial Differential equations, University Science Press, New Delhi, 2010
- 9.G.B.Thomas and R.L.Finney, Calculus and analytical geometry, 11th Edition, PearsonEducation, (2006)

6 Hours

11 Hours

11 Hours

6 Hours

11 Hours

LAB COMPONENT

List of MATLAB Programmes:

- 1. Introduction to MATLAB.
- 2. Matrix Operations Addition, Multiplication, Transpose, Inverse
- 3. Rank of a matrix and solution of a system of linear equations
- 4. Characteristic equation of a Matrix and Cayley-Hamilton Theorem.
- 5. Eigenvalues and Eigenvectors of Higher Order Matrices
- 6. Curve tracing
- 7. Solving first order ordinary differential equations.
- 8. Solving second order ordinary differential equations.
- 9. Determining Maxima and Minima of a function of one variable.
- 10. Determining Maxima and Minima of a function of two variables.

Theory: 0	Tutorial: 0	Practical: 30	Project: 0	Total: 30 Hours
Theory: 0	Tutorial: 0	Practical: 30	Project: 0	Total: 30 Hours

U18PHI2201	Engineering Physics
	(Common to AU, ECE, CE, IT, MEC, ME)

L	Т	Р	J	C
3	0	2	0	4

COURSE OUTCOMES

After successful completion of this course, the students should be able to

CO1: Understand the principles of motion and rotation of a rigid body in the plane.

- **CO2:** Enhance the fundamental knowledge in properties of matter and its applications relevant to various streams of engineering and technology.
- **CO3:** To introduce the phenomenon of heat and account for the consequence of heat transfer in engineering systems.
- **CO4:** To apply the concepts of electrostatics and dielectrics for various engineering applications.

CO5: To understand the basics of magnetostatics.

CO6: To introduce and provide a broad view of the smart materials and Nano science to undergraduates.

Pre-requisites: High School Education

CO PO Mapping

COs		Programme Outcomes (POs)											PS	SO
	PO	PO	PO	PO	PO	PO	PO	PO	PO	PO1	PO1	PO1	PSO1	PSO
	1	2	3	4	5	6	7	8	9	0	1	2		2
CO1	S		М									M	М	
CO2	S		M									M	М	
CO3	S		M									M	М	
CO4	S		M									M		М
CO5	S		М									M		М
CO6	S		М	М								М		М

COURSE ASSESSMENT METHODS

Direct

- 1. Continuous Assessment Test I, II (Theory component)
- 2. Cooperative learning report, Assignment; Group Presentation, Project report, Poster preparation,
- 3. Pre/Post experiment Test/Viva; Experimental Report for each experiment (lab component)
- 4. Model examination (lab component)
- 5. End Semester Examination (Theory and lab component)

Indirect

1. Course-end survey

THEORY COMPONENT CONTENTS

KINEMATICS & RIGID BODY MOTION

Definition and motion of a rigid body in the plane; Rotation in the plane; Kinematics in a coordinate system rotating and translating in the plane; Angular momentum about a point of a rigid body in planar motion; Euler's laws of motion, their independence from Newton's laws, and their necessity in describing rigid body motion; Examples.

PROPERTIES OF MATTER

Hooke's Law Stress - Strain Diagram - Elastic moduli - Relation between elastic constants - Poisson's Ratio - Expression for bending moment and depression - Cantilever - Expression for Young's modulus by Non-uniform bending and its experimental determination.

HEAT

Specific heat capacity, thermal capacity. Temperature rise. Coefficient of linear thermal expansion. Methods of measurement of thermal expansion. Thermal stresses in composite structures due to non-homogeneous thermal expansion. Applications -The bimetallic strip. Expansion gaps and rollers in engineering structures. Thermal conductivity: differential equation of heat flow. Lee's disc apparatus for determination of thermal conductivity. Thermal Insulation. Convection and radiation. Applications to refrigeration and power electronic devices.

ELECTROSTATICS & MAGNETOSTATICS

ELECTROSTATICS: Maxwell's equation for electrostatics – E due to straight conductors, circular loop, infinite sheet of current - electric field intensity (D) - Electric potential - dielectrics - dielectric polarization - internal field – Clasious - Mosotti equation - dielectric strength - applications.

MAGNETOSTATICS: Maxwell's equation for magnetostatics - B in straight conductors, circular loop, infinite sheet of current - Lorentz force, magnetic field intensity (H) – Biot–Savart's Law – Ampere's Circuit Law –Magnetic flux density (B).

NEW ENGINEERING MATERIALS AND NANO TECHNOLOGY 9 Hours

New Engineering Materials: Metallic glasses – preparation, properties and applications – Shape memory alloys (SMA) – characteristics, properties of NiTi alloy applications - advantages and disadvantages of SMA.

Nano Materials: synthesis - Ball milling - Sol-gel - Electro deposition — properties of nano particles and applications. – Carbon Nano Tubes – fabrication by Chemical Vapour Deposition - structure, properties & applications.

Theory: 45Tutorial: 0Practical: 0Project: 0Total: 45 Hours

9 Hours

9 Hours

9 Hours

9 Hours

REFERENCES

- 1. Essential University Physics, Vols. 1 and 2., Richard Wolfson, Pearson Education, Singapore, 2011.
- 2. Engineering Mechanics (2nd ed.), Harbola M. K., Cengage publications, New Delhi, 2009.
- 3. Concepts of Physics, H. C. Vermavol 1 and 2, BharatiBhawan Publishers & Distributors; First edition (2017).
- 4. Engineering Electromagnetics, W. H. Hayt and John A. Buck, 6th Edition, Tata McGraw Hill, New Delhi, 2014.
- 5. Theory and Problems of Electromagnetic Schaum's Outline Series, 5th Edition, Joseph A. Edminister, Tata McGraw Hill Inc., New Delhi, 2010.
- 6. Engineering Physics, Rajendran V., Tata McGraw-Hill Education Pvt. Ltd., 2010
- 7. Nano the Essentials, Pradeep T., McGraw-Hill Education, Pvt. Ltd., 2007.

Lab component:

LIST OF EXPERIMENTS

- 1. Non-uniform bending Determination of Young's modulus
- 2. Compound Pendulum Determination of acceleration due to gravity
- 3. Spectrometer Determination of wavelength of mercury source using grating
- 4. Air wedge Determination of thickness of thin sheet
- 5. Semiconductor Laser:
 - a. Determination of wavelength of laser
 - b. Determination acceptance angle and numerical aperture of an optialfibre.
 - c. Determination of particle size
- 6. Melde's string Determination of frequency of a turing fork
- 7. Determination of band gap of a semiconductor
- 8. Ultrasonic interferometer Determination of velocity of sound and compressibility of a liquid
- 9. Luxmeter Determination of efficiency of solar cell
- 10. Lee's disc Determination of thermal conductivity of a bad conductor

Experiments for Demonstration:

- 1. Hall effect
- 2. Hardness Test
- 3. Four probe experiment
- 4. Hysteresis curve

REFERENCES

- 1. Laboratory Manual of Engineering Physics, Dr. Y. Aparna& Dr. K. Venkateswara Rao, V.G.S Publishers.
- 2. Practical Physics, G.L. Squires, Cambridge University Press, Cambridge, 1985.
- 3. Great Experiments in Physics, M.H. Shamos, Holt, Rinehart and Winston Inc., 1959.
- 4. Experiments in Modern Physics, A.C. Melissinos, Academic Press, N.Y., 1966.

U18MAI2201 ADVANCED CALCULUS AND LAPLACE TRANSFORMS (Common to All branches)

L	Т	Р	J	С
3	0	2	0	4

COURSE OUTCOMES

After successful completion of this course, the students should be able to

- **CO1:** Evaluate double and triple integrals in Cartesian coordinates and apply them to calculate area and volume.
- **CO2:** Apply various integral theorems for solving engineering problems involving cubes and rectangular parallelepipeds.
- **CO3:** Construct analytic functions of complex variables and transform functions from z-plane to w-plane and vice-versa, using conformal mappings.
- **CO4:** Apply the techniques of complex integration to evaluate real and complex integrals over suitable closed paths or contours.
- **CO5:** Solve linear differential equations using Laplace transform technique.
- **CO6:** Determine multiple integrals, vector differentials, vector integrals and Laplace transforms using MATLAB.

	CO/PO MAPPING											
	(S/M/W indicates strength of correlation) S-Strong, M-Medium, W-Weak PROGRAMME OUTCOMES (POs)											
COs	PO1											
CO1	S	S			Μ				Μ	М		М
CO2	S	S			Μ				M	М		М
CO3	S	S			Μ				Μ	М		М
CO4	S	S			Μ				M	М		М
CO5	S	S			М				М	М		М

Pre-requisites: U18MAI1201 – LINEAR ALGEBRA AND CALCULUS

COURSE ASSESSMENT METHODS

DIRECT

- 1. Continuous Assessment Test I, II (Theory component)
- 2. Open book test; Cooperative learning report, Assignment; Journal paper review, Group Presentation, Project report, Poster preparation, Prototype or Product Demonstration etc (as applicable) (Theory component)
- 3. Pre/Post experiment Test/Viva; Experimental Report for each experiment (lab component)
- 4. Model examination (lab component)
- 5. End Semester Examination (Theory and lab component)

INDIRECT

1. Course-end survey

THEORY COMPONENT

MULTIPLE INTEGRALS

9 Hours

Double integration – Cartesian coordinates – Change of order of integration - Triple integration in Cartesian coordinates – Applications: Area as double integral and Volume as triple integral.

VECTOR CALCULUS

Gradient, divergence and curl – Directional derivative – Irrotational and Solenoidal vector fields - Green's theorem in a plane, Gauss divergence theorem and Stoke's theorem (excluding proofs) – Verification of theorem and simple applications.

ANALYTIC FUNCTIONS

Functions of a complex variable – Analytic functions – Necessary conditions, Cauchy-Riemann equations in Cartesian coordinates and sufficient conditions (excluding proofs)– Properties of analytic function – Construction of analytic function by Milne Thomson method – Conformal mapping : w = z + c, cz, 1/z – Bilinear Transformation

COMPLEX INTEGRATION

Cauchy's integral theorem –Cauchy'sintegral formula –Taylor's and Laurent's series – Singularities –Residues –Residue theorem –Application of residue theorem for evaluation of real integrals – Contour Integration (excluding poles on the real axis).

LAPLACE TRANSFORMS

Definition - Properties: Superposition, Shift in t or Time Delay, Shift in s, Time Derivatives, Time Integral-Initial Value Theorem - Final Value Theorem - Transform of periodic functions - Inverse transforms - Convolution theorem – Applications:Solution of linear ordinary differential equations of second order with constant coefficients.

Theory: 45 Tutorial: 0 Practical: 30 Project: 0 Total: 45 Hours

REFERENCES

- 1. Grewal B.S., "Higher Engineering Mathematics", Khanna Publishers, New Delhi, 41st Edition, 2011.
- 2. Ramana B.V., "Higher Engineering Mathematics", Tata McGraw Hill Co. Ltd., New Delhi, 11th Reprint, 2010.
- 3. Veerarajan T., Engineering Mathematics (for First Year), Tata McGraw Hill Pub. Co. Ltd., New Delhi, Revised Edition, 2007.
- 4. Kandasamy P., Thilagavathy K., and Gunavathy K., "Engineering Mathematics", S. Chand & Co., New Delhi, (Reprint) 2008.
- 5. Kreyzig E., "Advanced Engineering Mathematics", Tenth Edition, John Wiley and sons, 2011.
- 6. Venkataraman M.K., "Engineering Mathematics", The National Pub. Co., Chennai, 2003.
- 7. Weir, MD, Hass J, Giordano FR: Thomas' Calculus Pearson education 12th ED, 2015.

LAB COMPONENT List of MATLAB Programmes:

- 1. Evaluating double integral with constant and variable limits.
- 2. Area as double integral
- 3. Evaluating triple integral with constant and variable limits
- 4. Volume as triple integral
- 5. Evaluating gradient, divergence and curl
- 6. Evaluating line integrals and work done
- 7. Verifying Green's theorem in the plane
- 8. Evaluating Laplace transforms and inverse Laplace transforms of functions including impulse.

9 Hours

9 Hours

9 Hours

9 Hours

- 9. Heaviside functions and applying convolution.10. Applying the technique of Laplace transform to solve differential equations.

Theory: 0	Tutorial: 0	Practical: 30	Project: 0	Total: 30 Hours

U18MAT3102 DI

DISCRETE MATHEMATICS

(Common to CSE, IT, ISE)

L	Т	Р	J	С
3	1	0	0	4

Course Outcomes:

After successful completion of this course, the students should be able to

CO1: Have a better understanding of sets and application of set theory.

CO2:Apply the knowledge of relations, equivalence relation and their properties.

CO3:Understand different kinds of functions.

CO4:Apply the knowledge of Combinatorics

CO5:Understand logical arguments and constructs simple mathematical proofs.

CO6:Know various graphs and learn different algorithms.

Pre-requisite courses: Nil

(S/M/	W indic	cates str	ength o	of corre		PO Ma S-S	•••	M-Medi	ium, W	-Weak		
Cos					Progr	amme (Dutcom	es(POs)			
	PO1	PO2	PO3	PO4	PO5	PO6	PO7	PO8	PO9	PO10	PO11	PO12
CO1	S	Μ										
CO2	S	Μ										
CO3	S	М										
CO4	S	S	М									
CO5	S	S	М									
CO6	S	S	М									

COURSE ASSESSMENT METHODS:

Direct

- 1. Continuous Assessment Test I, II
- 2. Open book test; Cooperative learning report, Assignment; Journal paper review, Group Presentation, Project report, Poster preparation, Prototype or Product Demonstration etc. (as applicable)
- 3. End Semester Examination

Indirect

1. Course-end survey

TOPICS COVERED:

SET THEORY

9+3 Hours

Algebra of sets – The power set – Ordered pairs and Cartesian product – principle of inclusion and exclusion.

Relations on sets –Types of relations and their properties - Equivalence relations –Relational matrix and the graph of relation – Operations on relations. **FUNCTIONS**

9+3 Hours

Functions – Classification of functions – Type of functions – Injective, surjective and bijective functions - Composition of functions - Inverse functions - Permutation functions.

COMBINATORICS

Mathematical induction- The basics of counting-Permutations and combinations-Recurrence relations-Solving linear recurrence relations

LOGIC

Propositions- Logical operators- Normal forms -Rules of inference-Consistency and inconsistency-Propositional logic- Proofs-Predicates- Quantifiers- Universe of discourse -Logical equivalences and implications for quantified statements-Rules of specification and generalization - Validity of arguments.

GRAPH THEORY

9+3 Hours Graphs- Types of graphs- Matrix representation of graphs- Graph isomorphism- Walk - Path-Cycles- Eulerian graphs -Hamiltonian graphs- Planar graphs- Euler formula- Shortest path algorithms.

Theory: 45	Tutorial: 0	Practical: 0	Project: 0	Total: 45 Hours

REFERENCES

- 1. Liu C.L, "Elements of Discrete Mathematics, Second Edition, McGraw Hill 1985.
- 2. Mott J.L, Kandel A. and Baker T.P.,"Discrete Mathematics for Computer Scientists and Mathematicians, Second Edition, Prentice Hall India, 1986.
- 3. J.P.Trembly, R. Manohar, Discrete Mathematical Structures with applications to Computer Science, TMHInternational Edition (Latest Edition).
- 4. NarsinghDeo, Graph Theory with Applications to Engineering and Computer Science, Prentice – Hall, Engle Cliffs, N. J.
- 5. Harary F, Graph Theory, Narosa, 1969.
- 6. Thomas H.C., A Leiserson C.E., Rivest R.L, Stein C.A., "Introduction to a Algorithms(2nd Edition),MIT press and McGraw-Hill.2001.

9+3 Hours

9+3 Hours

U18MAI4201

PROBABILITY AND STATISTICS (Common to CSE, IT, ISE)

L	Т	Р	J	С
3	0	2	0	4

Course Outcomes

After successful completion of this course, the students should be able to

CO1: Compute the statistical measures of correlation and regression.

CO2: Understand the concept of probability and its role in engineering.

CO3 : Construct probabilistic models for observed phenomena through distributions, which play an

important role in many engineering applications.

CO4 : Carry out hypothesis testing and interpret the results

CO5: Understand the principles of design of experiments and perform analysis of variance.

CO6: Sketch control charts and outlines the process control.

Pre-requisites: Nil

	CO/PO Mapping											
(S/M/	(S/M/W indicates strength of correlation) S-Strong, M-Medium, W-Weak											
COs		Programme Outcomes(POs)										
	PO1	PO2	PO3	PO4	PO5	PO6	PO7	PO8	PO9	PO10	PO11	PO12
CO1	S	S							М	М		М
CO2	S	S							М	М		М
CO3	S	S							М	М		М
CO4	S	S							Μ	М		М
CO5	S	S							М	М		М
CO6	S	S							М	М		М

Course Assessment methods

DIRECT

- 1. Continuous Assessment Test I, II (Theory component)
- 2. Open Book Test; Cooperative Learning Report, Assignment; Journal Paper Review, Group Presentation, Project Report, Poster Preparation, Prototype or Product
- 3. Demonstration etc (as applicable) (Theory component)
- 4. Pre/Post Experiment Test/Viva; Experimental Report for each Experiment (lab Component)
- 5. Model Examination (lab component)
- 6. End Semester Examination (Theory and lab components)

INDIRECT

1. Course-end survey

THEORY COMPONENT

PROBABILITY AND RANDOM VARIABLES

Axioms of probability - Conditional probability - Total probability - Bayes' theorem - Random variable - Distribution function - properties - Probability mass function - Probability density function - moments- moment generating functions.

NORMAL DISTRIBUTION

Normal distribution - Moments, Moment Generating functions and properties.

TESTING OF HYPOTHESIS

Small samples tests based on t and F distributions (single mean, difference of means, paired ttest and variance ratio test) - Chi-square test for independence of attributes and goodness of fit

DESIGN OF EXPERIMENTS

Analysis of Variance (ANOVA) - Completely Randomized Design (CRD) - Randomized Block Design (RBD) – Latin Square Design (LSD).

STATISTICAL OUALITY CONTROL

Concept of process control - Control charts for variables - Mean and Range charts - Control charts for attributes -p, np, c - charts.

Theory: 45 **Tutorial: 0 Practical: 0 Project: 0 Total: 45 Hours**

REFERENCES

- 1. Veerarajan T., Probability, Statistics and Random Processes, Tata McGraw Hill, 3rd edition 2008.
- 2. Gupta S. P. "Statistical Methods", Sultan Chand & Sons Publishers, 2014.
- 3. Johnson R. A., Miller & Freund's "Probability and Statistics for Engineers", Sixth Edition, Pearson Education, Delhi, 2000.
- 4. Gupta.S.C and Kapoor.V.K, Fundamentals of Mathematical Statistics, 11th extensively revised edition, Sultan Chand & Sons, 2007.
- 5. Walpole R. E., Myers S.L. & Keying Ye, "Probability and Statistics for Engineers and Scientists", Pearson Education Inc, 9th edition, 2012.
- 6. Gupta S.C, and KapurV.K "Fundamentals of Applied Statistics", Sultan Chand, New Delhi, 4th Edition, 2014.
- 7. Charles Henry Brase and Corrinne PellilloBrase "Understandable Statistics", D.C. Heath and Company, Toronto, 9th edition, 2007.

CORRELATION AND REGRESSION

Correlation - Karl Pearson's Correlation coefficient - Spearman's Rank Correlation -Regression lines.

12 Hours

6 Hours

5 Hours

9 Hours

5 Hours

8 Hours

LAB COMPONENT : Using R Studio

- 1. Introduction to R programming
- 2. Application of descriptive statistics Mean, Median, Mode and standard deviation
- 3. Applications of Correlation and Regression
- 4. Application of Normal distribution
- 5. Application of Student -t test
- 6. Application of F test
- 7. Application of Chi-square test
- 8. ANOVA one way classification
- 9. ANOVA two way classification
- 10. Control charts for variables (mean and range chart)

Theory: 0	Tutorial: 0	Practical: 30	Project: 0	Total : 30 Hours
I neor y e o	I atorian o	I I actically 00	110jeeu 0	10tul i 00 lloui j

U18MAT5101 PARTIAL DIFFERENTIAL EQUATIONS AND TRANSFORMS

L	Т	Р	J	С
3	1	0	0	4

Course Outcomes (COs):

After successful completion of this course, the students should be able to:

- **CO1:** Form partial differential equations and solve certain types of partial differential equations.
- CO2: Know how to find the Fourier Series and half range Fourier Series of a function
- **CO3:** To know how to solve one dimensional wave equation, one dimensional heat equation in steady state using Fourier series.
- **CO4**: Apply Fourier series to solve the steady state equation of two dimensional heat equation in Cartesian coordinates.
- **CO5**: Apply the Fourier transform, Fourier sine and cosine transform to certain functions and use Parseval's identity to evaluate integrals..
- **CO6:**Evaluate Z transform for certain functions. Estimate Inverse Z transform of certain functions and to solve difference equations using them.

Pre-requisite: NIL

CO/PO Mapping												
(S/M/W indicates strength of correlation) S-Strong, M-Medium, W-Weak												
COs	Programme Outcomes(POs)											
1	PO1	PO2	PO3	PO4	PO5	PO6	PO7	PO8	PO9	PO10	PO11	PO12
CO1	S	M			M				M	M		S
CO2	S	M		M								
CO3	S	S	S		S				M	M		S
CO4	S	M	Μ									М
CO5	S	M	М		S							
CO6	S	S			S				М	М		S

COURSE ASSESSMENT METHODS:

Direct

- 1. Continuous Assessment Test I, II
- 2. Open book test; Cooperative learning report, Assignment; Journal paper review, Group Presentation, Project report, Poster preparation, Prototype or Product Demonstration etc. (as applicable)
- 3. End Semester Examination

Indirect

1. Course-end survey

PARTIAL DIFFERENTIAL EQUATIONS

Formation of partial differential equations by elimination of arbitrary constants and arbitrary functions - Solution of PDE by variable separable method – Solution of standard types of first order partial differential equations (excluding reducible to standard types) – Lagrange's linear equation – Linear Homogeneous partial differential equations of second and higher order with constant coefficients.

FOURIER SERIES

Dirichlet's conditions – General Fourier series – Odd and even functions – Half range sine series – Half range cosine series – Parseval's identity – Harmonic Analysis.

9+3 Hours

9+3 Hours

BOUNDARY VALUE PROBLEMS – ONE DIMENSIONAL EQUATIONS

5+2 Hours

Classification of second order quasi linear partial differential equations – Formulation of wave and heat equations using physical laws - Solutions of one dimensional wave equation – One dimensional heat equation (excluding insulated ends)

BOUNDARY VALUE PROBLEMS – TWO DIMENSIONAL EQUATIONS

4+1 Hours

9+3 Hours

9+3 Hours

Steady state solution of two-dimensional heat equation (Insulated edges excluded) – Fourier series solutions in Cartesian coordinates.

FOURIER TRANSFORM

Fourier Integral Theorem – Representation of Functions – Infinite Fourier transforms – Sine and Cosine Transforms – Properties – Transforms of simple functions – convolution theorem – Parseval's identity.

Z-TRANSFORM

Z-transform - Elementary properties – Convolution theorem- Inverse Z – transform (by using partial fractions, residue methods and convolution theorem) – Solution of difference equations using Z - transform.

Theory: 45 Tutorial: 15 Practical: 0 Project: 0 Total: 60 Hours

References:

- 1. Grewal B.S., "Higher Engineering Mathematics", Khanna Publishers, New Delhi, 44th Edition. 2014.
- 2. Veerarajan. T., "Transforms and Partial Differential Equations", Tata McGraw Hill Education Pvt. Ltd., New Delhi, Second reprint, 2012.
- 3. Kandasamy P., Thilagavathy K. and Gunavathy K., "Engineering Mathematics Volume III", S.Chand& Company ltd., New Delhi, 2006.
- 4. Ian Sneddon., "Elements of partial differential equations", McGraw Hill, New Delhi, 2003.
- 5. Arunachalam T., "Engineering Mathematics III", Sri Vignesh Publications, Coimbatore 2009.

HUMANITIES AND SOCIAL SCIENCES (HS)

LANGUAGE ELECTIVES

U18FRI2201 - FRENCH LEVEL -I (Common to all)

L	Т	Р	J	С
2	0	2	0	3

Course Objectives:

- 1. To train the students to learn basic French
- 2. To teach them to learn basic grammar and vocabulary.
- 3. To train them to converse in French in day-to-day scenarios

Course Outcomes:

After the course the students will be able to:

CO1: to help students acquire familiarity in the French alphabet & basic vocabulary

CO2: listen and identify individual sounds of French

CO3: use basic sounds and words while speaking

- read and understand simple advertisements, brochures and invitations
- understand and use basic grammar and appropriate vocabulary in completing language tasks

	CO/PO Mapping (S/M/W indicates strength of correlation) S-Strong, M-Medium, W-Weak													
COs	COs Programme Outcomes (POs)										PSO			
	PO 1	PO 2	РО 3	PO 4	РО 5	PO 6	PO 7	РО 8	PO 9	PO 10	PO 11	PO 12	PSO1	PSO2
CO1									S	S		S		
CO2									S	S		S		
CO3									S	S		S		

CO/PO Mapping:

Assessment Methods:

Direct

- 1. Continuous Assessment of Skills
- 2. Assignment
- 3. Written Test

4. End Semester Examination

Indirect

1. Course-end survey

UNIT 1

12 Hours Introduction to France and its regions - French alphabets and numbers, countries and nationality

Grammaire – Verbs – s'appeler, être, avoir, definite and indefinite articles Communication – Greetings, Self Introduction.

Unit II Basic vocabulary, colours, months and days

Grammaire - Verbes - Conjugation : Present tense (ER, IR, RE ending verbs) - Adjective possesive Communication - Talk about family and friends, date, time etc.

Unit III

Hobbies, interests and daily routine

Grammaire – Irregular verbs – Releflexive verbs - Future proche Communication – Talking about hobbies and interests.

UNIT IV

Vocabulary of places and transport

Grammaire - Pertinent verbs, adjective demonstrative, past tense, propositions Communication – Narrating an incident or story

UNIT V

Vocabulary of food, services, money

Grammaire – Negation, Verbs – acheter, manger, payer, articles partitifs Communication – Accept and refuse an invitation, situation in a restaurant

Tutorial: Practical: 30 Project: 0 **Total: 60 Hours** Theory: 30

References:

1. Grammaire Progressive du Français, CLÉ International, 2010.

- 2. Saison 1, Marie-Noëlle Cocton et al, Didier, 2014.
- 3. Préparation à l'examen du DELF A1 Hachette

12 Hours

12 Hours

12 Hours

U18GEI2201 - GERMAN LEVEL I (Common to all)

L	Т	Р	J	C
2	0	2	0	3

Course Objectives:

- To train the students to learn basic German.
- To teach them to learn basic grammar and vocabulary.
- To train them to converse in German in day-to-day scenarios.

Course Outcomes:

After the course, the students will be able to:

CO1: to help students acquire familiarity in the German alphabet & basic vocabulary.

CO2: listen and identify individual sounds of German.

CO3: use basic sounds and words while speaking.

- read and understand simple advertisements, brochures and invitations.
- understand and use basic grammar and appropriate vocabulary in completing language tasks.

CO/PO Mapping:

	CO/PO Mapping (S/M/W indicates strength of correlation) S-Strong, M-Medium, W-Weak													
COs		Programme Outcomes (POs)										PS	PSO	
	РО	PO	PO	PO	PO	PO	PO	PO	PO	PO	PO	PO	PSO1	PSO2
	1	2	3	4	5	6	7	8	9	10	11	12		
CO1									S	S		S		
CO2									S	S		S		
CO3									S	S		S		

Assessment Methods:

Direct

- 1. Continuous Assessment of Skills
- 2. Assignment
- 3. Written Test
- 4. End Semester Examination

Indirect

1. Course-end survey

Introduction to Germany and its regions –German basic phrases, alphabets, numbers, countries and nationality

Grammaire – Verbs – sein, haben, definite and indefinite articles Communication – Greetings, Self-Introduction.

Unit II

Basic vocabulary, colours, months and days

Grammaire - Verbes - Conjugation : Present tense (regular verbs) – Adjective possesive Communication – Talk about family and friends, date, time etc.,

Unit III

Hobbies, interests and daily routine

Grammaire - Irregular verbs Communication - Talking about hobbies and interests.

UNIT IV

Vocabulary of places and transport

Grammaire – Cases, adjective demonstrative, past tense, propositions Communication – Narrating an incident or story.

UNIT V

Vocabulary of food, services, money

Grammaire – Negation, Verbs – kaufen, essen, bezahlen Communication – Accept and refuse an invitation, situation in a restaurant.

Theory: 30	Tutorial:	Practical: 30	Project: 0	Total: 60 Hours
v			U	

References:

1. Studio d - Deutsch alsFremdsprache - Grundstufe - A1.

2. Fit Fur Goethe-Zertifikat A1 (Start Deutsch 1)

3. Mit ErfogZum Goethe-Zertifikat A1

Software:

All internet tools.

12 Hours

12 Hours

12 Hours

U18HII2201-HINDI LEVEL-I

Course Objectives

L	Т	Р	J	С
2	0	2	0	3

- 1. To help the students learn Hindi Scripts Vowels and Consonants.
- 2. To help the students learn basic Hindi grammar.
- 3. To make the students understand the way the Language is to be spoken.
- 4. To ensure that the students are empowered with the linguistic knowledge.
- 5. To make the students acquire basic conversational skill.

Course Outcomes

- 1. Recognize and write Hindi alphabets.
- 2. Students will get to know the usage of words.
- 3. Students confident enough to speak Hindi. Students sound grammatically correct and confident.

CO/PO Mapping:

	CO/PO Mapping (S/M/W indicates strength of correlation) S-Strong, M-Medium, W-Weak													
COs		Programme Outcomes (POs)										PS	PSO	
	РО	PO	PO	PO	PO	PO	PO	PO	PO	PO	PO	PO	PSO1	PSO2
	1	2	3	4	5	6	7	8	9	10	11	12		
CO1									S	S		S		
CO2									S	S		S		
CO3									S	S		S		

Assessment Methods:

Direct

- 1. Continuous Assessment of Skills
- 2. Assignment
- 3. Written Test
- 4. End Semester Examination

Indirect

1. Course-end survey

UNIT – 1

Introduction to Hindi language - Recognize and write Alphabets – Identify basic sentence structure – Greet each other – Ask questions - Days of the week – Numbers – Expressing time.

Listening : Listening to Greetings, Numbers and Time.

Speaking : Self Introduction

UNIT – 2

Identify what is there and what is not there – Use postpositions(mein, par, ke paas etc.) – Use of singular/plural – Masculine/Feminine – Name and identify relatives – Express possession with kinship terms (ka/ke/kii) – parts of body

Listening : Listening for specific information, Family members, Parts of body

Speaking : Introducing one's family,

UNIT – 3

Vowels, consonants and conjoint letters and related vocabulary – Fruits, Vegetables, Food and Groceries – Use possessive pronouns – use interrogative pronouns (kaun,kiskaa,kiskii,kiske,kahaan se) – Present habitual actions – past habitual actions – today, tomorrow ,yesterday , day before yesterday, day after tomorrow (aaj/kal/parson)

Listening : Simple conversation between Shop keeper and customer

Speaking : Names of fruits and vegetables, Express one's daily routine

UNIT – 4

Create and follow a simple recipe – Use indirect verbs with nouns (isko, usko,..etc.) – express needs Ask about and express wishes and preferences – Use infinitive – use comparative and superlative degree of adjectives – Use more interrogative words – Explain about future plans – simple future actions

Listening : Listening to a simple recipe

Speaking : Express your needs and wishes , future plans

UNIT – 5

Learn about some festivals like Diwali, Pongal, Holli etc. - Learn some short stories

Listening : Short stories

Speaking : Making small stories , Describe your favorite festival.

Theory: 30Tutorial:Practical: 30Project: 0Total: 60 Hours

References:

1. Hindi Prachar Vahini-1, Prathmic Exam. (For Basics And Grammar)

2.Hindi Prachar Vahini-2 Madhyama Book(For Spoken Hindi) D.B.Hindi Prachar Sabha, T.Nagar, Chennai.

3. Sabari Hindi Speaking Course, For Spoken. Sabari Book House, Salem

U18JAI2201 – Japanese Level I

L	Т	Р	J	С
2	0	2	0	3

Course Objectives:

- 1. To enable students, achieve a basic exposure on Japan, Japanese language and culture.
- 2. To make students familiar with the Japanese cultural facets and social etiquettes.
- 3. To make the students acquire basic conversational skills.
- 4. To help students learn the Japanese scripts viz. hiragana and a few basic kanji.
- 5. To help students learn the basic Japanese grammar.

Course Outcomes:

After the course, the students will be able to:

- CO1: Recognize and write Japanese alphabet.
- **CO2:** Speak using basic sounds of the Japanese language.
- **CO3:** Apply appropriate vocabulary and grammar needed for simple conversation in Japanese language. Comprehend the simple day to day conversation and give correct meaning.

CO/PO Mapping:

	CO/PO Mapping (S/M/W indicates strength of correlation) S-Strong, M-Medium, W-Weak													
COs		Programme Outcomes (POs)										PS	PSO	
	РО	PO	PO	PO	РО	PO	PSO1	PSO2						
	1	2	3	4	5	6	7	8	9	10	11	12		
CO1									S	S		S		
CO2									S	S		S		
CO3									S	S		S		

Assessment Methods:

Dir	rect
1.	Continuous Assessment of Skills
2.	Assignment
3.	Written Test
4.	End Semester Examination
Ind	lirect
1. 0	Course-end survey

UNIT -I

12 Hours

Japan : Land and culture - Introduction to Japanese language – Greetings – Seasons - Days of the week - Months of the year – Dates of the month - Self introduction – Numbers (Upto 99,999) – Expressing time – Conversation audio and video.

Listening: Listening to Greetings - Listening for Specific Information: Numbers, Time.

Speaking: Self-Introduction

UNIT – 2

Family relationships - Colours - Parts of body - Profession - Directions - Time expressions (today, tomorrow, yesterday, day before, day after) - Japanese housing and living style - Food and transport (vocabulary) - Stationery, fruits and vegetables.

Listening: Listening for Specific Information: Directions, Family Members, Parts of body **Speaking:** Introducing one's family.

UNIT - 3

12 Hours

12 Hours

Hiragana Chart 1 - vowels and consonants and related vocabulary – Hiragana Charts 2&3, double consonants, vowel elongation and related vocabulary – Introduction to Kanji – Basic Vocabulary – Basic Conversational Phrases.

Listening: Listening to Japanese Alphabet Pronunciation, Simple Conversation. **Speaking:** Pair Activity (Day to day situational conversation)

UNIT - 4

Katakana script and related vocabulary – Basic kanjis: naka, ue, shita, kawa , yama , numbers (1-10, 100, 1000, 10,000 and yen) , person, man, woman, child, tree , book , hidari, migi, kuchi , 4 directions - Usage of particles wa, no, mo and ka and exercises - Usage of kore, sore, are, kono, sono, ano, arimasu and imasu - Particles – ni (location) and ga , donata and dare - Particles ni (time), kara, made , ne , koko, soko, asoko and doko - Directions : kochira, sochira, achira and dochira , associated vocabulary (mae, ushiro, ue, shita, tonari, soba, etc.) Listening: Listening to conversation with related particles

Speaking: Individual Activity (Constructing simple sentences using particles)

UNIT - 5

Introduction to Verbs - Verbs –Past tense, negative - i-ending and na-ending adjectives introduction - ~masen ka, mashou - Usage of particles de, e , o, to, ga(but) and exercises - Adjectives (present/past – affirmative and negative) – Counters - ~te form

Listening: Listening to different counters, simple conversations with verbs and adjectives. **Speaking:** Pair Activity (Explaining one's daily routine by using appropriate particles and verbs)

Theory: 30 Tutorial: Practical: 30

Project: 0

Total: 60 Hours

Reference:

- 1. Japanese for dummies.Wiley publishing co.Inc.,USA.
- 2. Japanese for Everyone: Elementary Main Textbook1-1, Goyal Publishers and Distributors Pvt. Ltd., Delhi, 2007.

12 Hours

- 3. *Japanese for Everyone: Elementary Main Textbook 1-2*, Goyal Publishers and Distributors Pvt. Ltd., Delhi, 2007.
- 4. www.japaneselifestyle.com
- 5. www.learn-japanese.info/
- 6. www.kanjisite.com/
- 7. www.learn-hiragana-katakana.com/typing-hiragana-characters/

U18ENI0202 Professional Communication

LT	P	J	С
2 0	2	0	3

Course Outcomes:

On successful completion of the course, the student will be able to

CO1: Listen to audio contents related to professional communication and prepare a short note.

CO2: Discuss with peers on a given topic with original thoughts.

CO3 : Read technical papers, patents and professional documents and extract main themes

CO4 : Write technical papers, reports, blogs and professionally communicate with relevant stakeholder.

CO/PO Mapping:

	CO/PO Mapping (S/M/W indicates strength of correlation) S-Strong, M-Medium, W-Weak														
COs		Programme Outcomes (POs)											PS	PSO	
	РО	PO	PO	PO	PO	PO	PO	PO	PO	PO	PO	PO	PSO1	PSO2	
	1	2	3	4	5	6	7	8	9	10	11	12			
CO1									S	S		S			
CO2									S	S		S			
CO3				М					S	S		S			
CO4				М					S	S		S			

Assessment Methods

Direct
1. Continuous Assessment of Skills
2. Assignment
3. Written Test
4. End Semester Examination
Indirect
1. Course-end survey

UNIT -1

Grammar and Vocabulary: Sentence Construction using Purpose and Function - Cause and Effect expressions, Common mistakes in conversations and Text Writings.

Reading: 21st Century skills. Modes of Communication: L-S-R-W. Types of Communication: Personal and Professional Communication. World's popular Languages - Glimpses of Essential English, Etiquettes in Professional Communication.

Writing: Writing E-Mail for Professional interactions - Formatting style and guidelines crafting compelling subject lines and body text

Practical Component:

Listening: Listening to TED/TECH Talks / Speeches of Leaders

Speaking: Just -a–minute

Continuous Assessment 1:

Speaking: Introducing Self – Introducing a Chief Guest of Your Choice (10 Marks)

UNIT -2

Grammar and Vocabulary: Tenses and Voices.

Reading: Note Making (Linear) and Summary Writing.

Listening: Listening for Specific Information (Dates, events, place, time etc.)

Practical Component:

Speaking:(Presentation) Presenting the Recent Happening (at National / International Level) using PPT

Writing: Drafting letters to an International Institutions for Research collaborations – Drafting letters to foreign companies for commercial partnerships - Drafting a proposal for an event- Product Review.

Continuous Assessment 2:

Writing: Writing Emails to an International Client on a New Project proposal (10 Marks)

UNIT-3

Grammar and Vocabulary: Concord

Reading: Reading - Subskills, Reading and Responding to texts, Cloze Test

Encoding and Decoding Professional Communication: Editorials

Writing: Writing Captions, Slogans, and Tagline - Describing gadgets and products -

Writing Technical Instructions and Recommendations.

Listening: Listening to Product Descriptions /Reviews

Practical Component:

Reading: Government Policy, Tender Documents.

Speaking: Describing an Event/Place, Sharing Personal Experiences

Continuous Assessment 3:

Writing: Review Writing (1 page) out of three technical papers of your choice (10 Marks)

UNIT-4

12 Hours

Grammar and Vocabulary: Effective use of Punctuation and Proof-reading Techniques, Spotting Errors and Error Correction – Competitive Exams, Discourse Markers

12 Hours

12 Hours

Reading: Reading and comprehending - Reading a Patent document, analyze the features and extract the technical contents.

Writing: Paragraph writing (Expository, Narrative, Comparing & Contrasting and Persuasive)

Listening: Listening to Short Stories and Presenting Reflections

Practical Component: Group Discussion

Continuous Assessment 4:

Speaking: Group Discussion using a group not more than 6 in a Group (10 Marks)

UNIT-5

12 Hours

Grammar and Vocabulary: Appropriate vocabulary for interpretation of graphics. **Reading:** Reading and Interpreting Graphical Representations (Line Graphs / Stacked Bar / Infographics)

Writing: Process Writing (Technical and Non-technical)- Report Writing – (Types and Format, Writing Project Reports) - Itinerary and Travelogue - Writing blogs on professional / core topics

Listening: Listening to Technical Context (Technical Videos) and Popular Interviews

Practical Component:

Mock interview (HR)

Continuous Assessment 5:

Speaking: Mock Interview for a Technical Position (10 Marks)

	Theory: 30	Tutorial:	Practical: 30	Project: 0	Total: 60 Hours
--	------------	------------------	---------------	------------	------------------------

Reference Books

- 1. Goldsberg D., *Life Skills and Leadership for Engineers*, University of Skinois, Tata McGraw Hill, 2005.
- 2. Gallo C., Talk like TED. St. Martin's Press, 2015.
- 3. Lewis N., Word Power Made Easy, Simon and Schuster, 1979.
- 4. Raman M., and Sharma S., *Technical Communication English Skills for Engineers*, Oxford Higher Education, 2009.
- 5. Seely J., Oxford Guide to Effective Writing and Speaking, Oxford University Press, 1998.
- 6. British Council Learn English Teens through <u>https://learnenglishteens.britishcouncil.org/.</u>

L	Т	Р	J	С
2	1	0	0	3

COURSE OUTCOMES:

After successful completion of this course, the students shall be able to

CO1 :	Develop a holistic perspective based on self- exploration about themselves (human being), family, society and nature/existence.
CO2:	Understand (or develop clarity) of the harmony in the human being, family, society and nature/existence
CO3:	Strengthen their self-reflection.
CO4 :	Develop commitment and courage to act.

Pre-requisites:-None. Universal Human Values 1(Desirable)

CO-PO AND CO-PSO MAPPING:				
CO/PO Mapping				
(S/M/W indicates strength of correlation)	C Str			

						C	J/PO N	lappin	g					
	(S/M/	W indic	cates stre	ength of	f correl	lation)			S-St	rong, N	1-Mediu	ım,	W-Weak	
COs	COs Programme Outcomes (POs) PSOs												Os	
	PO1	PO2	PO3	PO4	PO5	PO6	PO7	PO8	PO9	PO10	PO11	PO12	PSO1	PSO2
CO1						М	М	М	S			М	-	-
CO2						S	М		S	S		S	-	-
CO3								М	M		W	S	-	-
CO4								S	М		М	М	-	-

COURSE ASSESSMENT METHODS:

Direct

- 1. Assessment by faculty mentor
- 2. Self-assessment
- 3. Socially relevant project/Group Activities/Assignments
- 4. End Semester Examination

Indirect

1.Assessment by peers(Survey form)

COURSECONTENTS:

Module 1: Course Introduction - Need, Basic Guidelines, Content and Process for Value Education

1. Purpose and motivation for the course, recapitulation from Universal HumanValues-I.

2. Self-Exploration–what is it? - Its content and process; 'Natural Acceptance' and Experiential Validation-as the process for self-exploration.

3. Continuous Happiness and Prosperity-A look at basic Human Aspirations

4. Right understanding, Relationship and Physical Facility-the basic requirements for fulfilment of aspirations of every human being with their correct priority.

5. Understanding Happiness and Prosperity correctly-A critical appraisal of the current scenario

6. Method to fulfil the above human aspirations: understanding and living in harmony at various levels.

Include practice sessions to discuss natural acceptance in human being as the innate acceptance for living with responsibility (living in relationship, harmony and co-existence) rather than as arbitrariness in choice based on liking-disliking.

Module2: Understanding Harmony in the Human Being – Harmony in Myself!

1. Understanding human being as a co-existence of the sentient 'I' and the material 'Body'.

- 2. Understanding the needs of Self ('I') and 'Body' –happiness and physical facility.
- 3. Understanding the Body as an instrument of 'I' (I being the doer, seer and enjoyer).
- 4. Understanding the characteristics and activities of 'I' and harmony in 'I'.
- 5. Understanding the harmony of I with the Body: Sanyam and Health; correct

appraisal of Physical needs, meaning of Prosperity in detail.

6. Programs to ensure Sanyam and Health.

Include practice sessions to discuss the role others have played in making material goods available to me. Identifying from one's own life.

Differentiate between prosperity and accumulation. Discuss program for ensuring health vs dealing with disease.

Module3: Understanding Harmony in the Family and Society-Harmony in Human-Human Relationship

1. Understanding values in human-human relationship; meaning of Justice (nine universal values in relationships) and program for its fulfilment to ensure mutual happiness; Trust and Respect as the foundational values of relationship

Understanding the meaning of Trust; Difference between intention and competence
 Understanding the meaning of Respect, Difference between respect and differentiation; the other salient values in relationship

4. Understanding the harmony in the society (society being an extension of family): Resolution, Prosperity, fearlessness (trust) and co-existence as comprehensive Human Goals

5. Visualizing a universal harmonious order in society - Undivided Society, Universal Order-from family to world family.

Include practice session store flection relationships in family, hostel and institute as extended family, real life examples, teacher-student relationship, goal of education etc.

Gratitude as a universal value in relationships. Discuss with scenarios. Elicit examples from students' lives.

Module4: Understanding Harmony in the Nature and Existence- Whole existence as Coexistence

1. Understanding the harmony in the Nature

2. Interconnectedness and mutual fulfilment among the four orders of nature-recyclability and self-regulation in nature.

3. Understanding Existence as Co-existence of mutually inter acting units in allpervasive space.

4. Holistic perception of harmony at all levels of existence.

5. Include practice sessions to discuss human being as cause of imbalance in nature (film "Home" can be used), pollution, depletion of resources and role of technology etc.

Module5: Implications of the above Holistic Understanding of Harmony on Professional Ethics

1. Natural acceptance of human values

2. Definitiveness of Ethical Human Conduct

3. Basis for Humanistic Education, Humanistic Constitution and Humanistic Universal Order

4. Competence in professional ethics: a. Ability to utilize the professional competence for augmenting universal human order b. Ability to identify the scope and characteristics of people friendly and eco-friendly production systems, c. Ability to identify and develop appropriate technologies and management patterns for above production systems.

5. Case studies of typical holistic technologies, management models and production systems

6. Strategy for transition from the present state to Universal Human Order:

a. At the level of individual: as socially and ecologically responsible engineers, technologists and managers

b. At the level of society: as mutually enriching institutions and organizations

7. Sum up.

Include practice Exercises and Case Studies will be taken up in Practice (tutorial) Sessions e.g. To discuss the conduct as an engineer or scientist etc

No	MODULE	HOURS
1	Module1	[7Theory+3Tutorial] 10Hrs
2	Module2	[6Theory+3 Tutorial]9Hrs
3	Module3	[7Theory+3Tutorial] 10Hrs
4	Module4	[5Theory+3 Tutorial]8Hrs
5	Module5	[5Theory+3 Tutorial]8Hrs
	Total	45

COURSE DURATION:

TEXT BOOK

1. Human Values and Professional Ethics by R R Gaur, R Sangal, G P Bagaria, Excel Books, New Delhi, 2010

REFERENCE BOOKS

- 1. JeevanVidya: Ek Parichaya, A Nagaraj, Jeevan Vidya Prakashan,
- Amarkantak, 1999.
- 2. Human Values, A.N. Tripathi, New Age Intl. Publishers, New Delhi, 2004.
- 3. The Story of Stuff (Book).
- 4. The Story of My Experiments with Truth by Mohandas Karamchand Gandhi.
- 5. Small is Beautiful E. F Schumacher.
- 6. Slow is Beautiful Cecile Andrews
- 7. Economy of Permanence J C Kumarappa
- 8. Bharat Mein Angreji Raj Pandit Sunderlal
- 9. Rediscovering India by Dharampal
- 10. Hind Swaraj or Indian Home Rule by Mohandas K. Gandhi
- 11. India Wins Freedom Maulana Abdul Kalam Azad
- 12. Vivekananda Romain Rolland (English)
- 13. Gandhi Romain Rolland (English)
- 14. https://www.youtube.com/watch?v=E1STJoXCXUU&list=PLWDeKF97v9SP_Kt6jqz A3pZ3yA7g_OAQz
- 15. https://www.youtube.com/channel/UCo8MpJB aaVwB4LWLAx6AhQ
- 16. https://www.uhv.org.in/uhv-ii

U18ITT7001

L	Т	Р	J	С
3	0	0	0	3

COURSE OBJECTIVES:

- Explain how to develop effective social media marketing strategies for various types of industries and businesses.
- Describe the major social media marketing portals that can be used to promote a company, brand, product, service or person.
- Discuss the evolution of social media marketing and identify related ethical issues to communicate its impact on businesses

COURSE OUTCOMES:

After Successful completion of this course, the students will be able to:

- **CO1:** Identify and describe the different social media services, tools, and platforms.
- CO2: Demonstrate understanding and evaluate new tools and social media platforms.
- **CO3:** Develop skills in using the predominant social media tools for business marketing.
- **CO4:** Discover innovative uses for social media in a variety of business areas and processes.
- **CO5:** Develop a strategic plan for identifying opportunities for using social media.

Pre-requisites: Nil

	CO/PO Mapping (S/M/W indicates strength of correlation) S-Strong, M-Medium, W-Weak										PSO				
	Programme Outcomes(POs)														
COs	PO	PO	PO	PO	PO	PO	PO	PO	PO	РО	РО	РО	1	2	3
	1	2	3	4	5	6	7	8	9	10	11	12			
CO1	S									М		М		Μ	
CO2	S	S			S					М		М		М	
CO3	S		S							М		М		М	
CO4	S									М		М		Μ	
CO5	S	S	S		S	S			М	М	S	М		Μ	

COURSE ASSESSMENT METHODS:

DIRECT

- 1. Continuous Assessment Test I, II
- 2. Assignment, Group Presentation
- 3. End Semester Examination

INDIRECT

1. Course-end survey

THEORY COMPONENT CONTENTS

Understanding Facebook and leveraging Facebook for Marketing

Introduction to basic FB terminologies-Creating a powerful personal profile for business-Marketing applications of Face book- Fundamentals of creating and maintaining fan pages-Creating groups for marketing-Face book marketing checklist.

8 Hours

10

8 Hours

9

Introduction to Twitter as a Marketing Tool Hours

Setting up a Twitter profile- Fundamental of Twitter: Tweet, direct messages, replies and Trending topics-Managing your Twitter experience- Fundamentals of Tweet Deck-Managing multiple Twitter accounts- Tweet management- Twitter Grader- Twitter Counter-Tweet burner- Twitter marketing checklist- Tree induction techniques.

Fundamentals of YouTube for Creating Compelling Online Presence10 hoursFundamentals of video marketing- Creating a YouTube channel- Creating your own InternetTV channel for marketing

Using LinkedIn for Marketing

LinkedIn for B2b marketing- creating a profile in LinkedIn Powerful corporate searches and connections - Recommendations and testimonials.

Understanding Content Marketing and Using Blogs to build and engage audience

Hours

Basics of inbound marketing-Webinars and tele- seminars-Podcasting basics- creating blogs and building a following White papers and info graphics- Fundamentals of content curation

Theory: 45 Tutorial: 0 Practical: 0 Project: 0 Total: 45 Hours

REFERENCES:

- 1. Liana Li Evans, "Social Media Marketing :Strategies for Engaging in Facebook, Twitter & Other Social Media", Que Press; Ed 2010
- 2. Andrew Macarthy," 500 Social Media Marketing Tips: Essential Advice, Hints and Strategy for Business: Facebook, Twitter, Pinterest, Google+, YouTube, Instagram, LinkedIn, and More!", Springer 2017
- 3. Ann Handley, "Content Rules: How to Create Killer Blogs, Podcasts, Videos, Ebooks, Webinars (and More) That Engage Customers and Ignite Your Business ",Johnwiley and sons,2012
- 4. Barker, "Social Media Marketing: A Strategic Approach", Cengage; 1 edition 2013

ENGINEERING SCIENCES (ES)

U18CSI1201 - STRUCTURED PROGRAMMING USING C

(Common to CSE, ISE& IT)

COURSE OUTCOMES

After successful completion of this course, The students should be able to

CO1: Acquire knowledge on different problem solving techniques.

- **CO2:** Use appropriate data types and control structures for solving a given problem.
- **CO3:** Execute different array and string operations.
- **CO4:** Experiment with the usage of pointers and functions.
- **CO5:** Organize data using structures and unions.
- CO6: Demonstrate data persistency using files.

Pre-requisites :Nil

					CO /]	PO MA	APPINO	r J					
	(S/M/W indicates strength of correlation) S-Strong, M-Medium, W-Weak												
CO	PROGRAMME OUTCOMES (POs)												
COs	PO1	PO2	PO3	PO4	PO5	PO6	PO7	PO8	PO9	PO10	PO11	PO12	
CO1	S	M							L				
CO2	S	M							L	L			
CO3	S	L			L	L			L	L		L	
CO4	M	L	М	L	L	L			L	L		М	
CO5	M	L	Μ	L	L	L			L	L		М	
CO6	L	L	М	L	L	L			L	L		L	

COURSE ASSESSMENT METHODS

DIRECT

- 1. Continuous Assessment Test I, II (Theory Component)
- 2. Assignment (Theory Component)
- 3. Group Presentation (Theory Component)
- 4. Pre/Post experiment Test/Viva; Experimental Report for each experiment (lab component)
- 5. Model examination (lab component)
- 6. End Semester Examination (Theory and lab component)

INDIRECT

1. Course-end survey

THEORY COMPONENT CONTENTS

STRUCTURED PROGRAMMING

Algorithms, building blocks of algorithms (instructions/statements, state, control flow, functions), notation (pseudo code, flow chart, programming language), algorithmic problem solving.

ARRAYS AND STRINGS

Hours

Introduction to C Programming – Operators and Expressions – Data Input and Output – Control Statements. Defining an array – Processing an array –Multidimensional Arrays

7 Hours

L T P J C 3 0 2 0 4

11

FUNCTIONS, STORAGE CLASSES

Defining a function - Accessing a function - Function prototypes - Passing arguments to a function - Passing arrays to functions - Function with string - Recursion - Storage classes

POINTERS

Pointer Fundamentals – Pointer Declaration – Passing Pointers to a Function – Pointers and one dimensional arrays - operations on pointers- Dynamic memory allocation

STRUCTURES, UNIONS AND FILES

Hours

Structures and Unions: Defining a Structure – Processing a Structure – User defined data types (Typedef) – Unions

Files: Opening and Closing a Data File - Reading and writing a data file - Processing a data file – Unformatted data files – Concept of binary files – Accessing a file randomly using fseek

Practical: 0 Theory: 45 Tutorial: 0 **Project: 0** Total: 45 Hours

REFERENCES

- 1. Byron S Gottfried and Jitendar Kumar Chhabra, "Programming with C", Tata McGraw Hill Publishing Company, Third Edition, New Delhi, 2011.
- 2. PradipDey and ManasGhosh, "Programming in C", Second Edition, Oxford University Press, 2011.
- 3. Kernighan, B.W and Ritchie, D.M, "The C Programming language", Second Edition, Pearson Education, 2006
- 4. Ashok N. Kamthane, "Computer programming", Pearson Education, 2007.
- 5. ReemaThareja, "Programming in C", Second Edition, Oxford University Press, 2011.

LAB COMPONENT CONTENTS

LIST OF EXPERIMENTS

- 1. Writing algorithms, flowcharts and pseudo codes for simple problems.
- 2. Programs on expressions and conversions
- 3. Programs using if, if-else, switch and nested if statements
- 4. Programs using while, do-while, for loops
- 5. Programs on one dimensional arrays, passing arrays to functions and array operations
- 6. Programs using two dimensional arrays, passing 2D arrays to functions
- 7. Programs using String functions
- 8. Programs using function calls, recursion, call by value
- 9. Programs on pointer operators, call by reference, pointers with arrays
- 10. Programs using structures and unions.
- 11. Programs on file operations and modes.
- 12. Working with text files, random files and binary files

Theory: 0	Tutorial: 0	Practical: 30	Project: 0	Total: 30
Hours				

9 Hours

9 Hours

9

U18EEI1201 BASIC ELECTRICAL AND ELECTRONICS ENGINEERING

L	Τ	P	J	С
3	0	2	0	4

(Common to CSE, IT, ISE)

COURSE OUTCOMES

After successful completion of this course, the students should be able to

- **CO1** Solving basic DC and AC circuits
- CO2 Select suitable DC machine for given application
- CO3 Select suitable AC machine for given application
- CO4 Characterize logic gates, semiconductor devices according to their applications
- CO5 Identify electronic components and use them to design simple circuits.

Pre-requisites :Nil

	CO/PO Mapping (S/M/W indicates strength of correlation) S-Strong, M-Medium, W-Weak													
	Programme Outcomes(POs)										PSOs			
COs	РО	PO	PO	PSO	PSO									
	1	2	3	4	5	6	7	8	9	10	11	12	1	2
CO1	М	M										W		
CO2	М	M										W		
CO3	М	M										W		
CO4	М	M										W		
CO5	М	Μ										W		

COURSE ASSESSMENT METHODS

DIRECT

- 1. Continuous Assessment Test I, II (Theory Component)
- 2. Assignment (Theory Component)
- 3. Group Presentation (Theory Component)
- 4. Pre/Post experiment Test/Viva; Experimental Report for each experiment (lab component)
- 5. Model examination (lab component)
- 6. End Semester Examination (Theory and lab component)

INDIRECT

1. Course-end survey

DC circuits:

Basic circuit elements and sources, Ohms law, Kirchhoff's laws, series and parallel connection of circuit elements, Node voltage analysis, Mesh current analysis.

AC circuits:

Alternating voltages and currents –SinglePhase Series RL, RC, RLC Circuits, Power in AC circuits –PowerFactor.

Electrical Machines:

Construction, Working Principle and applications of DC generators, DC Motors, single phase Transformers, three phase and single phase induction motors.

9 Hours

9 Hours

Semiconductor devices and Circuits:

9 Hours

PN junction diode – Zener Diode – Half wave and Full wave rectifier-voltage regulators – Bipolar Junction transistors, JFET, MOSFET – characteristics

Digital Systems:

9 Hours

Binary Number System – Logic Gates – Boolean algebra – Half and Full Adders -subtractor– Multiplexer – Demultiplexer-decoder-flip flops.

Theory:45Tutorial: 0Practical: 0Project: 0Total: 45 Hours

TEXT BOOKS:

Mittle N., "Basic Electrical Engineering", Tata McGraw Hill Edition, New Delhi, 1990.
 Sedha R.S., "Applied Electronics", S. Chand & Co., 2006.

REFERENCES

1. Muthusubramanian R, Salivahanan S and Muraleedharan K A, "Basic Electrical, Electronics

and Computer Engineering", Tata McGraw Hill, Second Edition, 2017.

2. Nagsarkar T K and Sukhija M S, "Basics of Electrical Engineering", Oxford press 2005.

3. Mehta V K, "Principles of Electronics", Third Edition, S.Chand& Company Ltd, 1994.

4. Mahmood Nahvi and Joseph A. Edminister, "Electric Circuits", Schaum' Outline Series, McGraw Hill, 2002.

5. Premkumar N, "Basic Electrical Engineering", Anuradha Publishers, 2003.

LABORATORY EXPERIMENTS

- 1. Measurement of electrical quantities-voltage, current, power & power factor in RL, RC and RLC circuits.
- 2. Verification of Kirchoff's Voltage and Current Laws.
- 3. Verification of Mesh and Nodal analysis.
- 4. Load test on DC shunt motor.
- 5. Load test on single phase transformer.
- 6. Load test on single phase induction motor.
- 7. Verification of truth tables of OR, AND, NOT, NAND, NOR, EX-OR, EXNOR gates.
- 8. Full wave rectifier with and without filter.
- 9. Input and output Characteristics of BJT CE configuration.

10. Characteristics of PN junction diode and Zener diode.

Theory: 0 Tutorial: 0 Practical: 30 Project: 0 Total: 30 Hours

U18INI1600

L	Т	Р	J	С
0	0	4	2	3

COURSE OBJECTIVES

- To help the students look into the functioning of simple to complex devices and systems
- To enable the students to design and build simple systems on their own
- To help experiment with innovative ideas in design and team work
- To create an engaging and challenging environment in the engineering lab

COURSE OUTCOMES

After successful completion of this course, the students should be able to:

- CO1: Identify a practical problems and find a solution
- **CO2:** Understand the project management techniques
- **CO3:** Demonstrate their technical report writing and presentation skills

Pre-requisite:

Nil

(S/M/V	V indica	ites stre	ngth of	correla	tion)		CO/PO Mapping S-Strong, M-Medium, W-Weak							
COs	Programme Outcomes(POs)													
	PO1 PO2 PO3 PO4 PO5 PO6 PO7 PO8 PO9 PO1 D											PO1 2	PSO 1	PSO 2
CO1	S	S	S	S	S	М	W		S			S		
CO2											S			
CO3										S				

Course Assessment methods:

Direct	
1.	Project reviews 50%
2.	Workbook report 10%
3.	Demonstration& Viva-voce 40%
Indirect	
1. Cou	urse Exit Survey

Content:

The course will offer the students with an opportunity to gain a basic understanding of computer controlled electronic devices and apply the concepts to design and build simple to complex devices. As a practical project based embedded course, the students will be taught the concepts using a variety of reference material available in the public domain. While the course will start with formal instruction on hardware, programming and applications, the major portion of the course will provide the students with ample opportunity to be innovative in designing and building a range of products from toys to

robots and flying machines. In the first semester, students will focus primarily on IOT with C programming using Arduino.

GUIDELINES:

- 1. Practical based learning carrying credits.
- 2. Multi-disciplinary/ Multi-focus group of 5-6 students.
- 3. Groups can select to work on a specific tasks, or projects related to real world problems.
- 4. Each group has a faculty coordinator/Instructor who will guide/evaluate the overall group as well as individual students.
- 5. The students have to display their model in the 'Engineering Clinics Expo' at the end of semester.
- 6. The progress of the course is evaluated based on reviews and final demonstration of prototype.

Theory:0 Tutorial: 0 Practical: 60 Project: 30 Total: 90 Hours

L	Т	Р	J	С
2	0	2	0	3

COURSE OUTCOMES

After successful completion of this course, the students should be able to:

- **CO1:** Classify and make use of python programming elements to solve and debug simple logical problems.(K4,S3)
- **CO2:** Experiment with the various control statements in Python.(K3,S2)
- **CO3:** Develop Python programs using functions and strings.(K3,S2)
- **CO4:** Analyze a problem and use appropriate data structures to solve it.(K4,S3)
- CO5: Develop python programs to implement various file operations and exception handling.(K3,S2)

Pre-requisites :U18CSI1201 – Structured Programming Using C

						C	O/PO I	MAPP	ING						
	(S/M/W indicates strength of correlation) S-Strong, M-Medium, W-Weak														
		PROGRAMME OUTCOMES (POs)												PSO	
Cos	PO	PO PO1 PO PO1 PS P												PS	PSO
	1	2	3	4	5	6	7	8	F09	0	11	2	01	02	3
CO1		S			М					М		M			
CO2			M							М		M			
CO3			M							М		M		M	
CO4	S	S	M		М					М		M	М	M	
CO5			М							М		Μ			

COURSE ASSESSMENT METHODS

DIRECT

- 1. Continuous Assessment Test I, II (Theory component)
- 2. Open Book Test, Assignment
- 3. Viva, Experimental Report for each Experiment (lab Component)
- 4. Model Examination (lab component)
- 5. End Semester Examination (Theory and lab components)

INDIRECT

1. Course-end survey

THEORY COMPONENT CONTENTS BASICS OF PYTHON PROGRAMMING

6 Hours

Introduction-Python Interpreter-Interactive and script mode-Values and types, operators, expressions, statements, precedence of operators, Multiple assignments, comments.

CONTROL STATEMENTS AND FUNCTIONS IN PYTHON 6 Hours

Conditional (if), alternative (if-else), chained conditional (if-elif-else)-Iteration-while, for, break, continue, pass – Functions-Introduction, inbuilt functions, user defined functions, passing parameters, return values, recursion, Lambda functions.

DATA STRUCTURES: STRINGS,LISTS and SETS

Strings-String slices, immutability, string methods and operations -Lists-creating lists, list operations, list methods, mutability, aliasing, cloning lists, list and strings, list and functions-list processing-list comprehension, searching and sorting, Sets-creating sets, set operations.

DATA STRUCTURES: TUPLES, DICTIONARIES

Tuples-Tuple assignment, Operations on Tuples, lists and tuples, Tuple as return value-Dictionaries-operations and methods, Nested Dictionaries.

FILES, MODULES, PACKAGES

Files and Exception-Text files, reading and writing files, format Operator-Modules-Python Modules-Creating own Python Modules-packages, Introduction to exception handling.

Theory: 30 Tutorial: 0 Practical: 0 Project: 0 Total: 30 Hours

REFERENCES

- 1. Ashok NamdevKamthane, Amit Ashok Kamthane, "Programming and Problem Solving with Python", Mc-Graw Hill Education, 2018.
- 2. Allen B. Downey, "Think Python: How to Think Like a Computer Scientist", Second edition, Updated for Python 3, Shroff / O'Reilly Publishers, 2016.
- 3. Robert Sedgewick, Kevin Wayne, Robert Dondero, "Introduction to Programming in Python: An Inter-disciplinary Approach", Pearson India Education Services Pvt. Ltd., 2016.
- 4. Timothy A. Budd," Exploring Python", Mc-Graw Hill Education (India) Private Ltd., 2015.
- 5. Kenneth A. Lambert, "Fundamentals of Python: First Programs", CENGAGE Learning, 2012.
- 6. Charles Dierbach, "Introduction to Computer Science using Python: A Computational Problem Solving Focus", Wiley India Edition, 2013.

E BOOKS AND ONLINE LEARNING MATERIALS

- 1. www.mhhe.com/kamthane/python
- Allen B. Downey, Think Python: How to Think Like a Computer Scientist, Second edition, Updated for Python 3, Shroff / O'Reilly Publishers, 2016 (http://greenteapress.com/wp/think-python/)

LAB COMPONENT CONTENTS LIST OF EXPERIMENTS

- 1. Implement simple python programs using interactive and script mode.
- 2. Develop python programs using id() and type() functions
- 3. Implementrange() function in python
- 4. Implement various control statements in python.
- 5. Develop python programs to perform various string operations like concatenation, slicing, Indexing.
- 6. Demonstrate string functions using python.
- 7. Implementuser defined functions using python.

6 Hours

- 8. Develop python programs to perform operations on list
- 9. Implement dictionary and set in python
- 10. Develop programs to work with Tuples.
- 11. Create programs to solve problems using various data structures in python.
- 12. Implement python program to perform file operations.
- 13. Implement python programs using modules and packages.

Theory 0	Tutovial. 0	Dwastical, 20	Duciente O	Total 20 Houng
Theory: 0	Tutorial: 0	Practical: 30	Project: 0	Total: 30 Hours

ONLINE COURSES AND VIDEO LECTURES:

http://nptel.ac.in https://www.edx.org/course/introduction-to-python-fundamentals-1 https://www.edx.org/course/computing-in-python-ii-control-structures-0 https://www.edx.org/course?search_query=Computing+in+Python+III%3A+Data+Str uctures

L	Т	Р	J	C
0	0	4	2	3

COURSE OBJECTIVES

- To help the students look into the functioning of simple to complex devices and systems
- To enable the students to design and build simple systems on their own
- To help experiment with innovative ideas in design and team work
- To create an engaging and challenging environment in the engineering lab

COURSE OUTCOMES

After successful completion of this course, the students should be able to:

- **CO1:** Identify a practical problems and find a solution
- **CO2:** Understand the project management techniques
- **CO3:** Demonstrate their technical report writing and presentation skills

Pre-requisite: Nil

(S/M/	(S/M/W indicates strength of correlation) CO/PO Mapping S-Strong, M-Medium, W-Weak													
COs	COs Programme Outcomes(POs)													
	PO1	PO1 PO2 PO3 PO4 PO5 PO6 PO7 PO8 PO9 PO10 PO11 PO12 PSO1 PSO2												
CO1	S	S	S	S	S	М	W		S			S		
CO2											S			
CO3										S				

COURSE ASSESSMENT METHODS:

Direct	
1.Project reviews 50%	
2.Workbook report 10%	
3.Demonstration& Viva-voce 40%	
Indirect	
1. Course Exit Survey	

CONTENT:

The course will offer the students with an opportunity to gain a basic understanding of computer controlled electronic devices and apply the concepts to design and build simple to complex devices. As a practical project based embedded course, the students will be taught the concepts using a variety of reference material available in the public domain. While the course will start with formal instruction on hardware, programming and applications, the major portion of the course will provide the students with ample opportunity to be innovative in designing and building a range of products from toys to robots and flying machines.

In the second semester, students will focus primarily on Raspberry pi based controllers with Python programming.

GUIDELINES:

- 1. Practical based learning carrying credits.
- 2. Multi-disciplinary/ Multi-focus group of 5-6 students.
- 3. Groups can select to work on a specific tasks, or projects related to real world problems.
- 4. Each group has a faculty coordinator/Instructor who will guide/evaluate the overall group as well as individual students.
- 5. The students have to display their model in the 'Engineering Clinics Expo' at the end of semester.
- 6. The progress of the course is evaluated based on reviews and final demonstration of prototype.

U18ECT3011 PRINCIPLES OF COMMUNICATION

L	Т	P	J	С
3	0	0	0	3

Course Outcomes:

After successful completion of this course, the students should be able to

CO1: Describe the fundamental concepts of communication systems

CO2: Compare analog modulation schemes.

CO3: Explain digital modulation schemes.

CO4: Classify standard base band data transmission techniques.

CO5: Paraphrase the spread spectrum techniques and multiple access techniques

Pre-requisite: Nil

					CO/	CO/PO Mapping										
COs					Programme Outcomes(POs)											
	PO1	PO2	PO3	PO4	PO5	PO5 PO6 PO7 PO8 PO9 PO10 PO11 PO12										
CO1	S															
CO2	М	W														
CO3	М	W	W													
CO4	M															
CO5	М	W														

COURSE ASSESSMENT METHODS:

Direct

- 1. Continuous Assessment Test I, II
- 2. Assignment, Group Presentation
- 3. End Semester Examination

Indirect

1. Course-end survey

Topics covered:

INTRODUCTION TO COMMUNICATION SYSTEMS **3** Hours

Basics of Communication System- Electromagnetic Spectrum - Need for Modulation.

ANALOG MODULATION:

Principles of amplitude modulation - AM envelope, Frequency spectrum and bandwidth, Modulation index and percent modulation, AM power distribution - AM Modulator and Demodulator, AM transmitter and receivers - TRF, Super heterodyne receivers. Angle Modulation - FM and PM, Mathematical representation, waveform, Bandwidth, FM modulators and Demodulators. Direct and Indirect FM transmitters.

DIGITAL MODULATION TECHNIQUE

Introduction, Binary ASK, PSK, QPSK and Binary FSK, Concepts of M-ary Modulation schemes.

BASEBAND DATA TRANSMISSION

10 Hours

12 Hours

Sampling theorem, Reconstruction of message from its samples, PCM, line coding techniques DPCM, DM, ADM, ISI, Time Division multiplexing, Digital Multiplexers.

SPREAD SPECTRUM AND MULTIPLE ACCESS TECHNIQUES10 Hours

Introduction, Pseudo-noise sequence, DS spread spectrum with coherent binary PSK, Processing gain, Probability of error, FH spread spectrum, multiple access techniques

Theory: 45Tutorial: 0Practical: 0Project: 0Total: 45 Hours

REFERENCES:

- 1. Wayne Tomasi, —Electronic Communication Systems: Fundamentals through Advanced, Pearson Education, 2001.
- 2. Simon Haykin, —Digital Communications, John Wiley & Sons, 2003
- 3. Simon Haykin, —Communication Systems, John Wiley & Sons, 4thedn., 2001.
- 4. Taub& Schilling, —Principles of Communication Systems, TMH, 2ndedn., 2003
- 5. Blake, —Electronic Communication Systems, Thomson Delman, 2ndedn., 2002.

U18ITI3203

OBJECT ORIENTED PROGRAMMING

L	Т	Р	J	С
3	0	2	0	4

COURSE OBJECTIVES:

- Understand fundamentals of programming such as variables, conditional and iterative execution, methods, etc.
- Understand fundamentals of object-oriented programming in Java, including defining classes, invoking methods, using class libraries, etc.
- Be aware of the important topics and principles of software development.
- Write computer programs to solve specified problems.
- Use the Java SDK environment to create, debug and run simple Java programs.

COURSE OUTCOMES:

After successful completion of this course, the students should be able to

- **CO1**: Interpret the need of various OOPS concept
- **CO2** : Apply the OOPS concepts for developing application
- CO3 : Apply the concepts of packages and interfaces to write simple applications
- **CO4** : Explore the importance of strings and stream classes
- **CO5** : Summarize the importance of exception handling and threads
- **CO6** : Apply the concepts of collections for handling data

Pre-requisites : Nil

(S/M/	CO/PO Mapping (S/M/W indicates strength of correlation) S-Strong, M-Medium, W-Weak]	PSO	
COs	COs Programme Outcomes(POs)												1		
	PO													2	3
	1	2	3	4	5	6	7	8	9	10	11	12			
CO1	M	М											W		
CO2	S	М	М		М							М	Μ	Μ	
CO3	S	М	М		М								Μ		S
CO4	M	М											Μ		
CO5	M	М											Μ		
CO6	S	М	М	М								М	М		

COURSE ASSESSMENT METHODS:

Direct

- 1. Continuous Assessment Test I, II (Theory component)
- 2. Assignment, Group Presentation (Theory component)
- 3. Pre/Post experiment Test/Viva (Lab component)
- 4. Model examination (Lab component)
- 5. End Semester Examination (Theory and Lab components)

Indirect

1. Course-end survey

THEORY COMPONENT CONTENTS

Object Oriented Programming basics

9 Hours

Introduction to OOP - Attributes, Methods, Modelling Real World using OOP - Data

types -	Variables an	nd Arrays –	Operators –	Control	Statements -	Classes an	nd Objects –
Constru	ctors.						

Inheritance & Polymorphism

Inheritance – types of inheritance –Method overriding – Polymorphism – Method overloading – constructor overloading – Dynamic Method Dispatch - Packages – defining and packages – interfaces – implementing and extending interfaces

I/O and Strings

I/O basics: Streams – Byte streams and Character streams – Files – String handling – String operations – String methods – Wrapper classes

Exceptions & Multithreading

Exception Handling – Using try and catch – Built-in Exceptions – User-defined Exception. Threading – Life cycle of a thread – Thread Implementation – Synchronization – Inter-thread Communication

Collections

Overview of Collections Interfaces, List Interface and its implementations, Generics, List looping, Stack, Priority Queues, Map in Java

Theory: 45 Tutorial: 0 Practical: 0 Project: 0 Total: 45 Hours

REFERENCES:

- 1. Herbert Schildt, "The Complete Reference- Java", Tata McGraw Hill, Ninth edition,2014
- 2. Deitel and Deitel, "Java: How to Program", Ninth Edition, Prentice Hall, Tenth Edition, 2014
- 3. Bruce Eckel, "Thinking in Java", Fourth Edition, Pearson Education, 2006
- 4. Cay S. Horstmann, Gary Cornell, "Core Java, Volume I—Fundamentals", Eighth Edition, Sun Microsystems, 2011.

LAB COMPONENTS

List of Experiments:

- 1. Basic programs
- 2. Working with classes and objects
- 3. Programs in inheritance
- 4. Programs in polymorphism
- 5. String Handling
- 6. Programs in Exception handling
- 7. Programs in multithreading
- 8. Stack and Queue implementation using collection interfaces

Theory: 0	Tutorial: 0	Practical: 30	Project: 0	Total: 30 Hours
-----------	-------------	---------------	------------	-----------------

9 Hours

9 Hours

9 Hours

9 Hours

L	Т	Р	J	С
0	0	4	2	3

COURSE OBJECTIVES

- To help the students look into the functioning of simple to complex devices and systems
- To enable the students to design and build simple systems on their own
- To help experiment with innovative ideas in design and team work
- To create an engaging and challenging environment in the engineering lab

COURSE OUTCOMES

AFTER SUCCESSFUL COMPLETION OF THIS COURSE, THE STUDENTS SHOULD BE ABLE TO:

CO1:	Identify a practical problems and find a solution
CO2:	Understand the project management techniques

CO3: Demonstrate their technical report writing and presentation skills

Pre-requisite:

CO/PO Mapping (S/M/W indicates strength of correlation) S-Strong, M-Medium, W-Weak														
COs					Pr	ogram	me Ou	utcome	es(POs	5)				
	PO	PO	PO	PO	PO	PO	PO	PO	PO	РО	PO	PO	PS	PS
	1	2	3	4	5	6	7	8	9	10	11	12	01	O2
CO1	S	S	S	S	S	М	W		S			S		
CO2											S			
CO3										S				

COURSE ASSESSMENT METHODS:

Direct

- 1. Project reviews 50%
- 2. Workbook report 10%
- 3.Demonstration& Viva-voce 40%

Indirect

1. Course Exit Survey

Content:

The course will offer the students with an opportunity to gain a basic understanding of computer

controlled electronic devices and apply the concepts to design and build simple to complex devices. As a practical project based embedded course, the students will be taught the concepts using a variety of reference material available in the public domain. While the course will start with formal instruction on hardware, programming and applications, the major portion of the course will provide the students with ample opportunity to be innovative in designing and building a range of products from toys to robots and flying machines.

In the III semester, students will focus primarily on Design project combining concepts learnt in Engineering clinics I and II

GUIDELINES:

- 1. Practical based learning carrying credits.
- 2. Multi-disciplinary/ Multi-focus group of 5-6 students.
- 3. Groups can select to work on a specific tasks, or projects related to real world problems.
- 4. Each group has a faculty coordinator/Instructor who will guide/evaluate the overall group as well as individual students.
- 5. The students have to display their model in the 'Engineering Clinics Expo' at the end of semester.
- 6. The progress of the course is evaluated based on reviews and final demonstration of prototype.

Theory: 0	Tutorial: 0	Practical: 60	Project: 30	Total: 90 Hours

L	Т	Р	J	С
0	0	4	2	3

COURSE OBJECTIVES

- To help the students look into the functioning of simple to complex devices and systems
- To enable the students to design and build simple systems on their own
- To help experiment with innovative ideas in design and team work
- To create an engaging and challenging environment in the engineering lab

COURSE OUTCOMES

After successful completion of this course, the students should be able to:

- **CO1:** Identify a practical problems and find a solution
- **CO2:** Understand the project management techniques
- **CO3:** Demonstrate their technical report writing and presentation skills

Pre-requisite: Nil

(S/M/W indicates strength of correlation) CO/PO Mapping S-Strong, M-Medium, W-Weak													
COs	Programme Outcomes(POs)												
	PO1	PO1 PO2 PO3 PO4 PO5 PO6 PO7 PO8 PO9 PO PO PO PSO PSO PSO PO1 PO3 PO4 PO5 PO6 PO7 PO8 PO9 10 11 12 1 2						PSO 2					
CO1	S	S	S	S	S	М	W	S			S		
CO2										S			
CO3									S				

COURSE ASSESSMENT METHODS:

Direct
1.Project reviews 50%
2.Workbook report 10%
3.Demonstration & Viva-voce 40%
Indirect
1. Course Exit Survey

Content:

The course will offer the students with an opportunity to gain a basic understanding of computer controlled electronic devices and apply the concepts to design and build simple to complex devices. As a practical project based embedded course, the students will be taught the concepts using a variety of reference material available in the public domain. While the course will start with formal instruction on hardware, programming and applications, the major portion of the course will provide the students with ample opportunity to be innovative in designing and building a range of products from toys to robots and flying machines.

In the IV semester, students will focus primarily on Reverse engineering project to improve performance of a product

GUIDELINES:

- 1. Practical based learning carrying credits.
- 2. Multi-disciplinary/ Multi-focus group of 5-6 students.
- 3. Groups can select to work on a specific tasks, or projects related to real world problems.
- 4. Each group has a faculty coordinator/Instructor who will guide/evaluate the overall group as well as individual students.
- 5. The students have to display their model in the 'Engineering Clinics Expo' at the end of semester.
- 6. The progress of the course is evaluated based on reviews and final demonstration of prototype.

Theory: 0	Tutorial: 0	Practical: 60	Project: 30	Total: 90 Hours

PROFESSIONAL CORE (PC)

U18ITI2201

DIGITAL LOGIC AND MICROPROCESSOR

L	Т	Р	J	С
3	0	2	0	4

COURSE OUTCOMES

After successful completion of this course, the students should be able to

- **CO1:** Demonstrate the knowledge of logic gates, Boolean algebra, minimization techniques and apply to design a combinational circuits
- **CO2:** Analyse and design sequential circuits
- **CO3:** Program 8086 for the given problems
- **CO4:** Interface 8086 with peripheral devices

Pre-requisites :U18EEI1201 - BASIC ELECTRICAL AND ELECTRONICS ENGINEERING

CO/P	CO/PO Mapping											PS	0		
(S/M/W indicates strength of correlation) S-Strong, M-Medium, W-Weak															
COs	Prog	gramme	e Outco	omes(P	Os)										
	PO	PO	PO	PO	PO	PO	PO	PO	PO	PO	PO	PO	1	2	3
	1	2	3	4	5	6	7	8	9	10	11	12			
CO1	M	М	M		М							Μ	Μ		
CO2	M	M										M	M		
CO3	M	M	W		Μ							Μ	M		
CO4	М	М	W									Μ			

Course Assessment methods

Course	
Direct	
1.	Continuous Assessment Test I, II (Theory component)
2.	Assignment, Group Presentation (Theory component)
3.	Pre/Post - experiment Test/Viva; Experimental Report for each experiment (Lab
	component)
4.	Model examination (Lab component)
5.	End Semester Examination (Theory and Lab components)
Indire	ct

1. Course-end survey

Theory Component contents

COMBINATIONAL CIRCUITS

Review of number systems - Logic gates: NAND, NOR gate as universal building blocks - Simplification of four-variable Boolean equations using Karnaugh maps - Half adder, Full adder, Half subtractor, Full subtractor - 4-bit parallel adder and subtractor - 3-bit binary decoder – Decimal to BCD encoder – 8-to-1 multiplexer, 1-to-8 Demultiplxer

SEQENTIAL LOGIC CIRCUITS

Flip flops SR, JK, T, D and Master slave – Characteristic table and equation –Application table – Edge triggering –Level Triggering –Realization of one flip flop using other flip flops – Register – shift registers - Universal shift register .

DESIGN OF SEQUENTIAL CIRCUITS

Design of synchronous sequential circuits: state diagram - State table – State minimization – State assignment. Counters: Synchronous Binary counters – Modulo n counter - Decade - BCD counters, Asynchronous counter, Ring counters.

10 Hours

9 Hours

8086 MICROPROCESSOR ARCHITECTURE AND **INSTRUCTION SET**

Pin diagram - CPU architecture - Memory segmentation - Internal operations - Addressing modes -Instruction formats - Assembler instruction formats: Data transfer instructions, Arithmetic instructions, Logical instructions, Branch-and-loop instructions – Interrupts: Software and Hardware interrupts, Software interrupt programming

PERIPHERAL CHIPS

8 Hours

8255 (PPI), 8254 (Timer), 8257 (DMA), 8259 (PIC), 8251 (USART), 8279(Key Board Display Interface)

Theory: 45	Tutorial: 0	Practical: 0	Project: 0	Total: 45 Hours
LAB	COMPONENT:			
LIST OF I	EXPERIMENTS			30 Hours
I. Digital E	lectronics			
	plementation of Log der and Subtractor	gic Circuits		

- 3. Combinational Circuit Design
 - Design of Decoder and Encoder a)
 - b) Design of Code Converter
 - Design of multiplexers and de multiplexers c)
- 4. Sequential Circuit Design
 - Implementation of Shift registers, Serial Transfer a)
 - b) 4-bit Binary Counter
 - c) **BCD** Counter
- **II.** Microprocessors
 - 5. ALP Arithmetic programming

a) Write an ALP to find out factorial of a given hexadecimal number using 8086 MP Data: OAH, OFH, 10H

- b) Write an ALP to perform 16 bit arithmetic operations (ADD, SUB, MUL, DIV)
- c) Write an ALP to generate the sum of first 'N' natural numbers using 8086 MP 6. Sorting and Data Movement

a) Write an ALP to order give set of hexadecimal numbers in ascending and descending order. Data: 0AH, 0FH, 0DH, 10H, 02H

b) Write an ALP to move block of data from locations 1200H-1205H to 2200H -2205H

- c) Write an ALP to reverse the given string Data: WELCOME
- 7. Write an ALP to generate square wave using 8255 PPI
- 8. Write an ALP to display the given message using 8279 PKI
- 9. Write an ALP to interface analog to digital converter.

Theory: 0 **Tutorial: 0** Practical: 30 **Project: 0 Total: 30 Hours**

REFERENCES

- 1. M. Morris Mano, Digital Logic and Computer Design, 3rd Edition, Pearson Education, 2013.
- 2. Douglas V. Hall, Microprocessors and Interfacing, TMH, 2010.

- 3. Thomas L. Floyd, "Digital Fundamentals", Pearson Education, Inc, New Delhi, 2013
- 4. Yu-Cheng Liu, Glenn A. Gibson, Microcomputer Systems: The 8086/8088 Family, PHI, 2010.
- 5. Barry B. Brey, "The Intel Microprocessors: 8086/8088, 80186/80188, 80286, 80386, 80486, Pentium, Pentium Pro Processor, Pentium II, Pentium III, Pentium 4 and Core2", Pearson, 2012.

U18ITT3001 COMPUTER ARCHITECTURE

L	Т	Р	J	С
3	0	0	0	3

COURSE OBJECTIVES:

- To understand the basic structure of a digital computer.
- To discuss the operation of various components of computing systems.
- To study the different ways of communicating with I/O devices
- To enhance the processor operation by employing pipelining

COURSE OUTCOMES:

After successful completion of this course, the students should be able to

- CO1 Explain micro level operations of computer using the concepts of hardware and software coordination.
- CO2 Compare different types of memories and their performances.
- CO3 Apply the knowledge of binary arithmetic operations to understand the design of hardware components
- CO4 Enumerate various control methodologies using programming and their effect on the hardware components
- CO5 Describe the performance enhancement techniques for data handling and I/O handling

Pre-requisite: Nil

	CO/PO Mapping												PSC)	
(S/M/W :	(S/M/W indicates strength of correlation) S-Strong, M-Medium, W-Weak														
				Pro	gramr	ne Ou	tcom	es (PO	s)						
COa	PO	PO	РО	PO	РО	PO	Р	PO	PO	PO	PO	PO	1	2	3
COs	1	2	3	4	5	6	0	8	9	10	11	12			
CO 1	S												Μ		
CO 2	M	М										M	Μ		
CO 3	S												Μ		
CO 4	S	М											Μ		
CO 5		S											Μ		

COURSE ASSESSMENT METHODS:

Direct

- 1. Continuous Assessment Test I, II
- 2. Assignment, Group Presentation
- 3. End Semester Examination

Indirect

1. Course-end survey

THEORY COMPONENT CONTENTS

BASIC STRUCTURE OF COMPUTERS

7 Hours

Functional Units - Basic Operational Concepts - Bus Structures - Software Performance - Memory

Locations and Addresses - Memory Operations - Instruction and Instruction Sequencing - Addressing Modes - Assembly Language - Basic I/O Operations - Stacks and Queues.

BASIC PROCESSING UNIT

Fundamental Concepts - Execution of a Complete Instruction - Multiple Bus Organization - Hardwired Control – Micro programmed Control – Microinstructions- Micro program Sequencing-Wide Branch Addressing

ARITHMETIC UNIT

Addition and Subtraction of Signed Numbers - Design of Fast Adders - Multiplication of Positive Numbers - Signed Operand Multiplication and Fast Multiplication - Integer Division - Floating Point Numbers and Operations.

MEMORY SYSTEM

Basic Concepts - Semiconductor RAM- Internal Organization of Memory Chips- Static Memories-ROM- Speed, Size and Cost - Cache Memories - Performance Considerations - Virtual Memory

PIPELINING AND I/O ORGANIZATION

Pipelining - Basic Concepts - Data Hazards - Instruction Hazards - Superscalar operation- Out –of-Order Execution- Interrupts - Direct Memory Access.

Theory: 45Tutorial: 0Practical: 0Project: 0Total: 45 Hours

REFERENCES:

- 1. Carl Hamacher, ZvonkoVranesic and SafwatZaky, "Computer Organization", 5th Edition McGraw-Hill, 2014.
- 2. R.D.Dowsing, F.W.D.Woodhams and Ian Marshall, "Computers From Logic To Architecture", Mcgraw Hill Publishing Company, UK, 2000
- 3. Ian East, "Computer Architecture And Organization", Pitman Publishing, (A Division Of Longman Group UK Limited), Taylor & Francis E-Library, 2005
- 4. William Stallings, "Computer Organization and Architecture Designing for Performance", 9th Edition, Prentice Hall, 2012.
- David A.Patterson and John L.Hennessy, "Computer Organization and Design: The hardware / software interface", 4th Edition, Morgan Kaufmann, 2008.
- 6. John P.Hayes, "Computer Architecture and Organization", 3rd Edition, McGraw Hill, 2002.

8 Hours

11 Hours

10 Hours

9 Hours

Total 15 Houw

U18ITI3202

DATA STRUCTURES

L	Т	Р	J	С
3	0	2	0	4

COURSE OBJECTIVES:

- Master the implementation of linked data structures such as stack, queues, linked lists, trees etc.
- To choose the appropriate data structure and algorithm design method for a specific application

COURSE OUTCOMES:

After successful completion of this course, the students should be able to

- CO1 Explain various sorting algorithms.
- **CO2** Explain various searching algorithms.
- **CO3** Explain the concepts of List, Stack and queue
- CO4 Explain the concepts of trees and graphs
- CO5 Implement the given problem using Linear and Non-Linear Data Structures
- **CO6** Identify and Demonstrate the usage of various data structures using simple applications.

Pre-requisites: Nil

(S/M/	CO/PO Mapping (S/M/W indicates strength of correlation) S-Strong, M-Medium, W-Weak]	PSO	,	
COs											1				
	PO	PO	PO	PO	PO	PO	PO	PO	PO	PO	PO	PO	1	2	3
	1	2	3	4	5	6	7	8	9	10	11	12			
CO1	М	М											Μ		
CO2	М	М											Μ		
CO3	М	М											Μ		
CO4	М	М											Μ		
CO5	S	S		М								М	Μ		
CO6	S	S	М	М						М		S	М		

COURSE ASSESSMENT METHODS:

Direct

- 1. Continuous Assessment Test I, II (Theory component)
- 2. Assignment, Group Presentation (Theory component)
- 3. Pre/Post experiment Test/Viva; Experimental Report for each experiment (Lab component)
- 4. Model examination (Lab component)
- 5. End Semester Examination (Theory and Lab components)

Indirect

1. Course-end survey

THEORY COMPONENT CONTENTS

SORTING AND SERACHING

9 Hours

Basics of data structures-Types-Time and space complexity-Selection-sort- Bubble sort -Insertion sort - Quick sort, Shell sort, Merge sort- External sorting Searching techniques: Sequential search, Binary search. Hashing - Hash Functions- Collision Resolution strategies.

LINKED LIST AND STACK

QUEUES

Set operations. Hash table implementation

Queues - Operations on Queues, Queue Applications- Job scheduling, Circular Queue-Operations- Round robin scheduling, Dequeue. Priority Queues with Binary Heaps- - Binary Heap Implementation - The Structure Property- The Heap Order Property- Heap Operations

Array list-Review of Pointers- Linked lists -Types- Operations - Creation, Insertion, Deletion, Modification, Merging, Splitting, Traversal – Applications: Polynomial operations,

TREES

General Trees Representation - Tree Traversals- -Binary Search Tree- Threaded Binary Tree - Balanced Binary Search Trees- AVL Tree - AVL Tree Implementation - Applications of trees- Directory structure – Expression tree –B Trees

GRAPHS

Graphs and their representation: BFS, DFS– Shortest Path Algorithms – Dijkstra's Algorithm-Minimum Spanning tree- Kruskal's Algorithm – Prims algorithm- Topological Sorting

Theory: 45 Tutorial: 0 Practical: 0 **Project: 0 Total: 45 Hours**

REFERENCES:

- 1. M.A.Weiss, "Data Structures and Algorithm Analysis in C", Second edition, Pearson Education Asia, 2007.
- 2. Ellis Horowitz, SartajSahni and SanguthevarRajasekaran, "Fundamentals of Computer Algorithms", Second Edition, Universities Press, Hyderabad, 2008.
- 3. Jean Paul Tremblay and Paul G. Sorenson, An introduction to data structures with applications 2nd edition, Tata McGraw-Hill, 20014
- 4. Gilberg and Ferouzan, Data Structures using C, Pearson Education 2004.
- 5. Robert L. Kruse, Clovis L. Tondo, Bruce P. Leung, 'Data Structures and Program Design in C', PHI, 1996.
- 6. Alfred V. Aho, John E. Hopcroft and Jeffry D. Ullman, Data Structures & Algorithms, Pearson Education, New Delhi, 2009.

LAB COMPONENTS:

LIST OF EXPERIMENTS

- 1. Implementing searching algorithms linear and binary
- 2. Implementing sorting algorithms selection sort, insertion sort, quick sort
- 3. Implementing Set operations using Linked List
- 4. Implementing stack using array and Linked List
- 5. Implementing stack applications(Balancing Paranthesis, Infix to postfix conversion)
- 6. Implementing queue applications(Job scheduling- FIFO, Round Robin)
- 7. Implementing priority queue
- 8. Implementing Binary Search trees
- 9. Implementing AVL trees
- 10. Implementing BFS and DFS algorithms

9 Hours

9 Hours

Theory: 0 Tutorial: 0 Practical: 30

Project: 0

Total: 30 Hours

U18ITT4001

OPERATING SYSTEMS

L	Т	Р	J	С
3	0	0	0	3

COURSE OBJECTIVES:

- To learn the fundamentals of Operating Systems and various computing environment.
- To learn the mechanisms of OS to handle processes and threads and their communication
- To learn the mechanisms involved in file, disk and memory management in contemporary OS

COURSE OUTCOMES:

After successful completion of this course, the students should be able to

- CO1 Experiment with various CPU scheduling algorithms with the understanding of operating system concepts
- CO2 Apply the methods for process coordination
- CO3 Apply the various memory management strategies
- CO4 Illustrate the various file management strategies
- CO5 Apply the disk scheduling policies

Pre-requisite: Nil

	CO/PO Mapping										1	PSO			
	(S/M/W indicates strength of correlation) S-Strong, M-Medium, W-Weak														
	Programme Outcomes(POs)														
COs	PO	PO	PO	PO	PO	PO	PO	PO	PO	PO	PO	PO	1	2	3
	1	2	3	4	5	6	7	8	9	10	11	12			
CO1	S	Μ										М	M		
CO2	S	М										М	M		
CO3	S	М										М	M		
CO4	S	М										М	M		
CO5	S	М										М	Μ		

COURSE ASSESSMENT METHODS:

Direct

- 1. Continuous Assessment Test I, II
- 2. Assignment, Group Presentation
- 3. End Semester Examination

Indirect

1. Course-end survey

THEORY COMPONENT CONTENTS:

INTRODUCTION AND PROCESS MANAGEMENT 9 Hours

Introduction: Operating System Structure – Operating System Operations – Process Management – Memory Management – Storage Management

System Structures: Operating System Services – System Calls – Types of System Calls – System Programs – Process Concept- Process Scheduling – Operations on Processes – Inter-process Communication–**Multithreaded Programming:** Overview – Multithreading Models – Threading Issues.

Process Scheduling: Basic Concepts - Scheduling Criteria - Scheduling Algorithms

PROCESS COORDINATION

Synchronization: The Critical-Section Problem – Peterson's Solution – Synchronization Hardware – Mutex Locks - Semaphores – Classic problems of Synchronization – Monitors–**Deadlocks:** System Model – Deadlock Characterization – Methods for Handling Deadlocks – Deadlock Prevention – Deadlock Avoidance – Deadlock Detection – Recovery from Deadlock

MEMORY MANAGEMENT

Memory-Management Strategies: Swapping – Contiguous Memory Allocation – Paging – Structure of the Page Table – Segmentation.

Virtual-Memory Management: Demand Paging – Copy-on-Write – Page Replacement – Allocation of Frames – Thrashing

FILE MANAGEMENT

File System: File Concept – Access Methods – Directory and Disk Structure – Protection **File System Implementation:** File System Structure – File System Implementation – Directory Implementation – Allocation Methods – Free-space Management.

SECONDARY-STORAGE MANAGEMENT

Mass Storage Structure: Disk Structure – Disk Scheduling – Disk Management – Swap-Space Management

Case Study: Linux system, Windows 7

Theory: 45Tutorial: 0Practical: 0Project: 0Total: 45 Hours

REFERENCES:

- 1. Abraham Silberschatz, Peter Baer Galvin and Greg Gagne, "Operating System Concepts", John Wiley & Sons (Asia) Pvt. Ltd, Ninth Edition, 2014.
- 2. Andrew S. Tanenbaum, "Modern Operating Systems", 4th edition Prentice Hall of India Pvt. Ltd, 2014.

3. William Stallings, "Operating Systems: Internals and Design Principles", Pearson Education, Ninth Edition, 2018.

4. Harvey M. Deitel, "Operating Systems", Pearson Education Pvt. Ltd, Third Edition, 2003.

8 Hours

7 Hours

10 Hours

11 Hours

J HOUIS

U18ITI4202 DESIGN AND ANALYSIS OF ALGORITHMS

L	Т	Р	J	С
3	0	2	0	4

COURSE OBJECTIVES:

- Analyze the asymptotic performance of algorithms.
- Write rigorous correctness proofs for algorithms.
- Demonstrate a familiarity with major algorithms and data structures.
- Apply important algorithmic design paradigms and methods of analysis.
- Synthesize efficient algorithms in common engineering design situations.

COURSE OUTCOMES:

After successful completion of this course, the students should be able to

- CO1 Explain the fundamentals of analysis of algorithm
- CO2 Explain mathematical analysis for recursive and non-recursive Algorithms
- **CO3** Explain the design techniques Brute force, Divide and Conquer, Decrease and Conquer, Dynamic programming
- CO4 Explain the design techniques Greedy algorithms, back tracking, Branch and Bound
- CO5 Explain the concepts of NP complete problems
- **CO6** Implement various algorithms design techniques suitable for real world applications.

Pre-requisites: U18ITI3202 - DATA STRUCTURES

	CO/PO Mapping									I	PSO)			
(S/M/	(S/M/W indicates strength of correlation) S-Strong, M-Medium, W-Weak														
COs	Programme Outcomes(POs)														
	PO	PO	PO	PO	PO	PO	PO	PO	PO	PO	PO	PO	1	2	3
	1	2	3	4	5	6	7	8	9	10	11	12			
CO1	M	W										Μ	M		
CO2	M	W	М									Μ	M		
CO3	M	W										М	M		
CO4	M	W										М	M		
CO5	M	W										М	M		
CO6	S	S	М	М						М		S	Μ		

COURSE ASSESSMENT METHODS:

- 1. Continuous Assessment Test I, II (Theory component)
- 2. Assignment, Group Presentation (Theory component)
- 3. Pre/Post experiment Test/Viva; Experimental Report for each experiment (Lab component)
- 4. Model examination (Lab component)
- 5. End Semester Examination (Theory and Lab components)

Indirect

1. Course-end survey

THEORY COMPONENT CONTENTS

INTRODUCTION TO ALGORITHM ANALYSIS

Notion of Algorithm - Fundamentals of Algorithmic Problem Solving - Important Problem Types – Fundamentals of the Analysis of Algorithm Efficiency: Analysis Framework - Asymptotic Notations and Basic Efficiency Classes. Mathematical Analysis of Non-recursive Algorithms and Recursive Algorithms.

BRUTE FORCE AND DIVIDE AND CONQUER

Brute Force Method - Sequential Search and Brute Force string matching, Exhaustive search. Divide and Conquer – Merge Sort, Decrease and Conquer-Josephus problem

DYNAMIC PROFRAMMING AND GREEDY

Dynamic Programming - Warshall's and Floyd's Algorithm- Greedy Technique - Knapsack problem – Job sequencing with deadlines, Huffman trees

BACKTRACKING AND BRANCH AND BOUND

Backtracking - N-Queen's Problem – Sum of subsets-Hamiltonian Circuit problem- Branch and Bound- Assignment Problem-Traveling Salesman Problem

NP COMPLETE

Tractable and Intractable Problems: Computability of Algorithms, Computability classes – P, NP, NP-complete and NP-hard. Cook's theorem, Standard NP-complete problems

REFERENCES:

- 1. Anany Levitin, "Introduction to the Design and Analysis of Algorithms", Third Edition, Pearson Education Asia, 2008.
- **2.** Ellis Horowitz, SartajSahni and SanguthevarRajasekaran, "Fundamentals of Computer Algorithms", Second Edition, Universities Press, Hyderabad, 2008.
- 3. Thomas H Cormen, Charles E Leiserson, Ronald L Rivest and Clifford Stein, "Introduction to Algorithms", Second Edition, Prentice Hall of India, New Delhi, 2007
- 4. NarasimhaKarumanchi, "Data Structure and Algorithmic Thinking with Python", Carrer Monk publications, 2017
- 5. Brad Miller and David Ranum, "Problem Solving with Algorithms and Data Structures using Python", Franklin Beedle, 2014.
- 6. https://www.tutorialspoint.com/python/

Theory: 45	Tutorial: 0	Practical: 0	Project: 0	Total: 45 Hours

9 Hours

9 Hours

9 Hours

LAB COMPONENTS:

LIST OF EXPERIMENTS

- 1. Implementing Dijikstra's algorithm
- 2. Implementing Prim's algorithm
- 3. Implementing Brute force string Matching Algorithm
- 4. Implementing Josephus problem
- 5. Implementing 8- queen problem
- 6. Implementing Knight tour problem
- 7. Implementing Merge Sort Quick Sort
- 8. Implementing Floyd's and Warshall's Algorithms
- 9. Implementing Huffman trees

Theory: 0	Tutorial: 0	Practical: 30	Project: 0	Total: 30 Hours
-----------	-------------	---------------	------------	-----------------

DATABASE MANAGEMENT SYSTEMS

L	Т	Р	J	С
3	0	0	2	4

COURSE OBJECTIVES:

U18ITI4303

- To understand the different issues involved in the design and implementation of a database system.
- To study the physical and logical database designs, database and relational modeling
- To understand and use data manipulation language to query, update, and manage a database
- To develop an understanding of essential DBMS concepts such as: database security, integrity, concurrency,
- To design and build a simple database system and demonstrate competence with the fundamental tasks involved with modeling, designing, and implementing a DBMS situation.

COURSE OUTCOMES:

After successful completion of this course, the students should be able to

CO1 Outline an ER model for a defined problem

- CO2 Explain the basic concepts of query processing and query optimization algorithms.
- **CO3** Describe the concepts of transaction and storage management.
- CO4 Explain the basic concepts of database security and NoSQL
- CO5 Design a database for a given problem.
- CO6 Develop an RDBMS application

Pre-requisites: Nil

	CO/PO Mapping											PSO			
(S/M/	(S/M/W indicates strength of correlation) S-Strong, M-Medium, W-Weak														
COs		Programme Outcomes(POs)													
	PO	PO	PO	PO	PO	PO	PO	PO	PO	PO	PO	PO	1	2	3
	1	2	3	4	5	6	7	8	9	10	11	12			
CO1	S	М					M						M		
CO2	M	М											M		
CO3	M	М											M		
CO4	M								М				M		
CO5	S	М			М		М		S	S		М	Μ	Μ	Μ
CO6	S	М			М		М		S	S		М	Μ	Μ	М

COURSE ASSESSMENT METHODS:

Direct

- 1. Continuous Assessment Test I, II (Theory component)
- 2. Assignment, Group Presentation (Theory component)
- 3. Project report (Project Component)
- 4. Project Review and Presentation (Project Component)

Indirect

1. Course-end survey

THEORY COMPONENT CONTENTS

INTRODUCTION

Database system Architecture: Data Abstraction – Data Independence – Data Definition Language – Data Manipulation Language.

Data Models: E-R model - network model – relational and object oriented data models – integrity constraints – data manipulation operations.

DATABASE DESIGN

Relational query languages: Relational algebra, Tuple and domain relational calculus, SQL3, DDL and DMK constructs, Open source and Commercial DBMS – MYSQL, ORACLE, DB2, SQL server.

Relational Database Design: Domain and data dependency - Armstrong's axioms - Normal forms – Dependency preservation – Lossless design.

DATA STORAGE AND QUERYING

Data Storage: Overview of Physical Storage Media – RAID - File Organization - Organization of Records in Files - Data Dictionary Storage.

Data Indexing and Hashing: Basic Concepts - Ordered Indices - B+ Tree Index Files - Multiple Key Access - Static and Dynamic Hashing.

Query Processing: Evaluation of relational algebra expressions – Query equivalence – Join Strategies – Query optimization algorithms.

TRANSACTION MANAGEMENT

Transaction processing: Transaction Concept - Transaction Model – ACID property – Serializability.

Concurrency Control: Lock Based Protocols - Time Stamped Based Protocols - Deadlock Handling.

Recovery System: Failure Classification – Storage - Log Based Recovery - Shadow Paging.

ADVANCED TOPICS

Database Security: Authentication - Authorization and access control - DAC, MAC and RBAC models – Intrusion detection – SQL injection.

NoSQL: Working with Column oriented Databases – Hbase distributed storage architecture – Document store internals – Understanding Key-Value Stores in Memcache and Redis – Eventually consistent Non-Relational Databases – Performing CRUD operations: Creating Records, Accessing Data, updating and deleting Data

Theory: 45Tutorial: 0Practical: 0Project: 0Total: 45 Hours

REFERENCES:

- 1. Abraham Silberschatz, Henry Korth, and S. Sudarshan, Database System Concepts, Sixth edition, McGraw-Hill.2011.
- 2. R. Elmasri and S. Navathe, Fundamentals of Database Systems, Sixth Edition, Pearson Education,2011
- 3. Thomas M. Connolly and Carolyn E. Begg, "Database Systems A Practical Approach to Design, Implementation, and Management", fifth edition, Pearson

9 Hours

9 Hours

9 Hours

9 Hours

Education, 2010.

- 4. C.J.Date, A. Kannan and S. Swamynathan, "An Introduction to Database Systems", Eighth Edition, Pearson Education, 2006.
- 5. Tiwari, Shashank. Professional NoSQL. John Wiley & Sons, 2011.(Unit V)

Online Courses and Video Lectures:

1. http://nptel.ac.in

PROJECT COMPONENTS:

LIST OF EXPERIMENTS

- 1. DDL and DML commands
- 2. Transaction control commands and aggregate functions
- 3. Joins and Nested Queries
- 4. Constraints and Views
- 5. High level programming language extensions (Control structures, Procedures and Functions).
- 6. Cursors and Triggers
- 7. Embedded SQL
- 8. Sample projects like
 - i. Hospital Management
 - ii. Railway Ticket Reservation
 - iii. Student Mark List Processing
 - iv. Employee Pay Roll Processing
 - v. Inventory Control

Theory: 0 Tutorial: 0 Practical: 0 Project: 30

Total: 30 Hours

U18ITI4204 COMPUTER NETWORKS

COURSE OBJECTIVES:

- Learn the data communication system and the importance of layered architecture
- Describe the various network and data link layer protocols.
- Make use of the network layer concepts to solve a problem.
- Explain the functions of transport layer and application layer protocols.

COURSE OUTCOMES:

After Successful completion of this course, the students will be able to :

- **CO1** Outline the data communication system and the purpose of layered architecture
- CO2 Explain the data link layer protocols.
- **CO3** Outline the network layer protocols.
- **CO4** Apply the network layer concepts to solve a problem.
- CO5 Illustrate the functions of transport layer protocols.
- **CO6** Summarize the application layer protocols.

Pre-requisite : U18ECT3011 – PRINCIPLES OF COMMUNICATION

	CO/PO Mapping										PSO				
(S/M/W i	(S/M/W indicates strength of correlation) S-Strong, M-Medium, W-Weak														
	Programme Outcomes (POs)														
COs	PO	PO	PO	PO	PO	PO	PO	PO	PO	PO	PO	PO	1	2	3
	1	2	3	4	5	6	7	8	9	10	11	12			
CO 1	M												Μ		
CO 2	S	W	W							W	W		Μ		
CO 3	S	W								W	W		Μ		
CO 4	S	M	M							W	W	W	Μ		
CO 5	S	W	W							W	W		Μ		
CO 6	М									W	W		Μ		

COURSE ASSESSMENT METHODS:

Direct

- 1. Continuous Assessment Test I, II (Theory component)
- 2. Assignment, Group Presentation (Theory component)
- 3. Pre/Post experiment Test/Viva (Lab component)
- 4. Model examination (Lab component)
- 5. End Semester Examination (Theory and Lab components)

Indirect

1. Course-end survey

L	Т	Р	J	С
3	0	2	0	4

THEORY COMPONENT CONTENTS:

DATA COMMUNICATIONS

Data Communication- Networks-The OSI Model- Layers in the OSI Model - TCP/IP Protocol Suite - Addressing - Transmission Media

DATA LINK LAYER

Encoding - Framing - Error Detection - Reliable Transmission - IEEE 802.3 - IEEE 802.5 - IEEE 802.11 - IEEE 802.15.1

NETWORK LAYER

Circuit Switching - Packet Switching - Switching and Bridging - Cell Switching -Internetworking -Sub netting - IPv6 - Routing Techniques: Distance vector (RIP) -Link state (OSPF) — Interdomain Routing (BGP).

TRANSPORT LAYER

UDP - TCP - Congestion Control and Resource Allocation: TCP Congestion Control -Congestion Avoidance Mechanisms - Quality of Service: Integrated Services -Differentiated Services.

APPLICATION LAYER

Domain Name System - Electronic Mail (SMTP, MIME, IMAP) - File Transfer (FTP) -WWW (HTTP) – Network Management (SNMP).

Theory: 45 Tutorial: 0 Practical: 0 Project: 0 **Total: 45 Hours**

REFERENCES:

- 1. Larry L. Peterson, Bruce S. Davie, "Computer Networks: A Systems Approach", Fifth Edition, Morgan Kaufmann Publishers Inc., 2011.
- 2. William Stallings, "Data and Computer Communications", Tenth edition, Pearson Education, 2013.
- 3. Behrouz A Forouzan, "Data Communications and Networking", Fifth edition, Tata McGraw-Hill, New Delhi, 2013.
- 4. James F. Kurose, Keith W. Ross, "Computer Networking, A Top-Down Approach Featuring the Internet", Sixth edition, Pearson Education, 2012.

10 Hours

10 Hours

5 Hours

10 Hours

LAB COMPONENTS:

List of Experiments:

- 1. Develop client server based TCP applications using UNIX socket programming functions.
- 2. Develop client server based UDP applications using UNIX socket programming functions.
- 3. Implementation of HTTP or DNS and ARP or RARP protocols.
- 4. Implementation of sliding window and CRC protocols.
- 5. Implementation of distance vector / link state routing protocols.
- 6. Study of network simulation tools such as NS3/QUALNET/OPNET/Packet Tracer.
- 7. Performance analysis of routing protocols using Wireshark.
- 8. Performance analysis of TCP and UDP protocol using simulation tool
- 9. Demonstrate the working of network tools such as Ping, TCPDump, Traceroute, Netstat, IPconfig.

Theory: 0 I utorials: 0 Practical: 30 Project: 0 I otal Hours:	Theory: 0	Tutorials: 0	Practical: 30	Project: 0	Total Hours: 3
--	-----------	--------------	---------------	------------	----------------

U18ITI5201

L	Т	Р	J	С
3	0	2	0	4

COURSE OBJECTIVES:

- Identify the scope and necessity of Data Mining algorithms for the society.
- To understand various tools of Data Mining and their techniques to solve the real time problems.
- To develop further interest in research and design of new Data Mining techniques.

COURSE OUTCOMES:

After successful completion of this course, the students should be able to

- **CO1** Summarize the data pre processing process
- **CO2** Explain the association rule Mining algorithm for correlation analysis
- **CO3** Apply decision tree algorithm for classification
- CO4 Apply and analyze Bayesian networks algorithm for classification
- CO5 Apply various clustering algorithms for different datasets
- **CO6** Model a simple application with data mining tools.

Pre-requisite: U18ITI4303 - DATABASE MANAGEMENT SYSTEM, U18MAI4201 – PROBABILITY AND STATISTICS

	CO/PO Mapping (S/M/W indicates strength of correlation) S-Strong, M-Medium, W-Weak											PSO			
COa	COs Post Post Post Post Post Post Post Pos														
	PO1	PO2	PO3	PO4	PO5	PO6	PO7	PO8	PO9	PO10	PO11	PO12	1	2	3
CO1	М	М											M		
CO2	М	М											Μ		
CO3	S	М											M		
CO4	S	S	М			М							Μ		
CO5	S	М	М			М							Μ		
CO6	S	S	М	М	М	М	М		М	М		М	М	М	М

COURSE ASSESSMENT METHODS:

Direct	
1.	Continuous Assessment Test I, II (Theory component)
2.	Assignment, Group Presentation (Theory component)
3.	Model examination (Lab component)
4.	End Semester Examination (Theory and Lab components)
Indire	ct
1.0	Source and survey

1. Course-end survey

THEORY COMPONENT CONTENTS

9 Hours

INTRODUCTION TO DATA MINING

Data mining - Related technologies - Machine Learning, DBMS, OLAP, Statistics - Data Mining Goals - Stages of the Data Mining Process - Data Mining Techniques - Knowledge Representation Methods – Applications

DATA PRE PROCESSING

9 Hours

Data preprocessing-Data mining primitives – Data mining query language - Concept description – Data generalization and characterization – Analytical characterization – Mining descriptive statistical measures in large databases- Mining frequent patterns, Associations, and Correlations

CLASSIFICATION AND PREDICTION

9 Hours

Introduction – Decision tree induction – Bayesian classification – Back propagation – Lazy learners – Other classification methods – Prediction – Evaluating the accuracy-Case study in social media analysis

CLUSTERING TECHNIQUES

9 Hours

Similarity and distance measures – Hierarchical algorithms – Partition algorithms – Outlier analysis -Case study in social media analysis

APPLICATIONS OF DATA MINING

9 Hours

Web mining – Web content mining – Structure and Usage mining – Spatial mining – Time series and sequence mining – Graph mining

Theory: 45 Tutorial: 0	Practical: 0	Project: 0	Total: 45 Hours
REFERENCES:			

- 1. J. Han, MKamber, "Data Mining: Concepts and Techniques", Third edition, Elsevier, New Delhi, 2011.
- 2. Dunham M, "Data Mining: Introductory and Advanced Topics", Prentice Hall, New Delhi, 2002.
- 3. Trevor Hastie, Robert Tibshirani, Jerome Friedma, "The Elements of Statistical Learning: Data Mining, Inference and Prediction", Prentice Hall, New Delhi, Second Edition, 2009.
- 4. Hand.D, Mannila H, Smyth.P, "Principles of Data Mining", MIT press, USA, 2001.

LAB COMPONENT:

Perform the following experiments on any one of the data mining tools like <u>RapidMiner</u>, <u>WEKA,R-Programming</u>, <u>Orange</u>, <u>Dendrogram (Hierarchal clustering</u>) for any real time applications

- 1. Discover Association Rule Mining
- 2. Classification algorithms-Decision Tree, CART, Random Forest, J48, ZeroR
- 3. Clustering algorithms-K-Means, K-Medoids, Hierarchal clustering

Theory: 0 Tutorial: 0 Practical:30 Project: 0 Total: 30 Hours

U18ITT5002

CRYPTOGRAPHY AND NETWORK

L	Т	Р	J	С
3	0	0	0	3

SECURITY

COURSE OBJECTIVES:

- To understand the fundamentals of Cryptography
- To acquire knowledge on standard algorithms used to provide confidentiality, integrity and authenticity.
- To understand the various key distribution and management schemes.
- To understand how to deploy encryption techniques to secure data in transit across data networks.

COURSE OUTCOMES:

After successful completion of this course, the students should be able to

- **CO1** Explain security attacks and issues in computer systems and networks.
- CO2 Apply the mathematics. symmetric and asymmetric algorithms related to cryptography
- **CO3** Explain the purpose and working of authentication and system level security algorithms
- CO4 Apply the appropriate security mechanism for different computing environment
- CO5 Apply appropriate security methods to solve real life applications

Pre-requisite: U18ITI4204 - COMPUTER NETWORKS

		x · · · ·		.1		/PO M				r 1•			PSO)
	(S/M/\	W indic	cates st							edium,	W-Weal	K	-		
COs	Programme Outcomes(POs) COs PO PO PO PO PO PO PO1 PO1 PO1												1	2	3
	1	2	3	4	5	6	7	8	9	0	1	2		2	3
CO 1	М	М										М	M		
CO 2	S	М										М	M		
CO 3	М	М										М	M		
CO 4	S	М			М			М				М			М
CO 5	М	М						S				М			М

COURSE ASSESSMENT METHODS:

Direct

- 1. Continuous Assessment Test I, II
- 2. Assignment, Group Presentation
- 3. End Semester Exam

Indirect

1. Course Exit Survey

THEORY COMPONENT CONTENTS

INTRODUCTION1

OSI Security Architecture - Classical Encryption Techniques – Cipher Principles–Data Encryption Standard–Block Cipher Design Principles and Modes of Operation–Evaluation Criteria for AES–AES Cipher– Triple DES– Placement of Encryption Function–Traffic Confidentiality.

PUBLICKEYCRYPTOGRAPHY

Introduction to Number Theory -Key Management - Diffie-Hellman Key Exchange – Elliptic Curve Architecture and Cryptography – Confidentiality using Symmetric Encryption–Public Key Cryptography and RSA.

AUTHENTICATIONANDHASHFUNCTION

Authentication Requirements – Authentication Functions – Message Authentication Codes–Hash Functions–Security of Hash Functions and MACs – Secure Hash Algorithm – HMAC Digital Signatures – Authentication Protocols–Digital Signature Standard.

NETWORKSECURITY

Authentication Applications: Kerberos – X.509 Authentication Service– Electronic Mail Security–PGP–S/MIME-IP Security–Web Security- Practical implementation of security using GPG Suite.

SYSTEMLEVELSECURITY

Intrusion Detection —Firewall Design Principles–Trusted Systems. Case study: Biometric authentication and Ethical Hacking

Theory: 45	Tutorial: 0	Practical: 0	Project: 0	Total: 45 Hours

REFERENCES:

- 1. WilliamStallings, "Cryptography and Network Security Principles and Practices", Sixth edition, Prentice Hall of India, 2014.
- 2. AtulKahate, "Cryptography and Network Security", 2nd Edition, Tata McGraw Hill, 2008
- 3. Bruce Schneier, "Applied Cryptography", JohnWiley&SonsInc, 2001.
- 4. CharlesPfleeger and Shari Lawrence P fleeger, "Security in Computing", Fourth edition, PearsonEducation, 2015.

9 Hours

9 Hours

8 Hours

U18ITI5203 MOBILE AND PERVASIVE COMPUTING

L	Т	Р	J	С
3	0	2	0	4

COURSE OBJECTIVES:

- To make students familiar with fundamentals of mobile communication systems.
- To study the working principles of wireless LAN and its standards
- To build skills in working with Wireless Networking Protocols

COURSE OUTCOMES

After successful completion of this course, the students would be able to

- CO 1: Outline the basic concepts and principles in mobile computing.
- CO 2: Explain GSM architecture and protocols.
- CO 3: Analyze characteristics of different types of wireless LAN network protocols
- CO 4: Explain the principles of 4G networks.
- CO 5: Identify the pervasive and ubiquitous computing characteristics as well as context-aware computing and their applications.
- C0 6: Design and develop mobile applications using android platform.

Pre-requisite: U18ITI4204-COMPUTER NETWORKS

					CO/PC								PSO		
(S/M/W	indic:	ates st	rength	of cor	relatio	on)	S-Stro	ong, M	-Medi	um, W	/-Wea	k			
	Programme Outcomes (POs)														
COs	PO	PO	PO	PO	PO	PO	PO	PO	PO	PO	PO	PO	1	2	3
	1	2	3	4	5	6	7	8	9	10	11	12			
CO 1	М												М		
CO 2							М		М				M		
CO 3	М	М			S	М				М		Μ	М		
CO 4	М												М		
CO 5		М			S		М		М			М	M		
CO 6	S	S		S	S	Μ		М	Μ			Μ	S	М	М

Direct

- 1. Continuous Assessment Test I, II (Theory component)
- 2. Assignment, Group Presentation (Theory component)
- 3. Model examination (Lab component)
- 4. End Semester Examination (Theory and Lab components)

Indirect

1. Course-end survey

THEORY COMPONENT CONTENTS WIRELESS COMMUNICATION

Cellular systems- Frequency Management and Channel Assignment- Types of Handoff and their Characteristics -Dropped Call Rates & their Evaluation - MAC - SDMA - FDMA -TDMA - CDMA - Cellular Wireless Networks.

MOBILE COMMUNICATION SYSTEMS

GSM – Architecture -Location Tracking and Call Setup - Mobility Management- Handover-Security - GSM SMS –International roaming for GSM- call recording functions-subscriber and service data management –Mobile Number portability - GPRS –Architecture-GPRS

9 Hours

procedures-attach	and	detach	procedures	-	PDP	context
procedure-combined R	A/LA upd	late procedures	s-Billing.			

WIRELESS NETWORKS

Introduction to wireless LANs - IEEE 802.11 WLANs - Physical Layer- MAC sublayer -Introduction - Mobile IP - IP packet delivery - Agent discovery -Tunnelling and Encapsulation -IPV6 - Mobile ad-hoc network - Routing - Destination Sequence distance vector - Dynamic source routing TCP enhancements for wireless protocols - Traditional TCP - Congestion control fast retransmit/fast recovery -Implications of mobility - Classical TCP improvements - Indirect TCP, Snooping TCP - Mobile TCP - Time out freezing - Selective retransmission - Transaction oriented TCP.

OVERVIEW OF A MODERN 4G TELECOMMUNICATIONS SYSTEM 9 Hours Introduction - LTE - A System Architecture - LTE RAN - OFDM Air Interface - Evolved Packet Core- LTE Requirements - LTE-Advanced - LTE-A in Release - OFDMA - Introduction -OFDM Principles - LTE Uplink - SC - FDMA - Summary of OFDMA.

PERVASIVE COMPUTING

Pervasive Computing- Principles, Characteristics- Interaction Transparency, Context aware, Automated Experience Capture. Architecture for Pervasive Computing- Pervasive Devices-Embedded controls- Smart Sensors and Actuators -Context Communication and Access Services.

Theory: 45 **Tutorial:0** Practical: 0 **Project : 0 Total hours:45**

REFERENCES:

- 1. Jochen H. Schller, Mobile Communications, Second Edition, Pearson Education, New Delhi, 2007.
- 2. JuhaKorhonen, Introduction to 4G Mobile Communications, Artech House Publishers, 2014.
- 3. M. Bala Krishna, Jaime LloretMauri, Advances in Mobile Computing and Communications: Perspectives and Emerging Trends in 5G Networks, CRC 2016
- 4. SengLoke, "Context-Aware Computing Pervasive Systems", Auerbach Pub., New York, 2007.
- 5. UweHansmannetl, "Pervasive Computing", Springer, New York, 2001.
- 6. William Stallings, "Wireless Communications and Networks", Pearson Education, 2009.
- 7. KavehPahlavan, PrasanthKrishnamoorthy, "Principles of Wireless Networks", First Edition, Pearson Education, 2003.
- 8. Andreas F. Molisch, "Wireless Communications", 2nd Edition, Wiley 2010.
- 9. SengLoke, "Context-Aware Computing Pervasive Systems", Auerbach Pub., New York, 2007.

LAB COMPONENT:

List of Experiments:

- 1. Create an android application using Layouts, Widgets and Event listeners.
- 2. Create an android application using Activities, Indents, Fragments and Notifications.
- 3. Create an android application using Menus.
- 4. Create an android application Storage, Media and Animations.

10 Hours

- 5. Create an android application using Location and Google Map.
- 6. Create an android application using Database Framework.
- 7. Create an android application using Localization and Sensors.

Theory: 0 Tutorial: 0 Practical: 30 Project: 0 Total hours: 30

U18ITI5304

L	Т	Р	J	С
3	0	0	2	4

COURSE OBJECTIVES:

- Knowledge of basic SW engineering methods and practices, and their appropriate application.
- Describe software engineering layered technology and Process frame work.
- A general understanding of software process models such as the waterfall and evolutionary models.

COURSE OUTCOMES:

After successful completion of this course, the students should be able to

- CO1 Apply software engineering principles and techniques
- CO2 Translate end-user requirements in to software requirements
- CO3 Develop, maintain and evaluate large-scale software systems
- CO4 Implement an efficient, reliable, robust and cost-effective software solutions
- CO5 Identify software project planning & Management activities
- CO6 Model a simple application following software engineering principles.

Pre-requisite: Nil

					CO	/PO M	apping	5					PSO		
	(S/M/	W indi	cates st	trength	of corr	elation) S-	-Strong	g, M-M	edium, V	N-Weak	2			
COa	COs Programme Outcomes(POs)														
COs	PO1	PO2	PO3	PO4	PO5	PO6	PO7	PO8	PO9	PO10	PO11	PO12	1	2	3
CO1	M	Μ											M		
CO2	M	Μ	Μ	Μ									M		
CO3	M	M	M	Μ	W								M		
CO4											М	W	M		
CO5	S	S							М				Μ	Μ	Μ
CO6	S	S								М			Μ	Μ	Μ

COURSE ASSESSMENT METHODS:

Direct

- 1. Continuous Assessment Test I, II (Theory component)
- 2. Assignment, Group Presentation (Theory component)
- 3. End Semester Examination (Theory)
- 4. Project report (Project Component)
- 5. Project Review and Presentation (Project Component)

Indirect

1. Course-end survey

THEORY COMPONENT

CONTENTS INTRODUCTION

Software Engineering Discipline, Software, Generic vs. Custom-made software productsdistinctive characteristics of software products. **Software Development Models:** Life cycle models-Linear ,Sequential, Evolutionary, Unified models, Agile development -Agile Manifesto and Principles, Overview of Scrum, Extreme Programming, Feature Driven development, Lean Software Development, Design and development practices in Agile projects, Test Driven Development, Continuous Integration, Refactoring, Pair Programming, Simple Design, User Stories, Agile Testing, Case study in agile processing model.

REQUIREMENTS ENGINEERING

Classification of Requirements-System Requirements and Software Requirements, Functional and Non-Functional requirements, Requirement Engineering Tasks.

System Models: Domain Analysis and Modeling, Data Models, Functional Models-Structured Analysis Model, Object Oriented Models- Cloud, State, Use Case Models, Sequence and Activity diagrams, Relationship among the Object Oriented Models, Building Object Oriented Analysis Models

SOFTWARE DESIGN AND IMPLEMENTATION

Architectural Design-Decomposition strategy, Partitions and Layers, Structured System Design-Use of Heuristics for Design Refinements, Object-Oriented Design- User Interface Design-Reusable Components, Patterns, Frame works, Coding – Choice of Programming Language, Coding Standards

SOFTWARE TESTING

Software Testing: Conventional Testing and SDLC Testing, Formal Technical Reviews, Walkthroughs, Inspections, Black-Box vs. Glass-Box Testing, Testing Strategies ,Quality Dimensions, Process Quality and Product Quality, Quality Assurance Planning, Quality Measurements, Software Configuration Management.

SOFTWARE PROJECT MANAGEMENT

Software Projects, Project Feasibility Study, Project Planning, Project Organization, Estimation of Project Effort-Measuring Software Attributes and Productivity, COCOMO for Effort Estimation. Risk Management, Project Scheduling, Measurement during Software Projects. **Software Maintenance:** Planning for Maintenance, maintenance Activities, Reengineering

Theory: 45 Tutorial : 0 Practical : 0 Project : 0 Total hours:45

REFERENCES:

1. R.S. Pressman, "Software Engineering - A Practitioner's Approach", Eighth edition,

9 Hours

9 Hours

9 Hours

9 Hours

McGraw Hill International Edition, 2014.

- 2. Stephen Schach, "Software Engineering", Seventh edition, TMH, New Delhi, 2007.
- 3. PankajJalote, "An Integrated Approach to Software Engineering", Third edition, NarosaPublishing House, 2005.
- 4. M.Blaha and J.Rumbaugh, "Object Oriented Modeling and Design with UML", Second edition, Prentice-Hall India, 2006.
- 5. I Sommerville, "Software Engineering", Seventh edition, Pearson Education, 2004
- 6. "Agile Software Development with Scrum"By Ken Schawber, Mike Beedle, Publisher: Pearson
- 7. "Agile Testing: A Practical Guide for Testers and Agile Teams", By Lisa Crispin, Janet Gregory, Publisher: Addison Wesley

PROJECT COMPONENT:

Make use of tools like Trello, DevOps List of Projects

- 1. A Car Rental System
- 2. Accounts Management Software
- 3. Airline Reservation System
- 4. Army Management System
- 5. ATM System
- 6. Auto Repair Shop Management System
- 7. Automotive Store Management System
- 8. Banking System
- 9. Bus Ticket Reservation
- 10. Cafeteria Ordering System
- 11. Car Insurance System
- 12. Clothing Store Management
- 13. College Management System
- 14. Ebook Shopping
- 15. Enterprise Resource Planning System
- 16. Event Organizing, Planning and Management System
- 17. Gym Workout Application
- 18. Hospital Management System
- 19. Hostel Accommodation System
- 20. Hotel Management System

Theory: 0	Tutorial: 0	Practical: 0	Project: 30	Total: 30 Hours
			- J	

U18ITT6001 INFORMATION SECURITY

L	Τ	Р	J	С
3	0	0	0	3

COURSE OBJECTIVES:

- To learn various types of security threats, attacks and its issues
- To understand the principles, major issues and basic approaches in information security
- To gain knowledge on various security models and policies

COURSE OUTCOMES:

After successful completion of this course, the students should be able to

- CO1 Describe threats to information security and security SDLC.
- CO2 Identify the security threats and attacks.
- **CO3** Analyze the mechanism to assess and control risk.
- CO4 Describe the types of security policies and standards.
- **CO5** Identify security issues related to personnel decisions, and qualifications of security personnel.

Pre-requisite: U18ITT5002 – CRYPTOGRAPHY AND NETWORK SECURITY

							apping						PSO)
	(S/M/W indicates strength of correlation) S-Strong, M-Medium, W-Weak														
	Programme Outcomes(POs)														
COs	PO	PO	PO	PO	PO	PO	PO	PO	PO	PO	PO	PO	1	2	3
	1	2	3	4	5	6	7	8	9	10	11	12			
CO1	M					М		М					Μ		Μ
CO2	М					М		М				М	M		Μ
CO3	M					М		S				М			Μ
CO4	M					М		S							Μ
CO5	Μ				S	М		S				Μ			Μ

COURSE ASSESSMENT METHODS:

Direct

- 1. Continuous Assessment Test I, II
- 2. Assignment/Case studies, Group Presentation
- 3. End Semester Exam

Indirect

1. Course Exit Survey

THEORY COMPONENT CONTENTS

INTRODUCTION

History - Information Security - Critical characteristics of information - NSTISSC security model - Components of an information system - Securing the components - Balancing security and access - The SDLC - The security SDLC.

SECURITY INVESTIGATION

Need for security - Business needs - Threats - Attacks - Legal - Ethical and professional issues.

9 Hours

SECURITY ANALYSIS

Risk management: Identifying and assessing risk - Assessing and controlling risk .

LOGICAL DESIGN

Blueprint for security - Information security policy - Standards and practices - ISO 17799/BS 7799 - NIST models - VISA international security model - Design of security architecture - Planning for continuity - Data Protection and Information Security in India.

PHYSICAL DESIGN

Security technology - IDS - Scanning and analysis tools -Access control devices - Physical security - Security and personnel.

Case studies on HIPAA, PCI, SOX

	Theory: 45	Tutorial: 0	Practical: 0	Project: 0	Total: 45 Hours
--	------------	-------------	--------------	------------	------------------------

REFERENCES:

- 1. Michael E Whitman and Herbert J Mattord, "Principles of Information Security", Fourth Edition, Thomson Publishing, India Edition, 2011.
- 2. Micki Krause, Harold F. Tipton, "Handbook of Information Security Management", Vol 1-3 CRC Press LLC, 2004.
- 3. Stuart McClure, et al., "Hacking Exposed", Tata McGraw-Hill, Sixth edition2009.
- 4. Matt Bishop, "Computer Security Art and Science", Pearson/PHI, 2002.

9 Hours

9 Hours

S

U18ITT6002 INTERNET OF THINGS – ARCHITECTURE AND PROTOCOLS

L	Т	P	J	С
3	0	0	0	3

COURSE OBJECTIVES:

- To understand the architecture of IoT
- To understand the protocols related with IoT
- To understand the relationship of IoT with other domains

COURSE OUTCOMES:

After successful completion of this course, the students should be able to

- CO1 Explain the architectural overview of IoT
- CO2 Describe the IoT Reference Architecture and real-world design constraints
- CO3 Discuss the various protocols for IoT
- CO4 Explain the Security constraints behind IoT
- **CO5** Analyze IoT applications in real time scenario.
- CO6 Describe the relationship of IoT with other domains

Pre-requisite: U18ITI4204 - COMPUTER NETWORKS

CO/PO Mapping															
(S/M/W indicates strength of correlation) S-Strong, M-Medium, W-Weak Programme Outcomes(POs)									PSO						
COs	PO 1	PO 2	PO 3	PO 4	PO 5	PO 6	PO 7	PO 8	PO 9	PO 10	PO 11	PO 12	1	2	3
CO1	М												Μ		
CO2	М	М											Μ		М
CO3	М		W										Μ		
CO4	М							М					Μ		
CO5	М	S		М			М					М	Μ		М
CO6	М				М		М						Μ		

COURSE ASSESSMENT METHODS:

Direct

- 1. Continuous Assessment Test I, II
- 2. Assignment, Group Presentation
- 3. End Semester Exam

Indirect

1. Course Exit Survey

THEORY COMPONENT CONTENTS

OVERVIEW

9 Hours

IoT-An Architectural Overview– Building an architecture, Main design principles and needed capabilities, An IoT architecture outline, standards considerations. M2M and IoT Technology Fundamentals- Devices and gateways, Local and wide area networking, Data management, Business processes in IoT, Everything as a Service(XaaS), M2M and IoT Analytics,

Knowledge Management

REFERENCE AARCHITECTURE

IoT Architecture State of the Art - Introduction, State of the art, Reference Model and architecture, IoT reference Model - IoT Reference Architecture. Real-World Design Constraints- Introduction, Technical Design constraints, Data representation and visualization, Interaction and remote control.

PROTOCOLS

PHY/MAC Layer -Wireless HART, Z-Wave, Bluetooth Low Energy, Zigbee Smart Energy, Network Layer-IPv4, IPv6, 6LoWPAN, Transport Layer (TCP, MPTCP, UDP, DCCP, SCTP)(TLS, DTLS) - Session Layer-HTTP, CoAP, XMPP, AMQP, MQTT

SERVICE LAYER PROTOCOLS & SECURITY

Service Layer -oneM2M, ETSI M2M, OMA, BBF - Security in IoT Protocols - MAC 802.15.4, 6LoWPAN, RPL, Application Layer

IOT IN CLOUD AND DATA ANALYTICS

Connecting IoT to cloud - Cloud Storage for IoT - Data Analytics for IoT - Software & Management Tools for IoT. CASE STUDIES: Various Real time applications of IoT- Home Automation – Environment – Energy – Agriculture – Industry - Health care applications

Theory: 45 **Tutorial: 0 Practical: 0** Project: 0 **Total: 45 Hours**

9 Hours


9 Hours

9 Hours

REFERENCES:

- 1. "The Internet of Things: Enabling Technologies, Platforms, and Use Cases", by Pethuru Raj and Anupama C. Raman (CRC Press)
- 2. "Internet of Things: A Hands-on Approach", by ArshdeepBahga and Vijay Madisetti (Universities Press)
- 3. Marco Schwartz, "Internet of Things with the Arduino Yun", Packt Publishing, 2014.
- Bernd Scholz-Reiter, Florian Michahelles, "Architecting the Internet of Things", ISBN 978-3- 642-19156-5 e-ISBN 978-3-642-19157-2, Springer
- 5. Daniel Minoli, "Building the Internet of Things with IPv6 and MIPv6: The Evolving World of M2M Communications", ISBN: 978-1-118- 47347-4, Willy Publications
- 6. Jan Holler, VlasiosTsiatsis, Catherine Mulligan, Stefan Avesand, StamatisKarnouskos, David Boyle, "From Machine-to-Machine to the Internet of Things: Introduction to a New Age of Intelligence", 1st Edition, Academic Press, 2014
- 7. Peter Waher, "Learning Internet of Things", PACKT publishing, BIRMINGHAM MUMBAI
- 8. https://onlinecourses.nptel.ac.in/noc17_cs22/course
- 9. https://www.coursera.org/specializations/internet-of-things
- 10. http://www.cse.wustl.edu/~jain/cse570-15/ftp/iot_prot/index.html

U18ITI6203 WEB TECHNOLOGY



COURSE OBJECTIVES:

- To create interactive web pages using HTML and JavaScript.
- To learn the importance of client side and server side technologies
- To develop client /server based applications using different technologies
- To learn the importance of web services

COURSE OUTCOMES :

After successful completion of this course, the students should be able to

- CO1 Understand and build dynamic and interactive web sites
- **CO2** Interpret the role of XML and AJAX in web applications
- **CO3** Develop applications using PHP and MySQL
- CO4 Develop interactive web applications using Node is and MongoDB
- CO5 Make use Java based technologies (JSP and Servlet) to develop applications.
- CO6 Develop Rest based web services

Pre-requisite: U18ITI3203 – OBJECT ORIENTED PROGRAMMING

	CO/PO Mapping (S/M/W indicates strength of correlation) S-Strong, M-Medium, W-Weak											PSO			
	Programme Outcomes(POs)														
COs	PO	PO	PO	PO	PO	PO	PO	PO	PO	PO	PO	PO	1	2	3
	1	2	3	4	5	6	7	8	9	10	11	12		2	3
CO1	M	Μ								Μ		М	M		
CO2	М	М											M		
CO3	S	S	М		М				М	М		М	Μ		
CO4	S	S	М		М				М	М		М	S	М	Μ
CO5	S	S								М		М	S	М	М
CO6	S	S								М		М	S	М	М

COURSE ASSESSMENT METHODS:

Direct

- 1. Continuous Assessment Test I, II (Theory component)
- 2. Assignment, Group Presentation (Theory component)
- 3. Pre/Post experiment Test/Viva(Lab component)
- 4. Model examination (Lab component)
- 5. End Semester Examination (Theory and Lab components)

Indirect

1. Course-end survey

THEORY COMPONENT CONTENTS

CLIENT SIDE TECHNOLOGIES

Introduction to HTML- Introduction to Cascading Style Sheets -Client-Side Programming: Introduction to JavaScript – Functions – Objects – Arrays – Built - in Objects – Using JSON to represent Objects-DOM - Event Handling.

CLIENT SIDE TECHNOLOGIES:XML, AJAX, ANGULAR JS 9 Hours

XML: Documents and Vocabularies -XML DTD-XML Schema-XSLT-XML parsers-AJAX: AJAX Framework.

Introduction to AngularJS - Features of AngularJS - Expressions and Data Biding - Working with Directives-Controllers-Filters-Modules-Forms

SERVER SIDE TECHNOLOGIES-PHP

PHP Basics-Arrays-Functions-Form handling with data- Pattern Matching ---Storing the data in DB

SERVER SIDE TECHNOLOGIES: Node is and MongoDB

Node js - Introduction - Advantages of Node JS -HTTP module - Building APIs using modules, events and packages.

MongoDb -- Introduction -- create database-Manipulating Mongo Db documents from Node.jsaccessing MongoDB from node.js.

WEBSERVICES

Servlet - JSP - Restful Based Web services: Architecture-java. API for Restful Based Web Services-Developing and consuming Restful based web services in Java - Introduction to enterprise beans-types-Lifecycle of enterprise beans

REFERENCES

- 1. Deitel&Deitel, et.al "Internet & World Wide Web How To Program", Pearson Education, Fifth Edition, 2011.
- 2. Marty Hall and Larry Brown "Core Servlets and Java Server Pages, Volume1", Prentice Hall Education, Second Edition, 2006.
- 3. Robert W. Sebesta, "Programming the World Wide Web", Eighth edition, Pearson pulications.2015.
- 4. Frank P.Coyle, "XML, Web Services and the Data Revolution", Addison-Wesley, 2002.
- 5. Brad Dayley, Brendan Dayley, Caleb Davley "Node.js, MongoDB and Angular Web Development", second edition, Addison Wesely, 2018.
- 6. Ken Williamson, "Learning AngularJS: A Guide to AngularJS Development", O'Reilly Medisa Inc., 2015
- 7. www.w3schools.com
- 8. https://nodejs.org/en/docs/guides/
- 9. https://www.tutorialspoint.com

LAB COMPONENTS:

List of Experiments:

- 1. To create a simple html file to demonstrate the use of different tags.
- 2. Client side scripts for validating web form controls and creating events using Java Script
- 3. Program using JSON and Javascript

9 Hours

9 Hours

- 4. Program using XML Schema
- 5. Program using XSLT/XSL and AJAX
- 6. Web application development using PHP
- 7. Web application development using JSP with JDBC
- 8. Creation of Restful based web services and consume it an application
- 9. Web application development using Node js and MongoDB
- 10.Creation of web enabled applications using Struts/Spring Framework

Theory: 0	Tutorial: 0	Practical: 30	Project: 0	Total hours: 30

U18ITI6304

BIG DATA ANALYTICS

L	Т	Р	J	С
3	0	0	2	4

COURSE OBJECTIVES:

- Understand the Big Data Platform and its use cases
- Provide an overview of Hadoop architecture
- Develop data analytics solutions using python

COURSE OUTCOMES:

After successful completion of this course, the students should be able to

CO1:Outline the big data technologies used for storage, analysis and manipulation of data

CO2: Explain Big Data eco system and its components

CO3: Analyze the Big Data stored in HDFS using Hadoop Map Reduce framework

CO4:Understand the Pig scripting and HBase architecture

CO5: Apply the Hive concepts, Hive Data types, loading and querying for Big Data

CO6: Explain the MongoDB architecture and its operations

Pre-requisites: U18ITI5201 – DATA MINING TECHNIQUES

	CO/PO Mapping												PSO		
(S/M/W indicates strength of correlation) S-Strong, M-Medium, W-Weak															
Programme Outcomes (POs)															
COs	PO	РО	РО	РО	PO	PO	PO	РО	PO	PO	PO	PO	1	2	3
	1	2	3	4	5	6	7	8	9	10	11	12			
CO 1	M								М				Μ		
CO 2	M				S							Μ	Μ		
CO 3	M	М		М	S	М	М					М	S		
CO 4	M								М				Μ		
CO 5	S		М	М	S	М						М	S		S
CO 6	S	М			М								Μ		

COURSE ASSESSMENT METHODS:

Direct

- 1. Continuous Assessment Test I, II (Theory component)
- 2. Assignment, Group Presentation (Theory component)
- 3. End Semester Examination (Theory)
- 4. Project report (Project Component)
- 5. Project Review and Presentation (Project Component)

Indirect

1. Course-end survey

THEORY COMPONENT CONTENTS

INTRODUCTION

Introduction to Big Data - Big Data Challenges - Big Data Architecture - Hadoop & its Features - Hadoop Ecosystem - Hadoop 2.x Core Components - Hadoop Storage: HDFS (Hadoop Distributed File System) - Hadoop Processing: MapReduce Framework - Different Hadoop Distributions

HADOOP COMPONENTS

9 Hours

Hadoop 2.x Cluster Architecture - Hadoop Cluster Modes -Common Hadoop Shell Commands - Hadoop 2.x Configuration Files - Single Node Cluster & Multi-Node Cluster set up -Basic Hadoop Administration - Traditional way vs MapReduce way - Why MapReduce - YARN Components - YARN Architecture - YARN MapReduce Application Execution Flow - YARN Workflow - Anatomy of MapReduce Program -Input Splits, Relation between Input Splits and HDFS Blocks – MapReduce: Combiner &Partitioner

PIG and HBase

Introduction to Apache Pig – MapReduce vs Pig - Pig Components & Pig Execution - Pig Data Types & Data Models in Pig - Pig Latin Programs - Shell and Utility Commands - Pig UDF & Pig Streaming - Testing Pig scripts with Punit - Aviation use-case in PIG

Apache HBase: Introduction to NoSQL Databases and HBase - HBase v/s RDBMS - HBase Components - HBase Architecture - HBase Run Modes - HBase Configuration - HBase Cluster Deployment

HIVE

Introduction to Apache Hive - Hive vs Pig - Hive Architecture and Components - Hive Metastore - Limitations of Hive - Comparison with Traditional Database - Hive Data Types and Data Models - Hive Partition - Hive Bucketing - Hive Tables (Managed Tables and External Tables) - Importing Data - Querying Data & Managing Outputs - Hive Script & Hive UDF

MONGODB

Introduction to MongoDB – Architecture – Schema Design and Modelling – CRUD operations - Integration of MongoDB with Hadoop and Data Migration MongoDB with Hadoop (MongoDB to Hive)

Theory: 45 Tutorial : 0	Practical : 0	Project : 0	Total hours:45
-------------------------	---------------	-------------	----------------

9 Hours

9 Hours

REFERENCES:

- 1. Tom White, "HADOOP: The definitive Guide", O Reilly 2012.
- 2. Chris Eaton, Dirk deroos et al., "Understanding Big Data", McGraw Hill, 2012.
- 3. Kyle Banker, Peter Bakkum, et al.," MongoDB in Action", Second Edition, Manning Publications, 2016
- 4. Boris lublinsky, Kevin t. Smith, Alexey Yakubovich, "Professional Hadoop Solutions", Wiley, ISBN: 9788126551071, 2015.
- 5. Wes McKinney, "Python for Data Analysis", O'Reilly Media.2012
- 6. Sebastian Raschka, "Python Machine Learning", Packpub.com, 2015

PROJECT COMPONENTS:

LIST OF PROJECTS

- 1. Twitter data sentimental analysis using Hive.
- 2. Health care Data Management using Apache Hadoop ecosystem
- 3. Stock Market Data Processing using Big Data.
- 4. Retail data analysis using Hadoop.
- 5. Climatic Data analysis using Hadoop.
- 6. Facebook data analysis using Hadoop and Hive.
- 7. Air line on time performance using Hadoop.

Theory: 0	Tutorial: 0	Practical:0	Project: 30	Total: 30 Hours

U18ITI7202

CLOUD COMPUTING

L	Т	Р	J	С
2	0	2	0	3

COURSE OBJECTIVES:

- To understand cloud computing challenges and services
- To acquire knowledge about various cloud tools
- To develop different optimization algorithm for cloud environment

COURSE OUTCOMES:

After Successful completion of this course, the students will be able to:

- CO1 Develop private cloud using tools
- CO2 Identify cloud service and its applications
- CO3 Illustrate functions of web service with cloud service
- **CO4** Apply virtualization concepts for real time problems
- CO5 Develop Economic based scheduling algorithm
- CO6 Create algorithm using different Queuing model

Pre-requisite: U18ITI4204-COMPUTER NETWORKS

				CO	/PO M	appin	g								
(S/N	(S/M/W indicates strength of correlation) S-Strong, M-Medium, W-Weak											PSO			
		Programme Outcomes(POs)													
COs	РО	РО	PO	PO	PO	PO	P	P	Р	Р	Р	PO	1	2	3
COS	1	2	3	4	5	6	0	0	0	0	0	12			
							7	8	9	10	11				
CO1	Μ	М			S							М	M		
CO2	Μ	М			S							М	M		
CO3	Μ	М			S							Μ	M		
CO4	Μ	М			S							Μ	M		
CO5	S	S			S							S	S		
CO6	S	S			S							S	S		

COURSE ASSESSMENT METHODS:

Direct

- 1. Continuous Assessment Test I, II (Theory component)
- 2. Assignment, Group Presentation (Theory component)
- 3. Pre/Post experiment Test/Viva(Lab component)
- 4. Model examination (Lab component)
- 5. End Semester Examination (Theory and Lab components

Indirect

1 Course Exit Survey

THEORY COMPONENT CONTENTS

CLOUD INTRODUCTION

Cloud Computing Fundamentals: Cloud Computing definition, Types of cloud, Cloud services: Benefits and challenges of cloud computing, Evolution of Cloud Computing, usage scenarios and Applications, Business models around Cloud – Major Players in Cloud Computing - Issues in Cloud - Eucalyptus - Nimbus - Open Nebula, CloudSim

CLOUD SERVICES AND FILE SYSTEM

Types of Cloud services: Software as a Service - Platform as a Service – Infrastructure as a Service - Database as a Service - Monitoring as a Service – Communication as services. Service providers- Google App Engine, Amazon EC2, Microsoft Azure, Sales force. Introduction to Map Reduce, GFS, HDFS, Hadoop Framework

COLLABORATING WITH CLOUD

Collaborating on Calendars, Schedules and Task Management – Collaborating on Event Management, Contact Management, Project Management – Collaborating on Word Processing, Databases – Storing and Sharing Files- Collaborating via Web-Based Communication Tools – Evaluating Web Mail Services – Collaborating via Social Networks – Collaborating via Blogs and Wikis

VIRTUALIZATION FOR CLOUD

Need for Virtualization – Pros and cons of Virtualization – Types of Virtualization – System Vm, Process VM, Virtual Machine monitor – Virtual machine properties - Interpretation an and binary translation, HLL VM - Hypervisors – Xen, KVM, VMWare, Virtual Box, Hyper-V

Theory: 30Tutorial: 0Practical: 0Project: 0Total: 30 Hours

LIST OF EXPERIMENTS

1.Study and compare various simulators in cloud computing.

2.Setup a Private Cloud Using Open Stack or Eucalyptus.

3. Develop Market oriented cloud computing model using Aneka toolkit

4.Compare energy conscious algorithm using green cloud simulator

5.Develop Economic based scheduling algorithm for cloud computing

6.Create algorithm using different Queuing model for cloud computing

REFERENCES

- 1. Bloor R., Kanfman M., Halper F. Judith Hurwitz —Cloud Computing for Dummies (Wiley India Edition),2010
- 2. John Rittinghouse& James Ransome, —Cloud Computing Implementation Management and Strategyl, CRC Press, 2010.
- 3. Antohy T Velte ,Cloud Computing : —A Practical Approach , McGraw Hill,2009
- 4. Michael Miller, Cloud Computing: —Web-Based Applications That Change the Way You Work and Collaborate Onlinel, Que Publishing, August 2008.
- 5. James E Smith, Ravi Nair, -Virtual Machinesl, Morgan Kaufmann Publishers, 2006.
- 6. http://cloud-standards.org/wiki/index.php?title=Main_Page

7 Hours

8 Hours

7 Hours

Theory:0

Tutorial: 0 Practical: 30

Project: 0

Total: 30 Hours

U18ITI7203

MACHINE LEARNING

L	Т	P	J	С
3	0	2	0	4

COURSE OBJECTIVES:

- To understand the need for machine learning for various problem solving
- To study the various supervised, semi-supervised and unsupervised learning algorithms in machine learning
- To understand the latest trends in machine learning
- To design appropriate machine learning algorithms for problem solving

COURSE OUTCOMES:

After Successful completion of this course, the students will be able to:

- CO1 Differentiate between supervised, unsupervised, semi-supervised machine learning approaches
- **CO2** Discuss the decision tree algorithm and identity and overcome the problem of overfitting
- CO3 Discuss and apply the back-propagation algorithm and genetic algorithms to various problems
- **CO4** Apply the Bayesian concepts to machine learning
- **CO5** Analyse and suggest appropriate machine learning approaches for various types of problems

Pre-requisite: U18ITI5201- DATA MINING TECHNIQUES

	CO/PO Mapping												PSO		
	(S/M/W indicates strength of correlation) S-Strong, M-Medium, W-Weak														
	Programme Outcomes(POs)														
COs	PO	PO	PO	PO	PO	PO	PO	PO	PO	PO	PO	PO	1	2	3
	1	2	3	4	5	6	7	8	9	10	11	12			
CO1	S	S											M		
CO2	M	М											Μ		
CO3	M	M	Μ										Μ		
CO4	M	М	М										Μ		
CO5	М	М	Μ	М	Μ				М			М	Μ	Μ	Μ

COURSE ASSESSMENT METHODS:

Direct

- 1. Continuous Assessment Test I, II (Theory component)
- 2. Assignment, Group Presentation (Theory component)
- 3. Pre/Post experiment Test/Viva(Lab component)
- 4. Model examination (Lab component)
- 5. End Semester Examination (Theory and Lab components)

Indirect

1. Course-end survey

THEORY COMPONENT CONTENTS

INTRODUCTION

Learning Problems – Perspectives and Issues – Concept Learning – Version Spaces and Candidate Eliminations – Inductive bias – Decision Tree learning – Representation – Algorithm – Heuristic Space Search.

NEURAL NETWORKS AND GENETIC ALGORITHMS

Neural Network Representation – Problems – Perceptrons – Multilayer Networks and Back Propagation Algorithms – Advanced Topics – Genetic Algorithms – Hypothesis Space Search – Genetic Programming – Models of Evaluation and Learning.

BAYESIAN AND COMPUTATIONAL LEARNING

Bayes Theorem – Concept Learning – Maximum Likelihood – Minimum Description Length Principle – Bayes Optimal Classifier – Gibbs Algorithm – Naïve Bayes Classifier – Bayesian Belief Network – EM Algorithm – Probability Learning – Sample Complexity – Finite and Infinite Hypothesis Spaces – Mistake Bound Model.

INSTANT BASED LEARNING

K- Nearest Neighbour Learning – Locally weighted Regression – Radial Basis Functions – Case Based Learning.

ADVANCED LEARNING

Learning Sets of Rules – Sequential Covering Algorithm – Learning Rule Set – First Order Rules – Sets of First Order Rules – Induction on Inverted Deduction – Inverting Resolution – Analytical Learning – Perfect Domain Theories – Explanation Base Learning – FOCL Algorithm – Reinforcement Learning – Task – Q-Learning – Temporal Difference Learning

Theory: 45Tutorial: 0Practical:0Project: 0Total: 45 Hours

REFERENCES:

- 1. Tom M. Mitchell, —Machine Learning, McGraw-Hill Education (India) Private Limited, 2013.
- 2. EthemAlpaydin, —Introduction to Machine Learning (Adaptive Computation and Machine Learning), The MIT Press 2004.
- 3. Stephen Marsland, —Machine Learning: An Algorithmic Perspective, CRC Press, 2009.
- 4. Kevin P. Murphy, Machine Learning A Probabilistic Perspective, The MIT Press, 2012
- 5. Jason Bell, —Machine learning Hands on for Developers and Technical Professionals, First Edition, Wiley, 2014
- 6. Peter Flach, —Machine Learning: The Art and Science of Algorithms that Make Sense of Data, First Edition, Cambridge University Press, 2012.

LAB COMPONENT:

List of Projects:

1. Supervised and Unsupervised learning

9 Hours

9 Hours

9 Hours

9 Hours

2.Social Media Analysis3.Sentimental Analysis4.Recommender Systems5.Prediction algorithms

	Theory: 0	Tutorial: 0	Practical: 30	
--	-----------	-------------	---------------	--

Project: 0

Total: 30 Hours

PROJECT WORK(PW)

U18ITP7704	PROJECT PHASE I	L	Т	Р	J	C
		0	0	0	6	3

Course Outcomes

After successful completion of this course, the students should be able to

- CO1: Formulate an experimental design to solve complex engineering & Social problems.
- CO2: Develop skills for independent &team oriented research
- CO3: Analyze, evaluate, interpret and justify an experimental data

CO4: Write a dissertation report.

Pre-requisite: All the courses

	CO/PO Mapping (S/M/W indicates strength of correlation) S-Strong, M-Medium, W-Weak													PSO)
	Programme Outcomes(POs)														
COs	PO 1	PO 2	PO 3	PO 4	PO 5	PO 6	PO 7	PO 8	PO 9	PO 10	PO 11	PO 12	1	2	3
CO1	S	S	S	M								S	S		
CO2										S				S	S
CO3				S	S								S		
CO4								S		S			S		

Course Assessment methods

Dir	rect
1.	Project Review
2.	End Semester Viva Voce Examination
	lirect
Ind	

U18ITP8701	PROJECT PHASE II	L	Т	Р	J	C
		0	0	0	24	12

Course Outcomes

After successful completion of this course, the students should be able to	Π
CO1: Formulate an experimental design to solve complex engineering & Social problems.	
CO2: Develop skills for independent &team oriented research	
CO3: Analyze, evaluate, interpret and justify an experimental data	

CO4: Write a dissertation report.

Pre-requisite: All the courses

	CO/PO Mapping (S/M/W indicates strength of correlation) S-Strong, M-Medium, W-Weak)
	Programme Outcomes(POs)														
COs	PO PO PO PO PO PO 7 PO PO 10 PO 11 PO 12													2	3
	1	2	3	4	5	6		8	9						
CO1	S	S	S	S								S	S		
CO2										S				S	S
CO3				S	S								S		
CO4								S		S			S		

Course Assessment methods

Dire	ct
1	Project Review
2	2 End Semester Viva Voce Examination
Indi	rect
1	Course Exit Survey

Professional Elective (PE)

EXTENDED REALITY

L	Τ	Р	J	C
2	0	0	2	3

COURSE OUTCOMES

After successful completion of this course, the students should be able to

CO1: Understand the foundational knowledge of 3D modeling and apply on a real time scenario in creating object and environment[K3].

CO2: Design and analyse the usage of Game objects and Assets using Physics and Lights[K4].

CO3: Apply Navigations, Particle systems and audio develop simple games[K3].

Pre-requisite: U18ITI3203- Object Oriented Programming

	CO/PO MAPPING														CO/PSO			
	((S/M/W	indicat	tes strei	ngth of	correla	tion) S-	Strong	, M-Me	dium, V	W-Wea	k	Mapping					
COs	PRO	PROGRAMME OUTCOMES (POs)												PSO				
	POPOPOPOPOPOPOPOPOPOPOPOPOPOPOPOPOPO										PS	PS	PS					
	1	2	3	4	5	6	7	8	9	10	11	12	01	02	03			
CO1	S		S		S							М						
CO2	М	S	S				М	М							S			
CO3			М	S		S		М	S	S	W		S		S			

THEORY COMPONENT CONTENT BUILDING BLOCKS (6 Hours)

3D space- 3D objects- viewports and cPlane basics- selecting objects- solid object creationoutputting images- Boolean modeling and figured space- object snaps and transforms-Boolean modeling- Clipping plane.

OBJECT AND SURFACE MODELING

Profile modeling – surface- cPlane- revolve- object modeling- project and pull- curves from objects- trimming surfaces- surface modeling – lofting- surface filleting and blending-surface from edge curves- patch surfaces.

GAME OBJECTS AND ASSETS

Native Game Objects - Manipulating Game Objects - Components in the Game engine – Fundamentals working concept - Materials- Defining the Role of the Prefab - Textures: UV Mapping and Texturing Techniques - Discovering the Standard Shader.

IMPLEMENTATION OF ASSETS WITH PHYSICS AND LIGHTING(6 Hours)Creating Hierarchies - Using Empty Game Objects as Pivots -Understanding the PhysicsSystem - Rigid body Components - Colliders - Scripting Collision Events - Lighting inGames-Analyzing the Different Lights and Properties.Collision Events - Colliders - Colliders - Colliders - Collision Events - Lighting in

NAVIGATION AND ANIMATIONS

Animation in Game Development - Creating Animation in the Editor-Refining Animation-NavMesh - NavMesh Agent - NavMesh Obstacle-Creating the Player Controller Game Object- Particles in Video Games-Analyzing Existing Particle Effects-Audio in Game Development - Audio Effects.

(6 Hours)

(6 Hours)

(6 Hours)

PROJECT:

Projects involving 3D modeling using Blender and design simple games with effective audio, light, animation and appropriate understanding of physics in Real time environment.

Theory: 30	Tutorial: 0	Practical: 0	Project: 30	Total: 60 Hours

REFERENCES

- 1. "The Ultimate Guide to Game Development with Unity" by Unity Technologies, 2023.
- 2. The Art of Game Design: A Book Of Lenses, THIRD EDITION, Jesse Schell, CRC Press; 3rd edition, 2019.
- 3. Paris Buttfield-Addison, Jon Manning, Tim Nugent, "Unity Game Development Cookbook", O'Reilly Media, Inc. 2019.
- 4. 3D Modeling for Beginners: Learn Everything You Need to Know About 3d Modeling!, Danan Thilakanathan,2016.

ONLINE LEARNING MATERIALS

- 1. https://www.coursera.org/learn/introduction-to-3d-modeling
- 2. https://www.coursera.org/specializations/game-design-and-development
- 3. https://www.coursera.org/learn/game-design
- 4. <u>Control physics with C# in Unity (coursera.org)</u>
- 5. <u>Create basic behavior with C# in Unity (coursera.org)</u>
- 6. The Complete Guide to 3D Modeling with Blender | Udemy

U18CSE0315 AUGMENTED REALITY AND VIRTUAL REALITY APPLICATION DEVELOPMENT

L	Т	Р	J	C
2	0	0	2	3

COURSE OUTCOMES

After successful completion of this course, the students should be able to

- **CO1:** Attain a foundational understanding and difference of Augmented and Virtual reality technologies[K3].
- CO2: Develop skills in placing assets, managing scale, addressing occlusion, and implementing realistic lighting in AR and VR projects. [K6]
- **CO3:** Apply AR and VR in practical scenarios and conducting AR/VR based visualization case studies for product development. [K3]

Pre-requisite: U18ITI3203- Object Oriented Programming

		(S/M/	W indic	ates str	-	O/PO I f correla		. –	, M-Me	edium, W	/-Weak		CO/PSO Mapping			
COs	PRO	PROGRAMME OUTCOMES (POs)												PSOs		
	PO 1	PO 2	PO 3	PO 4	PO 5	PO 6	PO 7	PO 8	PO 9	PO1 0	PO1 1	PO 12	PSO1	PSO 2	PSO 3	
CO1	S		М		S							М	S			
CO2	М	М	S	S			М	М							М	
CO3			S	S		S		М	S	S	W				S	

THEORY COMPONENT CONTENT

AUGMENTED AND VIRTUAL REALITY BASICS

(8 Hours)

(8 Hours)

Introduction to Augmented Reality -MAR Market, Actors, and Value Chain - Application vs. Browser -MAR System Architecture- Difference between AR and VR, Challenges with AR, AR systems and functionality, Augmented reality methods, visualization techniques for augmented reality, enhancing interactivity in AR environments, evaluating AR systems.

Virtual Reality and Virtual Environment: Introduction, Computer graphics, Real time computer graphics, Flight Simulation, Virtual environment requirement, benefits of virtual reality, Historical development of VR, Scientific Landmark.

AR AND VR TECHNOLOGIES

Placing and positioning assets - Scale and size of assets - Occlusion -Lighting for increased realism - Solid augmented assets - context awareness - tracking in AR - outside-in tracking - motion tracking - environmental understanding - feature points - plane finding - light estimation - anchors - interface issues and lack of UI metaphors -technical constraints - 3D barriers - computer vision limitations -constraints of occlusion and shading.

Levels of Immersion in VR Systems - Sensorimotor Contingency -Sensorimotor Contingency in VR - Introduction to the Three Illusions: Place Illusion (PI), Plausibility Illusion (Psi) -Necessary Conditions for Psi - Break of Presence - Presence, Immersion, PI, and Psi - The Pinocchio Illusion - The Rubber Hand Illusion - Psychological Effects of Embodiment Illusion - Visual-Tactile and Visual-Motor Synchrony.

AR CORE

(7 Hours)

Android OS - limitations of low light conditions on AR on mobile -simple surfaces challenge AR – user flow - working with tech limitations - preparing your tools - design draft. surface detection and creating plane - user interaction - placing with anchor points - occlusion between virtual assets - light estimation - virtual light to real light - multiplane detection and spatial mapping - processing needs in mobile AR - breaking immersion - framing as a creative device.

VR SYSTEMS AND HARDWARES

The Virtual world space-positioning the virtual observer- perspective projection, human vision, stereo perspective projection, 3D clipping, Colour theory. Illumination models-Reflection models- Shading algorithms, Radiosity, Hidden Surface Removal- Realism - Stereographic image. VR Hardware- sensor hardware, Head-coupled displays, Acoustic hardware.

PROJECT

30 Hours

(7 Hours)

To Design and Integration of 3D Spatial audio and sound effects to the objects developed and exploring creative possibilities with AR Core, implement AR/VR navigation system (UX), AR/VR interaction system (UX), Applying AR/VR technologies in real time applications.

Theory: 30 Tutorial: 0 Practical: 0	Project: 30	Total: 60 Hours	
-------------------------------------	-------------	-----------------	--

REFERENCES

- 1. Linowes, J., &Babilinski, K. (2017). Augmented Reality for Developers: Build Practical Augmented Reality Applications with Unity, ARCore, ARKit, and Vuforia. Packt Publishing Ltd.
- 2. XR Development with Unity-A beginner's guide to creating virtual, augmented, and mixed reality experiences using Unity by Anna Braun, Raffael Rizzo(2022).
- 3. Mastering Augmented Reality: A Comprehensive Guide to Learn Augmented Reality by by Cybellium Ltd, Kris Hermans (2023)
- 4. Peddie, J. (2017). Augmented Reality: where we will all live. Springer.
- 5. Ong, S. (2017). Beginning windows mixed reality programming. Berkeley, CA: Apress. Doi, 10, 978-1.
- 6. "The VR Book: Human-Centered Design for Virtual Reality (ACM Books)"by Jason Jerald (2015).

ONLINE LEARNING MATERIALS

- 1. <u>https://www.coursera.org/learn/ar |Coursera</u>
- 2. <u>https://www.coursera.org/professional-certificates/meta-ar-developer</u> |Coursera
- 3. <u>https://www.coursera.org/specializations/extended-reality-for-everybody</u>/Coursera
- 4. https://www.coursera.org/specializations/virtual-reality
- 5. <u>https://www.coursera.org/learn/introduction-virtual-reality</u>
- 6. https://www.coursera.org/learn/making-virtual-reality-game
- 7. <u>https://www.coursera.org/learn/3d-models-virtual-reality</u>
- 8. https://www.coursera.org/learn/intro-augmented-virtual-mixed-extended-reality-technologies-applications-issues

U18CSE0016 ADVANCED METAVERSE TECHNOLOGIES

ES	L	Т	Р	J	C
	3	0	0	0	3

COURSE OUTCOMES

After successful completion of this course, the students should be able to

CO1: Acquire knowledge to differentiate various Extended reality technologies in Metaverse.

CO2: Apply Metaverse Experiences with depth understanding on devices and interoperability.

CO3: Analyze Metaverse in various application domains.

CO4: Develop the Metaverse environment with the integration of other technologies.

Pre-requisite: NIL

						PO N							CO/I	CO/PSO			
	(S/I	(S/M/W indicates strength of correlation) S-Strong, M-Medium, W-Weak													Mapping		
COs	PRO	PROGRAMME OUTCOMES (POs)												SOs			
	PO													PS	PS		
	1	$\begin{array}{c ccccccccccccccccccccccccccccccccccc$										12	01	02	03		
CO1	S		М									М					
CO2	M	М	S	S			М	М				S	М	М	Μ		
CO3		S S M S M															
CO4	S		S			S		М	S	S	W		М		S		

THEORY COMPONENT CONTENT

THE FOUNDATION OF XR & METAVERSE

The Brain Science behind VR - Understanding Augmented Reality (AR), Virtual Reality (VR), Mixed Reality (MR), Web XR - Differences & Similarities of VR/AR/MR-XR in Metaverse.

EXPERIENCE WITH METAVERSE

Metaverse-Experiences in metaverse-Avatars in metaverse-Interoperability in the metaverseconnections and communications-Devices to access the metaverse.

APPLICATIONS OF METAVERSE

Educational potential in metaverse-Learning in the metaverse-Health and architecture in metaverse-Arts, entertainment, and sports in the metaverse-Building a safe metaverse.

TECHNOLOGIES IN METAVERSE

Web 3.0-Artificial Intelligence (AI) in Metaverse- Cyber Security aspects / How safe is Metaverse - Blockchain, NFT (non-fungible token) and crypto currency -Metaverse and NFTs - Metaverse Use Cases - Top Metaverse platforms - Current Challenges in Mass adoption of XR - Impact of 5G in XR - Role of Microsoft, Apple and Facebook in Metaverse

INTERACTING IN METAVERSE

On-premise/Local hosting - Cloud Hosting & Streaming services - Distribution via Application Stores - Understanding UI & UX Design Essentials for AR/VR - Types of Navigation - Types of interaction (Understanding Hand controllers, gesture, gaze and voice

(8 Hours) hitecture in

(11 Hours)

(7 Hours)

(8 Hours)

(11 Hours)

controls) - Avatar implementations in VR (Torso/Full body) - AR/VR/Metaverse 3D Assets creation Tools Overview - 3D assets creation for VR/AR (Native polygonal modeling, Converting CAD models, 3D Scanning, Photogrammetry)

Theory:45 Tutorial:0 Practical:	0 Project:0	Total: 45 Hours
---------------------------------	-------------	-----------------

REFERENCES

- 1. "The Metaverse: And How it Will Revolutionize Everything" by Matthew Ball. published in 2022.
- 2. Metaverse for Beginners: The Ultimate Guide to Understanding and Investing in Web 3.0, NFTs, Crypto Gaming, and Virtual Reality by Donn Newman in 2022
- 3. The Fourth Transformation: How Augmented Reality & Artificial Intelligence Will Change Everything by Robert Scoble, Shel Israel published in 2016

ONLINE LEARNING MATERIALS

- 1. https://www.coursera.org/learn/what-is-the-metaversel Coursera
- 2. Metaverse Web 3.0 and DeFi: A Fintech Masterclass | Udemy

L	Т	Р	J	С
2	0	2	0	3

COURSE OUTCOMES

After successful completion of this course, the students should be able to

CO1: Develop a solid understanding of game programming by writing and executing basic scripts, and implementing Object Oriented Programming concepts.

CO2: Implement game mechanics and interactions, including player controls, physics, and scoring systems.

CO3: Design and script user-friendly UI elements and menus, handling user input and events effectively, by creating an interactive game interface.

CO4: Apply advanced programming techniques, including AI behaviors, serialization, and coroutines, to develop complex gameplay systems

COs		CO/PO MAPPING (S/M/W indicates strength of correlation) S-Strong, M-Medium, W-Weak PROGRAMME OUTCOMES (POs)													CO/PSO Mapping PSOs of IT		
	PO 1	PO 2	PO 3	PO 4	PO 5	PO 6	PO 7	PO 8	PO 9	PO 10	PO 11	PO 12	PS O1	PS O2	PS O3		
CO1	S											М					
CO2	S		М									S		S			
CO3	S		М	S				М				S		S			
CO4	S			S				М		М		S		S			

Pre-requisite: U18CSI3202/ Object Oriented Programming

THEORY COMPONENT CONTENT

OVERVIEW OF C# PROGRAMMING LANGUAGE

6 HOURS

Introduction to the Game Editor and C# scripting environment, Setting up editor for C# development, Basic syntax and data types in C# ,Writing and executing simple scripts ,OOPS concepts, Implementing OOP concepts, Design patterns and best practices in C# programming.

SCRIPTING GAME MECHANICS AND INTERACTIONS 6 HOURS

Implementing player controls and character movement, Collision detection and physics interactions, Handling user input for game interactions, Scripting game mechanics such as

scoring, health and inventory systems, Debugging and optimizing scripts for better performance.

SCRIPTING UI ELEMENTS AND MENUS

Introduction to UI system, Scripting UI elements such as buttons, text fields, and sliders, Creating interactive menus and user interfaces, Handling UI events and user input, Designing and implementing user-friendly UI for games.

ADVANCED C# PROGRAMMING TECHNIQUES 6 HOURS

Delegates, events, and lambda expressions in C#, Exception handling and error management, Working with collections and LINQ queries, Serialization and data persistence, Introduction to coroutines and asynchronous programming.

SCRIPTING GAMEPLAY SYSTEMS AND AI

Implementing AI behaviours using finite state machines and behaviour trees, Scripting gameplay systems for enemy behaviour, pathfinding, and decision-making, Creating dynamic and interactive game environments, Integrating audio, animations, and visual effects with C# scripts, Testing, debugging, and optimizing gameplay scripts

LAB CONTENTS:

- 1. Basic Script Setup and Syntax
- 2. Understanding Unity's Component System
- 3. Basic Player Movement
- 4. Understanding and Using Collections
- 5. Creating and Managing GameObjects
- 6. Handling Collisions and Triggers
- 7. Scriptable Objects for Data Management.
- 8. Advanced Player Interaction
- 9. Physics and Forces
- 10. Final Project: Integrating All Concepts

Theory: 30	Tutorial: 0	Practical: 30	Project:	Total: 60 Hours

REFERENCES

- 1. Joe Hocking ,"Unity in Action: Multiplatform Game Development in C#", Manning Publications 2018.
- 2. Simon Jackson, "Mastering Unity 2D Game Development", Packt Publishing, 2014
- 3. Paris Buttfield-Addison, Jon Manning, and Tim Nugent," Unity Game Development Cookbook: Essentials for Every Game", O'Reilly Media, 2019.

6 HOURS

30 Hours

6 HOURS

4. Harrison Ferrone," Learning C# by Developing Games with Unity", Packt Publishing, 2018.

ONLINE LEARNING MATERIALS

- 1. https://learn.unity.com/
- 2. https://community.unity.com/

IOT, EDGE AND UAV

L	Т	P	J	С
2	0	2	0	3

COURSE OUTCOMES

After successful completion of this course, the students should be able to

- CO1: Identify the internal architecture and programming of an embedded processor. [K3]
- CO2: Utilize the basic architecture of Internet of Things based Devices [K3]
- **CO3:** Make use of hardware platforms and AI Enabled Boards for application development. [K3]
- **CO4:** Choose the software platforms to process the IoT Data.[K3]
- **CO5:** Build an embedded and IoT Solution for real world scenarios[K5]

Pre-requisite : U18ITI2201- Digital Logic and Microprocessor

					CC)/PO N	IAPPI	NG					CO/I	CO/PSO			
	(5	(S/M/W indicates strength of correlation) S-Strong, M-Medium, W-Weak													Mapping		
COs	PRO	ROGRAMME OUTCOMES (POs)												Os			
	PO	PO PS PS PS															
	1	2	3	4	5	6	7	8	9	10	11	12	01	02	03		
CO1	S	S		S	M								S	M			
CO2	S		S										S				
CO3	S	Μ	M	M									S				
CO4	S	S S M M S S															
CO5	S	S		Μ	Μ	S			Μ				М		S		

THEORY COMPONENT CONTENTS

EMBEDDED AND MICROCONTROLLER CONCEPTS

7 Hours

Introduction to embedded processors-Categories of embedded processors-Architecture-Introduction to PIC microcontrollers, architecture and memory organization, registers, I/O ports, interrupts, timer, instruction sets, Embedded Communication Protocols – UART, USART,I2C, SPI, Modbus-Introduction to Real-Time Operating Systems (RTOS)- RTOS Architecture: Layered Architecture of an RTOS -Kernel Components and Their Functions-Real-Time Operating System Services

INTERNET OF THINGS

Introduction to Internet of Things (IoT), Functional Characteristics, IoT building blocks - Architecture and working - Elements of an IoT ecosystem-IOT Application Development Cycle-Technology drivers, Business drivers, Trends and implications -Recent Trends in the Adoption of IoT, Role of cloud in IoT. IoT Enabling Technologies

HARDWARE PLATFORMS FOR IOT

Development Boards -Arduino, Raspberry Pi, ESP8266, AI Enabled Boards (Jetson Boards for IoT development), Sensors and actuators -Types-Functions, and applications: Gateways-connectivity options for Short range/Long range Communication- IoT device communication protocols Overview.

SOFTWARE DEVELOPMENT FOR IOT

6 Hours

5 Hours

IDEs for IoT prototyping- Arduino Programming - Arduino functions- Interfacing with sensors and actuators-Libraries -Input/Output From Pins - Raspberry Pi platform - Environmental -Programming and interfacing with basic hardware components. Open Platforms- Platforms Overview- IBM Watson IoT—Bluemix, Eclipse IoT, AWS IoT, Microsoft Azure IoT Suite, Google Cloud IoT

APPLICATION DEVELOPMENT

Development of IoT Applications - Cloud platforms for IoT, Cloud data logging and monitoring, Interfacing with web services.

IOT Prototyping - Home Automation -Smart Agriculture - Smart Cities - Smart Healthcare.

LAB CONTENTS:

Hours

To understand the IoT tools and Platforms. Build a basic home automation system. IoT solution for agriculture, IoT-based smart parking system, Smart Cities - Smart Waste Management, Smart Street Lights, Healthcare - Baby Monitoring. Sample Experiment:

- 1. Embedded C Programming and Interfacing with various peripherals
- 2. Integration of Actuators with node MCU (Servo motor/Relay).
- 3. Capture Image with node MCU.
- 4. Explore different communication methods with IoT devices (Zigbee, GSM, Bluetooth).
- 5. Make use of cloud platform to log the data.
- 6. Build a basic home automation system using IoT devices.
- 7. Develop an IoT solution for agriculture.
- 8. Design an IoT-based smart parking system.

Theory: 30 Tu	utorial: 0 🔡	Practical: 30	Project: 0	Total: 60 Hours
---------------	--------------	---------------	------------	-----------------

REFERENCES:

- 1. Perry Xiao, Designing Embedded Systems and the Internet of Things (IoT) with the ARM mbed, 1119363993, Wiley, First Edition, 2018.
- 2. Robert Barton, Patrick Grossetete, David Hanes, Jerome Henry, Gonzalo Salgueiro, "IoT Fundamentals: Networking Technologies, Protocols, and Use Cases for the Internet of Things", CISCO Press, 2017.
- 3. Raj Kamal , "Internet of Things: Architecture and Design", McGraw Hill.2nd edition June 2022.
- 4. Arduino Programming in 24 hours, Richard Blum, 1st Edition, ISBN: 978-0672337123, Sams Tech Yourself Publishing.2014
- 5. Adrian Mcewen, Hakin Cassimally, "Designing The Internet of Things", First Edition, Wiley, 2014

ONLINE COURSES:

1. <u>https://onlinecourses.nptel.ac.in/noc22_cs53/preview</u>

30

<u>2. https://www.coursera.org/learn/iot-wireless-cloud-computing</u>
<u>3. https://www.udemy.com/course/complete-guide-to-build-iot-things-from-scratch-to-</u> market/

U18CSE0318

L	Т	Р	J	С
2	0	0	2	3

COURSE OUTCOMES

After successful completion of this course, the students should be able to

- **CO1:** Choose relevant IoT reference architecture for providing a standardized framework for design and implementation of solutions. [K3]
- **CO2:** Design and implement IoT systems by selecting appropriate communication protocols to enable seamless data exchange between devices [K3]
- **CO3:** Demonstrate proficiency in managing and processing IoT data for real time scenarios. [K3]
- **CO4:** Articulate the issues and challenges involved in integration of large scale IoT system. [K3].

Pre-requisite: U18ITI2201- Digital Logic and Microprocessor

					CO	D/PO M	IAPPI	NG					CO/PSO			
		(S/M/W indicates strength of correlation) S-Strong, M-Medium, W-Weak													Mapping	
COs	PRO	PROGRAMME OUTCOMES (POs)												SOs of CSE		
	PO1												PSO 1	PSO	PSO 3	
CO1	G	G								0	1	2	I C	2	5	
CO1	S	3											2			
CO2	S	S												S	М	
CO3		S S M M S														
CO4		S	S		М					М		М	S		М	

THEORY COMPONENT CONTENTS IOT ARCHITECTURE

Types of IOT Architecture - Three-Tier IoT Architecture, Five-Tier IoT Architecture, Hierarchical IoT Architecture - Mesh IoT Architecture, Microservices IoT Architecture, Serverless IoT Architecture

IOT PROTOCOLS

Application Layer Protocols-MQTT, CoAP, HTTP, AMQP. Network Layer Protocol-IPv6, 6LoWPAN, RPL. Data Link Layer Protocols-ZigBee, BLE. Physical Layer Technologies-RFID-LoRa

DATA MANAGEMENT AND PROCESSING

Data Management -Data Ingestion-Edge and Fog Computing in Large-Scale IoT-Big Data Technologies for IoT-IoT Analytics

INTEGRATION AND STANDARDS

IoT Network Topologies- Scalability, reliability, and latency requirements-IoT Middleware-Interoperability and Standards -API Design for IoT Integration -Case Studies and Industry Practices

INTEGRATING LARGE-SCALE IOT SYSTEMS

Overview of Large-Scale IoT Systems-Challenges and Opportunities, Architectural Considerations-Scalable IoT Architectures-Distributed Systems and Microservices- IoT Security- Case Studies- Use cases in Industrial IoT.

6 Hours

6 Hours

6 Hours Γ-Big Da

6 Hours

PROJECT COMPONENT:

30 Hours

Design and develop prototypes by applying suitable architecture models and protocols in scenarios like cloud-based smart facility management, healthcare, environment monitoring systems, etc.

Theory: 30	Tutorial: 0	Practical: 0	Project: 30	Total: 60 Hours
------------	-------------	--------------	-------------	-----------------

REFERENCES :

- 1. Cirani, S., Ferrari, G., Picone, M., & Veltri, L., "Internet of Things Architectures, Protocols and Standards", Wiley, 2018.
- Höller, J., Tsiatsis, V., Mulligan, C., Karnouskos, S., Avesand, S., & Boyle, D., " From Machine-to-Machine to the Internet of Things: Introduction to a New Age of Intelligence", Springer, 2019.
- Gravina, R. (Ed.), Palau, C. E. (Ed.), Manso, M. (Ed.), Liotta, A. (Ed.), Fortino, G. (Ed.), "Integration, Interconnection, and Interoperability of IoT Systems (Internet of Things)", Springer, 2018.
- 4. Hanes, D., Salgueiro, G., Grossetete, P., Barton, R., Henry, J., "IoT Fundamentals: Networking Technologies, Protocols, and Use Cases for the Internet of Things", Cisco Press,2017.

ONLINE COURSES :

- 1. <u>https://www.coursera.org/programs/coursera-for-campus-faculty-ovg1y/learn/m2m-iot-interface-design-embedded-systems?source=search</u>
- 2. <u>https://www.coursera.org/programs/coursera-for-campus-faculty-ovg1y/learn/iot-networking?source=search</u>
- 3. <u>https://www.coursera.org/programs/coursera-for-campus-faculty-ovg1y/learn/iot-</u> systems-and-industrial-automation-course-1?source=search
- 4. <u>https://www.coursera.org/learn/advanced-iot-systems-and-industrial-applications-</u> <u>course-3</u>
- 5. <u>https://onlinecourses.nptel.ac.in/noc22_cs53/preview</u>

L	Т	Р	J	С
2	0	2	0	3

COURSE OUTCOMES

After successful completion of this course, the students should be able to

- **CO1:** Apply the concept of IoT for application development [K3]
- **CO2:** Build context-aware and gestural interfaces for IoT applications[K3]
- **CO3:** Construct prototype using wireframes for different device interfaces[K3]
- **CO4:** Make use of different testing strategies for IoT applications[K3]
- **CO5:** Develop an appropriate deployment architecture for an IoT project[K3]

Pre-requisite: U18ITI2201- Digital Logic and Microprocessor

	CO/PO MAPPING (S/M/W indicates strength of correlation) S-Strong, M-Medium, W-Weak										CO/PSO Mapping				
COs	PRO	PROGRAMME OUTCOMES (POs)										PSOs			
	PO1	PO2	PO3	PO4	PO5	PO6	PO7	PO8	PO9	PO1 0	PO1 1	PO1 2	PSO 1	PSO 2	PSO 3
CO1	S		Μ		S								S		
CO2	S		Μ											М	
CO3	S	S			M				М						М
CO4	S			S				М						М	
CO5	S		S				S						S		

THEORY COMPONENT CONTENTS

INTRODUCTION

Overview of IOT Application Development - UI/UX Considerations -Feasibility Study-Architecture and Design- User Interface for Device Management - Testing and Quality Assurance-Deployment- Monitoring and Optimization- End-of-Life Planning.

USER INTERFACE DESIGN

User-centered design principles- Device Control Interfaces- Multi-Device Interaction - Responsive Design for Various Screens -Navigation design- Voice and Natural Language Interfaces-Grid systems and layout-Typography in UI design-Color theory and its application-Creating effective user flows- Error Handling and Feedback- Context-Aware Interfaces- Gestural Interfaces.

PROTOTYPING AND WIRE FRAMING

Prototyping tools-Types of Prototypes- key elements of wireframes-creating basic wireframes-Device Interface Prototyping- Sensor Data Visualization- Interaction Flows- Mobile and Web Application Wire framing- Voice and Gesture Interaction Prototypes- Edge Computing Integration- Error Handling and Feedback Prototypes- Remote Monitoring Interfaces.

IOT TESTING

Challenges -Unit Testing for IoT Components- Integration Testing for IoT Device -Security Testing for IoT Devices and networks- End to End Testing - Automation Framework and Tools - Metrics of Performance testing- Device and Power Management

APPLICATION DEPLOYMENT

IoT Deployment Strategies and Project Planning-Deployment Considerations- Challenges and

5 Hours

7 Hours

6 Hours

6 Hours

Risks -Deployment Architecture-Configure and set up edge devices - Cloud Platform - Connectivity and Communication-Data Handling and Storage-Deployment Testing-Monitoring and Management.

LAB COMPONENT

Create a real-time IoT application by integrating UI/UX design tools (Sketch, Figma). Utilize wireframing techniques to prototype and visualize the IoT application's layout and operations. Deploy the IoT project to make it operational and accessible by users.

Sample Experiments:

- 1. Set up a basic IoT ecosystem with microcontrollers and sensors.
- 2. Simulate a small-scale smart factory using IoT devices
- 3. Develop prototypes for Smart City applications such as Smart Street Lights or Smart Waste Management.
- 4. Design a user interface that adjusts to various screen sizes.
- 5. Implement responsive design using CSS and HTML
- 6. Use tools like InVision or Marvel to create interactive prototypes for an IoT application
- 7. Design wireframes for the user interfaces of specific IoT applications (e.g., Smart Home Control).

Theory: 30	Tutorial: 0	Practical: 30	Project: 0	Total: 60 Hours
------------	-------------	---------------	------------	-----------------

REFERENCES

- 1. "Building the Internet of Things: Implement New Business Models, Disrupt Competitors, Transform Your Industry" by Maciej Kranz, ISBN: 978-1-119-28568-7, 2016.
- 2. "Prototyping: A Practitioner's Guide" by Todd Zaki Warfel,2009.
- 3. Designing in Figma: The Complete Guide to Designing with Reusable Components and Styles in Figma , Eugene Fedorenko, 2020
- 4. "Designing Connected Products: UX for the Consumer Internet of Things" by Claire Rowland, Elizabeth Goodman, Martin Charlier, and Ann Light, 2015
- 5. "IOT Deployment Handbook: A practical Guide to Implementing Successful IOT Projects" By Richard G. Brown, 2022

Online Course Links:

- 1. <u>https://www.coursera.org/programs/coursera-for-campus-faculty-vg1y/learn/iot?source=search</u>
- 2. <u>https://www.coursera.org/programs/coursera-for-campus-faculty-ovg1y/specializations/interaction-design?source=search</u>
- 3. https://www.udacity.com/course/ux-design-for-mobile-developers--ud849
- 4. <u>https://www.coursera.org/programs/coursera-for-campus-faculty-ovg1y/learn/prototyping-design?source=search</u>
- 5. <u>https://www.coursera.org/programs/coursera-for-campus-faculty-ovg1y/learn/iot-</u> systems-and-industrial-automation-course-1?source=search
- 6. <u>https://www.udemy.com/course/master-the-secrets-of-figma-a-complete-beginners-course/</u>

COURSE OUTCOMES

L	Τ	Р	J	С
2	0	2	0	3

After successful completion of this course, the students should be able to

CO1: Make use of 3D printing technologies and realize the applications[K3]

- **CO2:** Identify 3D printing process chain in additive manufacturing.[K3].
- **CO3:** Develop proficiency in using 3D modelling software.[K3]
- **CO4:** Demonstrate problem-solving skills by identifying and addressing common 3D printing issues [K3]
- CO5: Apply the concepts of advanced 3D printing techniques to develop applications [K3]

Pre-requisite: NIL

		CO/PO MAPPING										CO/F	SO		
		(S/M/W indicates strength of correlation) S-Strong, M-Medium, W-Weak										Map	ping		
COs	PRO	PROGRAMME OUTCOMES (POs)									PSOs	5			
	PO1	PO2	PO3	PO4	PO5	PO6	PO7	PO8	PO9	PO1	PO1	PO1	PSO	PSO	PSO
										0	1	2	1	2	3
CO1	S				М								S		
CO2		S			М							М	S		
CO3		М			М							M	М		
CO4	S				М					Μ			S		
CO5	S	М			Μ					М					М

THEORY COMPONENT CONTENTS

INTRODUCTION TO 3D PRINTING

5 Hours

Overview of 3D Printing technology - Historical background and advancements - Applications and real-world examples - Additive manufacturing techniques - Fused Deposition Modeling (FDM) - Stereolithography (SLA) - Digital Light Processing (DLP) -Selective Laser Sintering (SLS) - Direct Metal Laser Sintering (DMLS) - Other Types (MSLA, BJP, EBM, LOM) - Variations of FDM 3D Printing Machines

3D PRINTING PROCESS CHAIN & PHOTOPOLYMERIZATION PROCESSES 7 Hours

Steps in Additive manufacturing - Design for 3D printing - Software in 3D Printing -Materials for 3D Printing - Post-processing and finishing techniques; Introduction to Photopolymerization Processes - Photopolymerization Materials - Reaction Rates - Vector Scan SL - SL Resin Curing Process - SL Scan Patterns - Vector Scan Micro Stereolithography - Mask Projection Photopolymerization Technologies and Processes - Two-Photon SL

3D DESIGNING

Introduction to 3D modeling software - Creating 3D Models - Designing basic geometric shapes - CAD software and tools - Parametric modeling - Creating complex structures and assemblies; Preparing Models for 3D Printing - Design considerations for 3D printing - Mesh repair and optimization - File formats for 3D printing - Slicing software and its features - Layer height and resolution settings - Support structures; Print bed adhesion techniques – Orientation – Rafts.

TROUBLESHOOTING AND CALIBRATION

6 Hours

Components of FDM & Stereolithography printers - Identifying and resolving common print issues - Adjusting print settings for optimal results - Materials Handling Issues - Hardware & Software Calibrations.

ADVANCED 3D PRINTING TECHNIQUES

6 Hours

Multi-Material Unit (MMU) and Multi-Color Printing - Overview of 3D scanning technologies - Point cloud data and mesh generation - Reverse engineering and modification of existing models - High-resolution printing - Large-scale printing - Applications - Industrial applications - Medical and healthcare applications - Automotive and aerospace industries - Art, Architecture, Fashion & Food - Education and prototyping.

LAB CONTENTS:

30 Hours

This lab component focuses on teaching students the fundamentals of 3D printing and design, using various printing techniques, materials, and post-processing methods. Students will engage in hands-on experiments to understand the complete process of 3D printing, from design to troubleshooting.

Sample Experiments:

- 1. 3D Modeling with Basic Shapes: Introduction to 3D modeling software and creation of basic geometric shapes.
- 2. FDM Printing Basics and SLA Comparison: Use an FDM printer for a simple model, then print the same model with an SLA printer for comparison.
- 3. Calibrating and Optimizing 3D Printers: Learn to calibrate FDM printers, including bed leveling and extruder settings. Also, cover basic SLA printer settings.
- 4. Model Correction and Preparation: Identify and correct common 3D model issues, preparing the model for efficient printing.
- 5. Orientation and Support Structure Analysis: Experiment with model orientations and support structures for both FDM and SLA printing.
- 6. Choosing the Best Printing Method: Analyze a 3D model to determine the most suitable printing method, considering the model's geometry and application.
- 7. Post-Processing Techniques: Learn post-processing techniques for both FDM (like sanding and painting) and SLA prints (including resin curing and support removal).
- 8. Troubleshooting 3D Printers: Identify and resolve common issues in both FDM and SLA printing.
- 9. Material Analysis and Application: Study different printing materials for FDM and SLA, understanding their properties, strengths, and use cases.
- 10. Efficiency and Precision in 3D Printing: Focus on recreating a provided 3D model with precision and optimizing print settings for efficiency within a time limit.

	Theory: 30	Tutorial: 0	Practical: 30	Project: 0	Total: 60 Hour
--	------------	-------------	---------------	------------	----------------

REFERENCES

- 1. "Mastering 3D Printing: A Guide to Modeling, Printing and Prototyoing" by Joan Horvath, Rich Camerona, published in May 2020.
- 2. 3D Printing Failures: How to Diagnose and Repair ALL Desktop 3D Printing Issues" by Sean Aranda and David Feeney published in January 2020.
- 3 ."Additive Manufacturing Technologies: Rapid Prototyping to Direct Digital Manufacturing by Ian Gibson, David W Rosen, Brent Stucker published in 2010.
- 4. "Rapid Prototyping: Principles & Applications" by Chua Chee Kai, Leong Kah Fai published in January 2010

ONLINE COURSES

- 1. <u>https://www.coursera.org/specializations/rapid-prototyping-using-3d-printing</u>
- 2. https://www.coursera.org/learn/3d-printing-applications#modules.
- 3. https://www.coursera.org/specializations/3d-printing-additive-manufacturing
- 4. <u>https://www.udemy.com/course/3d-printing-for-beginners/</u>
- 5. https://www.udemy.com/course/3d-printing-from-start-to-finish/
- 6. https://www.udemy.com/course/learn-3d-printing/

•

U18CSE0221 ROBOTIC OPERATING SYSTEMS

COURSE OUTCOMES

L	Т	P	J	С
2	0	2	0	3

After successful completion of this course, the students should be able to

- **CO1:** Apply the concepts of ROS to enable the development of robotic system [K3]
- CO2: Implement ROS topics and messages for efficient data transfer between nodes. [K3]
- CO3: Utilize ROS visualization tools, such as RViz, to analyze and debug ROS applications. [K3]
- **CO4:** Develop ROS perception packages for object detection, recognition, and tracking.[K3]
- **CO5:** Apply ROS drivers for tasks such as sensor data acquisition, robot navigation, and object manipulation [K3]

Pre-requisite: U18CSI4202 - Operating Systems

														CO/PSO Mapping		
COs	PRO	GRAM	ME OI	JTCON	IES (P	Os)							PSOs	;		
	PO1	PO2	PO3	PO4	PO5	PO6	PO7	PO8	PO9	PO1 0	PO1 1	PO1 2	PSO 1	PSO 2	PSO 3	
CO1	S				М								S			
CO2		S			М									М		
CO3					S								M			
CO4		S			М										М	
CO5	S				М									М		

THEORY COMPONENT CONTENTS

INTRODUCTION

Introduction to ROS-Installation of ROS on different platforms-ROS basic concepts-Components: Nodes, topics, messages, and services- ROS communication architecture-ROS Packages and Ecosystem

ROS TOOLS AND ENVIRONMENT

ROS Tools and Environment- command-line tools- ROSIDEs- ROS Integrated Development Environments (IDEs)- graphical tools for visualization and debugging- Rviz, Rqt, and Gazebo-Creating and managing ROS workspaces-Version control with ROS

ROS COMMUNICATION

ROS nodes and communication - ROS Topics - Publishing and subscribing to topics-Working with ROS topics and messages-ROS services and parameters-ROS launch files for managing multiple nodes-ROS Middleware-ROS Libraries

ADVANCED ROS TOPICS

Perception in ROS- Perception libraries (OpenCV, PCL)- Integration of sensors: Cameras, Lidar, IMU - Basic computer vision techniques in ROS Robot Navigation and Control - ROS navigation stack-Path planning algorithms-Simulating and executing robot navigation-ROS control stack

6 Hours

6 Hours

6 Hours

ROS AND ROBOT DRIVERS

5 Hours

ROS and Robot Drivers-Writing drivers to interface hardware with ROS-Interfacing Sensors and Actuators-Connecting sensors and actuators to the ROS ecosystem-Integration with Robot Platforms- Working with popular robot platforms.

LAB COMPONENT

Create a simple ROS package with a publisher and a subscriber node-Extend the package to include a service, Expand the package to include an action server that moves a robot forward for a specified duration- Computer Vision with ROS- Integration with Hardware -Use RViz to visualize the movement of a robot as it receives commands from the publisher.

Sample Experiments:

- 1. Installation and Create a ROS workspace.
- 2. Create and run a simple ROS node-Publish and subscribe to ROS topics.
- 3. ROS Tools-Use Rviz for visualization.-Experiment with Rqt tools.
 - a. Working with Launch Files:-Create a launch file to start multiple nodes-Pass parameters through launch files.
- 4. Design a simple robot using URDF
 - a. Simulate the robot in Gazebo
 - b. ROS Services and Actions:
- 5. Implement a simple ROS service
 - a. Create and use a ROS action server.
 - b. Navigation in ROS
 - c. Set up the ROS Navigation Stack
 - d. Implement basic path planning
- 6. Computer Vision with ROS
 - a. Use OpenCV with ROS for image processing.
- 7. Integration with Hardware:
 - a. Interface with a real-world sensor (e.g., Lidar or IMU) using ROS.
 - b. Control actuators or motors using ROS commands.

Theory: 30 Tutorial: 0	Practical: 30	Project: 0	Total: 60 Hours
------------------------	---------------	------------	-----------------

REFERENCES

- 1. Programming Robots with ROS: A Practical Introduction to the Robot Operating System, O'Reilly Media; by Morgan Quigley , Brian Gerkey , William D. Smart ,1st edition , 2015
- 2. Robot Operating System (ROS): The Complete Beginner's Guide" Morgan Quigley, Apress; 1st edition, 2018
- 3. Robot Operating System (ROS) for Absolute Beginners: Robotics Programming Made Easy,Lentin Joseph,Apress, 1st edition ,2018,
- 4. ROS Robotics By Example , Carol Fairchild , Dr. Thomas L. Harman, Packt Publishing Limited, 2016

ONLINE COURSES:

- 1. <u>https://www.edx.org/learn/robotics/delft-university-of-technology-hello-real-world-with-ros-robot-operating-system</u>
- 2. https://www.udemy.com/course/ros-essentials/

- 3. <u>https://www.udemy.com/course/self-driving-and-ros-learn-by-doing-odometry-control/</u>
- 4. https://www.udemy.com/course/ros-for-beginners/
- 5. <u>https://www.coursera.org/learn/intro-self-driving-cars?specialization=self-driving-cars</u>

U18CSE0022 SOFTWARE DEFINED VEHICLE

L	Т	P	J	С
3	0	0	0	3

COURSE OUTCOMES

After successful completion of this course, the students should be able to

- **CO1:** Identify the Software Defined Vehicle concepts and realize the paradigm shift from hardware to software centric vehicle design [K3]
- **CO2:** Make use of core principles of SDV architecture, including the separation of hardware and software and the layered software stacks [K3]
- **CO3:** Utilize the Model-Based Development (MBD) and AUTOSAR Standard for automotive software development [K3]
- **CO4:** Apply the key technologies in Self-Driving Vehicles to create a robust and reliable autonomous system [K3]

Pre-requisite: U18ITT3001- Computer Architecture

COs		CO/PO MAPPING (S/M/W indicates strength of correlation) S-Strong, M-Medium, W-Weak PROGRAMME OUTCOMES (POs)											CO/P	CO/PSO Mapping		
COS	PROC	GRAM	ME OUI	ГСОМІ	ES (POs	5)								PSC	Os	
	PO1	PO2	PO3	PO4	PO5	PO6	PO7	PO8	PO9	PO10	PO11	PO12	PSO1	PSO2	PSO3	
CO1	S	S											М			
CO2	S	S													М	
CO3			S		М			М				М	S	М		
CO4			S		М			М				М			S	

INTRODUCTION

Overview of software-defined vehicles - Historical perspective and evolution - Essential system basics - Support processes for electronic systems and software development.

IN-VEHICLE SOFTWARE ARCHITECTURE

Software architectures - ECUs (Electronic Control Units) and their functions - Bus systems – CAN: Concepts, Components, Applications – LIN: Concept, Components - Event Triggered and Time Triggered Protocol - TTCAN - FlexRay - Evaluation of Automotive Software Architectures.

AUTOMOTIVE SOFTWARE DEVELOPMENT

Software development life cycle - Automotive Software Development - Core process for electronic systems and software engineering - Methods and tools for development - Model-Based Development (MBD) and AUTOSAR Standard - Detailed Design of Automotive Software.

CONNECTED VEHICLES

Vehicle-to-Vehicle (V2V) and Vehicle-to-Infrastructure (V2I) communication - Vehicle-to-Everything (V2X) communication - Wireless Communication Technologies (DSRC, LTE, 5G) - Functional Safety of Automotive Software.

SDV ENABLING TECHNOLOGIES

Levels of automation - Sensor technologies (LiDAR, RADAR, cameras) – Perception, Localization, Mapping, Decision Making, Planning and Control Systems - Over-the-Air (OTA) Updates - Regulatory Compliance

9 Hours

9 Hours

9 Hours

9 Hours Vehicle-te

Theory: 45	Tutorial: 0	Practical: 0	Project: 0	Total: 45 Hours

REFERENCES:

- 1. Jörg Schäuffele (Author), <u>Thomas Zurawka</u>,"Automotive Software Engineering: Principles, Processes, Methods, and Tools", <u>Society of Automotive Engineers</u>, 2016
- 2. Miroslaw Staron, "Automotive Software Architectures An Introduction", Springer, 2017.
- 3. <u>Colt Correa</u>, John Simon, Martin Gubow, Samir Bhagwat, "Automotive Ethernet: The Definitive Guide", Intrepid Control Systems, 2nd edition, 2023.
- 4. Marco Di Natale, Haibo Zeng, Paolo Giusto, Arkadeb Ghosal, "Understanding and Using the Controller Area Network Communication Protocol Theory and Practice", Springer New York, NY,2012.
- 5. Navet, Nicolas, and Françoise Simonot-Lion, eds. "Automotive embedded systems handbook". CRC press, 2017.
- 6. Paret, Dominique. "Multiplexed networks for embedded systems: CAN, LIN, flexray, safe-by-wire...", John Wiley & Sons, 2007.

ONLINE RESOURCES:

1. <u>https://www.coursera.org/learn/intro-self-driving-cars</u>

CYBER SECURITY

ETHICAL HACKING AND NETWORK U18CSE0223 DEFENCE

L	Τ	Р	J	C
2	0	2	0	3

COURSE OUTCOMES

After successful completion of this course, the students should be able to

CO1: Illustrate the legal and ethical requirements related to ethical hacking (K3)

CO2: Interpret the vulnerabilities, mechanisms to identify vulnerabilities, threats, attacks (K3)

CO3: Perform penetration & security testing to identify the vulnerabilities in the application (K4)

CO4: Examine the different tools and techniques that ethical hackers employ (K4)

Pre-requisite: U18ITI4204- Computer Networks

COs		(S/M/W indicates strength of correlation) S-Strong, M-Medium, W-Weak												CO/PSO Mapping		
COS	PROC	PROGRAMME OUTCOMES (POs)											PSOs			
1	PO1	PO2	PO3	PO4	PO5	PO6	PO7	PO8	PO9	PO10	PO11	PO12	PSO1	PSO2	PSO3	
CO1	s	М											M		М	
CO2	S	М			М	М	М									
CO3	S	М			М	М	М	М							М	
CO4	S	М			М											

Course Assessment methods

- 1. Continuous Assessment Test I, II
- 2. Lab Assignment, Lab assessment
- 3. End Semester Examination

Indirect

1. Course-end survey

ETHICAL HACKING OVERVIEW & VULNERABILITIES (6 Hours)

Understanding the importance of security, Concept of ethical hacking and essential Terminologies-Threat, Attack, Vulnerabilities, Target of Evaluation, Exploit. Phases involved in hacking.

FOOTPRINTING & PORT SCANNING

Footprinting - Introduction to foot printing, Understanding the information gathering methodology of the hackers, tools used for the reconnaissance phase. Port Scanning - Introduction, using port scanning tools, ping sweeps, Scripting enumeration-Introduction, enumerating windows OS & Linux OS

SYSTEM HACKING

Aspect of remote password guessing, Role of eavesdropping, Various methods of password cracking, Keystroke Loggers, Understanding Sniffers, Comprehending Active and Passive Sniffing, ARP Spoofing and Redirection, DNS and IP Sniffing, HTTPS Sniffing. Sidechannel Attacks on Cryptographic Hardware: Basic Idea, Current-measurement based Sidechannel Attacks. Hardware Trojans: Hardware Trojan Nomenclature and Operating Modes, Countermeasures Such as Design and Manufacturing Techniques to Prevent/Detect Hardware Trojans.

(6 Hours)

(6 Hours)

HACKING WEB SERVICES & SESSION HIJACKING

Web application vulnerabilities, application coding errors, SQL injection into Back-end Databases, cross-site scripting, cross-site request forging, authentication bypass, web services and related flaws, protective http headers Understanding Session Hijacking, Phases involved in Session Hijacking, Types of Session Hijacking, Session Hijacking Tools

HACKING WIRELESS NETWORKS

Introduction to 802.11, Role of WEP, Cracking WEP Keys, Sniffing Traffic, Wireless DOS attacks, WLAN Scanners, WLAN Sniffers, Hacking Tools, Securing Wireless Networks

SAMPLE LAB EXPERIMENTS:

- 1. Working with Trojans, Backdoors
- 2. Foot Printing & port scanning
- 3. Password guessing and Password Cracking.
- 4. Understanding Data Packet Sniffers
- 5. Implement the SQL injection attack.
- 6. Denial of Service and Session Hijacking using Tear Drop, DDOS attack.
- 7. Wireless and mobile hacking and security

Theory: 30 Tutorial: 0 Practical: 30 Project: 0 Total: 60 Hour
--

REFERENCES

- 1. Kimberly Graves, "Certified Ethical Hacker", Wiley India Pvt Ltd, 2013
- 2. Michael T. Simpson, "Hands-on Ethical Hacking & Network Defense", Course Technology, 2016
- 3. Rajat Khare, "Network Seuciryt and Ethical Hacking", Luniver Press, 2006
- 4. Ramachandran V, BackTrack 5 Wireless Penetration Testing Beginner's Guide (3rd ed.). Packt Publishing, 2011
- 5. Thomas Mathew, "Ethical Hacking", OSB publishers, 2003
- 6. Debdeep Mukhopadhyay and Rajat Subhra Chakraborty, "Hardware Security: Design, Threats, and Safeguards", CRC Press, 2015

ONLINE LEARNING MATERIALS

1. <u>https://www.coursera.org/learn/ethical-hacking-essentials-ehe</u>

(6 Hours)

(6 Hours)

U18CSE0024

CYBER ETHICS AND LAWS

L	Т	P	J	C
3	0	0	0	3

COURSE OUTCOMES

After successful completion of this course, the students should be able to

CO1: Demonstrate a comprehensive understanding of electronic business models, including e-commerce, mobile commerce and its legal issues (K3)

CO2: Interpret Cyber Ethics and its significance in the context of technology and information systems. (K3)

CO3: Develop a solid foundation in the principles and concepts of cyber laws (K3)

CO4: Illustrate information Technology act and legislation addressing cybercrime, including laws pertaining to unauthorized access, hacking, identity theft, and online fraud station. (K3)

Pre-requisite: NIL

COs		(S/M/W indicates strength of correlation) S-Strong, M-Medium, W-Weak											CO/PSO Mapping		
cos	PROGRAMME OUTCOMES (POs)							PSOs							
	PO1	PO2	PO3	PO4	PO5	PO6	PO7	PO8	PO9	PO10	PO11	PO12	PSO1	PSO2	PSO3
CO1	M														
CO2	М					М									М
CO3	М														
CO4	М					М									М

Course Assessment methods

Direct								
1. Continuous Assessment Test I, II								
2. End Semester Examination								
Indirect								
1. Course-end survey								

ELECTRONIC BUSINESS AND LEGAL ISSUES

Evolution and developmennt in E-commerce, paper vs paper less contracts E-Commerce models- B2B, B2C, E security. Business, taxation, electronic payments, supply chain, EDI, E-markets, Emerging Trends.

CYBER ETHICS

The Importance of Cyber Law, Significance of cyber Ethics, Need for Cyber regulations and Ethics. Ethics in Information society, Introduction to Artificial Intelligence Ethics: Ethical Issues in AI and core Principles, Introduction to Block chain Ethics.

INTRODUCTION TO CYBER LAW

Evolution of computer Technology, emergence of cyber space. Cyber Jurisprudence, Jurisprudence and law, Doctrinal approach, Consensual approach, Real Approach, Cyber Ethics, Cyber Jurisdiction, Hierarchy of courts, Civil and criminal jurisdictions, Cyberspace-Web space, Web hosting and web Development agreement, Legal and Technological Significance of domain Names, Internet as a tool for global access

INFORMATION TECHNOLOGY ACT

Overview of IT Act, 2000, Amendments and Limitations of IT Act, Digital Signatures,

9 Hours

9 Hours

9 Hours

Cryptographic Algorithm, Public Cryptography, Private Cryptography, Electronic Governance, Legal Recognition of Electronic Records, Legal Recognition of Digital Signature, Certifying Authorities, Cyber Crime and Offences, Network Service Providers Liability, Cyber Regulations Appellate Tribunal, Penalties and Adjudication.

CYBER LAW AND RELATED LEGISLATION

9 Hours

Patent Law, Trademark Law, Copyright, Software – Copyright or Patented, Domain Names and Copyright disputes, Electronic Data Base and its Protection, IT Act and Civil Procedure Code, IT Act and Criminal Procedural Code, Relevant Sections of Indian Evidence Act, Relevant Sections of Bankers Book Evidence Act, Relevant Sections of Indian Penal Code, Relevant Sections of Reserve Bank of India Act, Law Relating To Employees And Internet, Alternative Dispute Resolution, Online Dispute Resolution (ODR).

Theory: 45	Tutorial: 0	Practical: 0	Project: 0	Total: 45 Hours
------------	-------------	--------------	------------	------------------------

REFERENCES

- 1. Cyber Laws: Intellectual property & E Commerce, Security- Kumar K, dominant Publisher, 2011
- 2. Cyber Ethics 4.0, Christoph Stuckelberger, Pavan Duggal, by Globethics, 2018.
- 3. Information Security policy & Implementation Issues, PHI, 2003.
- 4. Legal Dimensions of Cyber Space, Verma S, K, Mittal Raman, Indian Law Institute, New Delhi, 2004.
- 5. Cyber Law- The law of Internet, Jonthan Rosenoer, Springer, 2011.
- 6. The right to Information Act 2005, S. R. Bhansali, Sudhir Naib, OUP India, 2011.
- 7. Cyber Crimes and Law Enforcement, Vasu Deva, Commonwealth Publishers, New Delhi, 2017.

ONLINE LEARNING MATERIALS

- 1. <u>https://www.coursera.org/videos/business-of-cybersecurity-capstone/</u> OxfpG?query= <u>CYBER+LAWS+AND+ETHICS</u>
- 2. <u>https://www.coursera.org/learn/business-of-cybersecurity-capstone/</u>
- 3. <u>https://www.coursera.org/programs/coursera-for-campus-faculty-ovg1y/learn/-security-principles</u>

U18CSE0225 SECURE SOFTWARE DEVELOPMENT

L	Т	Р	J	С
2	0	2	0	3

COURSE OUTCOMES:

After successful completion of this course, the students should be able to

CO1: Demonstrate various vulnerabilities related to memory attacks. (K3)

CO2: Apply security principles in software development. (K3)

CO3: Evaluate the extent of risks. (K3)

CO4: Apply security principles in the testing phase of software development. (K3)

CO5: Use tools for securing software. (K3)

Pre-requisite: U18ITI4204- Computer Networks

	CO/PO MAPPING (S/M/W indicates strength of correlation) S-Strong, M-Medium, W-Weak											CO/PSO Mapping			
COs	PROGRAMME OUTCOMES (POs)										PSOs				
	PO1	PO2	PO3	PO4	PO5	PO6	PO7	PO8	PO9	PO10	PO11	PO12	PSO1	PSO2	PSO3
CO1	S	М											М		
CO2	S	М			М								М		М
CO3	S	М			М										
CO4	S	М			М								М		М
CO5	S				S										

Course Assessment methods

Direct							
1.	Continuous Assessment Test I, II						
2.	Lab Assignment, Lab assessment						
3.	End Semester Examination						
Indirec	Indirect						
1. Cou	rse-end survey						

NEED OF SOFTWARE SECURITY AND LOW-LEVEL ATTACKS (6 Hours) Introduction - Software Assurance and Software Security – Threats to software security -Sources of software insecurity - Benefits of Detecting Software Security - Properties of Secure Software – Secure SDLC- Memory-Based Attacks: Low-Level Attacks Against Heap and Stack - Defense Against Memory-Based Attacks

SECURE SOFTWARE DESIGN

Requirements Engineering for secure software - SQUARE process Model – Requirements elicitation and prioritization- Isolating The Effects of Untrusted Executable Content – Stack Inspection – Policy Specification Languages – Vulnerability Trends – Buffer Overflow – Code Injection - Session Hijacking. Secure Design - Threat Modeling and Security Design Principles

SECURITY RISK MANAGEMENT

Risk Management Life Cycle – Risk Profiling – Risk Exposure Factors – Risk Evaluation and Mitigation – Risk Assessment Techniques – Threat and Vulnerability Management

(7 Hours)

(5 Hours)

SECURITY TESTING

Traditional Software Testing – Comparison - Risk Based Security Testing – Prioritizing Security Testing With Threat Modeling – Penetration Testing – Planning and Scoping -Enumeration – Remote Exploitation – Web Application Exploitation - Exploits and Client Side Attacks – Post Exploitation – Bypassing Firewalls and Avoiding Detection - Tools for Penetration Testing

SECURE PROJECT MANAGEMENT

(4 Hours)

Governance and security - Adopting an enterprise software security framework - Security and project management - Maturity of Practice

SAMPLE LAB EXPERIMENTS:

- 1. Implement the SQL injection attack.
- 2. Implement the Buffer Overflow attack.
- 3. Implement Cross Site Scripting and Prevent XSS.
- 4. Perform Penetration testing on a web application to gather information about the system, then
- 5. initiate XSS and SQL injection attacks using tools like Kali Linux.
- 6. Develop and test the secure test cases
- 7. Penetration test using kali Linux

Theory: 30	Tutorial: 0	Practical: 30	Project: 0	Total: 60 Hour
------------	-------------	---------------	------------	----------------

REFERENCES:

- 1. Julia H. Allen, "Software Security Engineering", Pearson Education, 2009
- 2. Evan Wheeler, "Security Risk Management: Building an Information Security Risk Management Program from the Ground Up", First edition, Syngress Publishing, 2011
- Chris Wysopal, Lucas Nelson, Dino Dai Zovi, and Elfriede Dustin, "The Art of Software Security Testing: Identifying Software Security Flaws (Symantec Press)", Addison-Wesley Professional, 2006
- 4. Robert C. Seacord, "Secure Coding in C and C++ (SEI Series in Software Engineering)", Addison-Wesley Professional, 2005.
- 5. Jon Erickson, "Hacking: The Art of Exploitation", 2nd Edition, No Starch Press, 2008.
- 6. Mike Shema, "Hacking Web Apps: Detecting and Preventing Web Application Security Problems", First edition, Syngress Publishing, 2012
- 7. Bryan Sullivan and Vincent Liu, "Web Application Security, A Beginner's Guide", Kindle Edition, McGraw Hill, 2012
- 8. Lee Allen, "Advanced Penetration Testing for Highly-Secured Environments: The Ultimate Security Guide (Open Source: Community Experience Distilled)", Kindle Edition, Packt Publishing,2012.

(8 Hours)

U18CSE0226 NETWORK SECURITY ADMINISTRATION

COURSE OUTCOMES

After successful completion of this course, the students should be able to

- CO1: Identify types of security attacks, services and mechanisms (K3)
- CO2: Interpret the implementation of Internetwork security model and its standards (K3)
- CO3: Illustrate Email privacy system and compare Pretty Good Privacy (PGP) and S/MIME (K3)
- **CO4:** Interpret the primary components of a Three-Tier Architecture and explain how they work together firewall environment. (K3)
- CO5: Explain how communication is secured and how traffic is routed in firewall environment (K3)

Pre-requisite: U18ITI4204 – Computer Networks

	CO/PO MAPPING (S/M/W indicates strength of correlation) S-Strong, M-Medium, W-Weak												CO/PSO Mapping		
COs	PROGRAMME OUTCOMES (POs)											PSOs			
	PO1	PO2	PO3	PO4	PO5	PO6	PO7	PO8	PO9	PO10	PO11	PO12	PSO1	PSO2	PSO3
CO1	S	S			S										М
CO2	S	М	М												
CO3	S	М													М
CO4	S	S			S										
C05	S	М			S										М

Course Assessment methods

Direct 1. Continuous Assessment Test I, II 2. Lab Assignment, Lab assessment 3. End Semester Examination Indirect 1. Course-end survey

NETWORD SECURITY BASICS

Security Attacks (Interruption, Interception, Modification and Fabrication), Security Services (Confidentiality, Authentication, Integrity, Non-repudiation, access Control and Availability) and Mechanisms, A model for Internetwork security, Internet Standards and RFCs, Buffer overflow & format string vulnerabilities, TCP session hijacking, ARP attacks, route table modification, UDP hijacking, and man-in-the-middle attacks.

NETWORK SECURITY ALGORITHM

Conventional Encryption Principles, Conventional encryption algorithms, cipher block modes of operation, location of encryption devices, key distribution Approaches of Message Authentication, Secure Hash Functions and HMAC

EMAIL SECURITY

6 Hours

6 Hours

 L
 T
 P
 J
 C

 2
 0
 2
 0
 3

Email privacy: Good Privacy (PGP) and S/MIME.IP Security Overview, IP Security Architecture, Authentication Header, Encapsulating Security Payload, Combining Security Associations and Key Management.

NETWORK SECURITY MANAGEMENT

Deploying Smart Console - Security Management Server - Security Gateway - Configuring Objects in Smart Console-Establishing Secure Internal Communication - Managing Administrator Access - Managing Licenses - Creating a Security Policy -Configuring Order Layers.

NETWORK SECURITY CONFIGURATION

Configuring a Shared Inline Layer - Configuring NAT - Integrating Security with a Unified Policy - Elevating Security with Autonomous -Threat Prevention - Configuring a Locally Managed Site-to-Site VPN - Elevating Traffic View - Monitoring System States - Maintaining the Security Environment.

SAMPLE LAB EXPERIMENT:

- 1. Deploying Smart Console
- 2. Installing a Security Management Server and Security Gateway
- 3. Managing Administrator Access
- 4. Configuring Objects in Smart Console
- 5. Creating a Security Policy
- 6. Configuring NAT
- 7. Integrating Security with a Unified Policy
- 8. Elevating Security with Autonomous Threat Prevention
- 9. Configuring a Locally Managed Site-to-Site VPN
- 10. Elevating Traffic View
- 11. Monitoring System States and Maintaining the Security Environment

Theory: 30	Tutorial: 0	Practical: 30	Project: 0	Total: 60 Hours
REFERENCES				

- 1. Network Security Essentials (Applications and Standards) by William Stallings Pearson Education 2018.
- 2. Hack Proofing your network by Ryan Russell, Dan Kaminsky, Rain Forest Puppy, Joe Grand, David Ahmad, Hal Flynn Ido Dubrawsky, Steve W.Manzuik and Ryan Permeh, Wiley Dreamtech Published by Syngress, 2002
- 3. Network Security and Cryptography: Bernard Menezes, CENGAGE Learning, 2010
- 4. Network Security Private Communication in a Public World by CharlienKaufman, Radia Perlman and Mike Speciner, Pearson/PHI 2002
- 5. Cryptography and network Security, Third edition, Stallings, PHI/Pearson 4. Principles of Information Security, Whitman, Cengage Learning, 2006

ONLINE LEARNING MATERIALS

1. https://www.checkpoint.com/mind/secureacademy#

6 Hours

U18CSE0227 DIGITAL FORENSICS

L	Т	Р	J	С
2	0	2	0	3

COURSE OUTCOMES

After successful completion of this course, the students should be able to

CO1: Illustrate the digital forensics process and digital evidence acquisition. (K3)

- CO2: Explain file systems and data recovery procedures. (K3)
- CO3: Demonstrate computer, network and mobile forensics with specialized tools. (K3)
- CO4: Analyze malware and report the relevant incident. (K3)
- CO5: Utilize the forensics toolkit for efficient investigation and understand the legal aspects of digital forensics. (K3)

Pre-requisite: U18ITI4204- Computer Networks

COs	CO/PO MAPPING (S/M/W indicates strength of correlation) S-Strong, M-Medium, W-Weak											CO/PSO Mapping			
COS	PROC	PROGRAMME OUTCOMES (POs)												PSO	5
	PO1	PO2	PO3	PO4	PO5	PO6	PO7	PO8	PO9	PO10	PO11	PO12	PSO1	PSO2	PSO3
CO1	М	М			М										
CO2	М	M													
CO3	М	М			М										М
CO4	М	М		М	М										
CO5	М				М										М

Course Assessment methods

Direct								
1.	Continuous Assessment Test I, II							
2.	Lab Assignment, Lab assessment							
3.	3. End Semester Examination							
Indired	Indirect							
1. Cou	rse-end survey							

OVERVIEW OF DIGITAL FORENSICS

Understanding the role of digital forensics in investigations. Legal and Ethical Considerations: Adhering to legal and ethical standards in digital investigations. Digital Forensics Process: Introduction to the forensic investigation process.

Digital Evidence Acquisition: Types of Digital Evidence: Identifying and classifying digital evidence. Evidence Acquisition Tools: Using tools for acquiring data from different devices. Forensic Imaging: Creating forensic images of storage media

FILE SYSTEMS AND DATA RECOVERY

File System Analysis: Understanding file systems and their structures. Deleted File Recovery: Techniques for recovering deleted files. File Carving: Extracting files from unallocated space.

COMPUTER, NETWORK AND MOBILE DEVICE FORENSICS

Computer Forensics: Investigating computers for evidence- Network Forensics: Analysing network traffic and logs- Memory Forensics: Examining volatile memory for evidence.

(6 Hours)

(6 Hours) e Recovery

(6 Hours)

Mobile Device Investigation: Extracting evidence from smartphones and tablets. App and Cloud Forensics: Investigating applications and cloud-based services. Challenges in Mobile Forensics: Addressing unique challenges in mobile investigations.

MALWARE ANALYSIS

Introduction to Malware - Understanding different types of malware- Static and Dynamic Analysis: Analysing malware behaviour and code.

Responding to malware incidents- Incident Response and Forensic Tools- Incident Response Planning: Preparing for and responding to security incidents. Introduction to bug bounty – Working of bug bounty - Bug bounty program examples – Setting up bug bounty program.

AUTOMATED FORENSICS

Introduction to popular forensic tools- Automated Forensics: Leveraging automation for efficient investigations-Automated Forensics: Leveraging automation for efficient investigations.

Legal Aspects of Digital Forensics: Expert Witness Role: Preparing for and testifying in court- Digital Forensics Laws and Regulations: Understanding legal frameworks - Case Studies: Analysing legal cases involving digital forensics.

SAMPLE LAB EXPERIMENT:

- 1. Use Autopsy tools to Identify and classify the digital evidence.
- 2. Demonstrate the data recovery techniques.
- 3. Demonstrate the process of analysing the network traffic and logs.
- 4. Demonstration of extracting the evidence from mobile phone.
- 5. Analyse the malware behaviour and its code.

Theory: 30	Tutorial: 0	Practical: 30	Project: 0	Total: 60 Hours
1 neory: 50	i utorial. U	Fractical. 50	r roject. U	Total. of hours

REFERENCES

- 1. Digital Forensics by André Årnes, Released July 2017, Publisher(s): Wiley, ISBN: 9781119262381.
- 2. Digital forensics and cybercrime : 10th International EAI Conference, ICDF2C 2018, New Orleans, LA, USA, September 10-12, 2018, Proceedings.
- 3. Cybercrime and Digital Forensics : An cybercrime And Digital Forensics : An Introduction, 3rd Edition May 2022 by Adam M. Bossler, Kathryn C. Seigfried-Spellar, Thomas J. Holt.

ONLINE LEARNING MATERIALS

- 1. https://www.coursera.org/learn/digital-forensics-concepts
- https://www.udemy.com/course/ifci-expert-cybercrime-investigatorscourse/?gad_source=1&gclid=CjwKCAiApuCrBhAuEiwA8VJ6JtQFDivymnmlFeE1agIwA DZlrJE8xv8piHikMZLKreNBO9e0AIALhoCVbsQAvD_BwE&matchtype=b&utm_campaign=LongTail_la.EN_cc.INDIA&utm_cont ent=deal4584&utm_medium=udemyads&utm_source=adwords&utm_term=_.ag_8476918 9328_ad_670210149092_kw_digital+forensics+course__de_c__dm__pl__ti_kwd-323936302499_li_9298970_pd___
- 3. <u>https://www.open.edu/openlearn/science-maths-technology/digital-forensics/content-section-</u> <u>0?active-tab=content-tab</u>

(6 Hours)

(6 Hours)

- 4. <u>https://www.edx.org/learn/computer-forensics/rochester-institute-of-technology-computer-forensics</u>
- 5. <u>What Is a Bug Bounty? [3 Bug Bounty Program Examples] (hackerone.com)</u>

Automation and Artificial Intelligence

U18AIE0211	COMPUTER VISION	L	Т	Р	J	C
		2	0	2	0	3

	<u>COURSE OUTCOMES</u> After successful completion of this course, the students should be able to							
CO1:	Apply the fundamentals of computer vision to the formation and transformation of images [K3]							
CO2:	Apply feature extraction Techniques in image and segmentation [K3]							
CO3:	Ability to perform smoothing and image equalization [K4]							
CO4:	Compare various projection and object recognition methods [K4]							
CO5:	Evaluate performance of computer vision algorithms in various applications[K4]							

Pre-requisite : U18MAI1201 - Linear Algebra & Calculus U18MAT3102 - Discrete Mathematics

	CO/PO MAPPING (S/M/W indicates strength of correlation) S-Strong, M-Medium, W-Weak										CO/PSO Mapping				
COs	PROG	RAMM	E OUTC	OMES	(POs)									PSOs	
1	DO1	DOI	DO2	PO	PO	PO	PO	DO9	PO	DO10	PO1	DO12	PSO1	PSO	PSO3
	PO1	PO2	PO3	4	5	6	7	PO8	9	PO10	1	PO12		2	
CO1	S	S	S										S		
CO2		S		S	S										
CO3				S				M				M			
CO4	S		М										S		
CO5			S					S		М			S		

Course Assessment methods

Direct						
1.	Continuous Assessment Test I, II					
2.	Lab Assignment, Lab assessment, Open book test, Written tests (Theory)					
3.	End Semester Examination					
Indirect						
1. Cou	1. Course-end survey					

THEORY COMPONENT CONTENT

INTRODUCTION

Image Processing, Computer Vision - Low-level, Mid-level, High-level, Fundamentals of Image Formation, Transformation: Orthogonal, Euclidean, Affine, Projective, Fourier Transform, Convolution and Filtering, Image Enhancement, Restoration, Histogram Processing.

FEATUREEXTRACTIONAND FEATURE SEGMENTATION6 Hours

Feature Extraction -Edges - Corners - Harris and Hessian Affine, Orientation Histogram, SIFT, SURF, HOG, GLOH, Scale-Space Analysis- Image Pyramids and Gaussian derivative filters, Gabor Filters and DWT. Image Segmentation -Region Growing, Edge Based approaches to segmentation, Graph-Cut, Mean-Shift, MRFs, Texture Segmentation.

IMAGES, HISTOGRAMS, BINARY VISION

Simple pinhole camera model – Sampling – Quantisation – Colour images – Noise – Smoothing – 1D and 3D histograms - Histogram/Image Equalisation - Histogram Comparison - Back-projection - k-means Clustering.

3D VISION AND MOTION

Methods for 3D vision – projection schemes – shape from shading – photometric stereo – shape from texture – shape from focus – active range finding – surface representations – point-based representation – volumetric representations – 3D object recognition – 3D reconstruction – introduction to motion – triangulation – bundle adjustment – translational alignment – parametric motion–spline-based motion- optical flow – layered motion.

APPLICATIONS

Overview of Diverse Computer Vision Applications: Document Image Analysis, Biometrics, Object Recognition, Tracking, Medical Image Analysis, Content-Based Image Retrieval, Video Data Processing, Virtual Reality and Augmented Reality-Pretrained models- VGG-16-ResNet50.

Theory: 30 Tutorial: (Practical: 30	Project: 0	Total: 60 Hours
------------------------	---------------	------------	-----------------

REFERENCES

- 1. D. A. Forsyth, J. Ponce, "Computer Vision: A Modern Approach", Pearson Education.2 nd Edition ,2015.
- Joseph Howse, Joe Minichino "Learning OpenCV 4 Computer Vision with Python 3: Get to grips with tools, techniques, and algorithms for computer vision and machine learning, Packt Publishing Limited 3rd Edition, 2020.
- 3. Richard Szeliski, "Computer Vision: Algorithms and Applications", Springer Verlag London Limited, 2011.
- 4. Sonka M, Hlavac V, Boyle R, Image processing, analysis, and machine vision, Cengage Learning; 2014.

ONLINE LEARNING MATERIALS

- 1. https://archive.nptel.ac.in/courses/106/105/106105216/
- 2. https://www.coursera.org/programs/coursera-for-campus-facultyovg1y/learn/introduction-computer-vision-watson-opencv

LAB COMPONENT

Sample List of Experiments:

- 1. Detect the RGB color from a webcam using Python OpenCV
- 2. Face Detection using Python and OpenCV with a webcam
- 3. Face and Hand Landmarks Detection using Python Media pipe, OpenCV
- 4. Real-Time Edge Detection using OpenCV
- 5. Implement Canny Edge Detector in Python using OpenCV

6 Hours

6 Hours

- Gun Detection using Python-OpenCV
 Real-time object color detection using OpenCV

U18AIE0212	INTELLIGENT AUTOMATION SYSTEMS	L	Τ	P	J	С
		2	0	2	0	3

COUR	<u>SE OUTCOMES</u>					
After s	uccessful completion of this course, the students should be	able to				
CO1:	Analyze and articulate the benefits of implementing automat systems [K4]	ion in production				
CO2:						
CO3:	Develop automation solutions with practical examples using Sequence and Flowchart activities [K3]					
CO4:	Implement best practices in recording and selector strategies workflows [K3]	to optimize automation				
Pre-ree	uisite : U18MAI1201 - Linear Algebra & Calculus U18MA	AT3102 - Discrete				
Mathe	matics					
-	O/PO MAPPING /M/W indicates strength of correlation) S-Strong, M-Medium, W-Weak	CO/PSO Mapping				
Os P	ROGRAMME OUTCOMES (POs)	PSOs				

	(3/101/00)	mulcate	es suen	gui oi c	contenat	ion) S-3	suong,	IVI-IVIEC	num, w	- weak					
COs	PROGRAMME OUTCOMES (POs)									PSOs					
	PO1	PO2	PO3	PO4	PO5	PO6	PO7	PO8	PO9	PO10	PO11	PO12	PSO1	PSO2	PSO3
C01	M	S	М	S			М	М				М	S		S
CO2	М	S	М	S	М		М	М				М	S		S
CO3	S	M	S	M								M			
CO4	S	M	S	M								M			

Course Assessment methods

Direct

- 1. Continuous Assessment Test I, II
- 2. Lab Assignment, Lab assessment, Open book test, Written tests (Theory)
- 3. End Semester Examination

Indirect

1. Course-end survey

THEORY COMPONENT CONTENT

INTRODUCTION TO AUTOMATION

Automation in production system-Automation principles and strategies-Basic elements of an automated system-advanced automation Functions-levels of Automation-Hardware components for automation-sensors and actuators- Benefits of Automation -Limitations to Automation.

RPA AND ITS PLATFORMS

7 Hours

WORKFLOW AND CONTROL FLOW

RPA Platforms-About Ui Path- The future of automation.

Sequencing the workflow Activities-Control flow, various types of loops, and decisionmaking using Sequence and Flowchart-Data Manipulation-Variables and Scope Collections-Arguments -Data table usage with examples -Clipboard Management-File operation mouse and keyboard activities- Working with UiExplorer- Handling events- Screen Scraping.

Introduction to Robotic Process Automation- Benefits of RPA- Overview of Industries Best-

RECORDERS, SELECTORS

UiPath Studio Recording -Recorder Overview-Components of Recording Wizard-Comparison of Recording Types-Automatic Recording Activities-Manual Recording activities -Basic Recorder-Desktop Recorder-Web Recorder-Selector-Selector Editor-Selectors with wild cards-UI Explorer in Selector-UI Explorer Window-Full Selectors and Partial Selectors-Errors, Exception and Debugging.

LAB CONTENTS

Sample list of Experiments:

- 1. Study on UI path Tool
- 2. Recording Modes
- 3. Notepad/Word Automation
- 4. Screen Scrapping Techniques to extract text from Images/Web/Document
- 5. YouTube Search Engine-BMI Calculator Robot-Excel Automation Basics
- 6. Fees Concession Robot
- 7. PDF Automation
- 8. Invoice Automation Robot
- 9. Exception Handling / Running Multiple Robots
- 10. Data Scrapping (Web) with AI Techniques in UiPath
- 11. Gmail Automation Robot
- 12. Orchestrator UiPath Dashboard

Theory: 30 Tutorial:0	Practical: 30	Project :0	Total:60 Hours
-----------------------	---------------	------------	-----------------------

REFERENCES

- 1. M.P.Groover, "Automation, Production Systems and Computer Integrated Manufacturing", 4th edition, Pearson Education, 2016.
- 2. Tom Taulli, The Robotic Process Automation Handbook : A Guide to Implementing RPA Systems, 2020, ISBN-13 (electronic): 978-1-4842-5729-6, Publisher : A press,
- 3. Frank Casale, Rebecca Dilla, Heidi Jaynes ,Lauren Livingston, "Introduction to Robotic Process Automation: a Primer", Institute of Robotic Process Automation.2015.
- 4. Richard Murdoch, Robotic Process Automation: Guide To Building Software Robots, Automate Repetitive Tasks & Become An RPA Consultant, 2018.

ONLINE LEARNING MATERIALS

- 1. https://www.coursera.org/specializations/roboticprocessautomation
- 2. https://www.coursera.org/professional-certificates/google-it-automation.

8 Hours

U18AIE0214	GENERATIVE AI	L	T	Р	J	C
		2	0	2	0	3

	<u>COURSE OUTCOMES</u> After successful completion of this course, the students should be able to						
CO1:	Acquire insights into the key technological trends driving generative AI models [K3]						
CO2:	Acquire the ability to apply effective prompt engineering techniques to enhance the performance and control the behaviour of generative AI models [K4]						
CO3:	Build, train and apply generative models and develop familiarity with platforms [K4]						
CO4:	Ability to comprehend ethical issues and limitations of generative AI models[K3]						

Pre-requisite : U18MAI1201 - Linear Algebra & Calculus U18MAT3102 - Discrete Mathematics

		-	APPINC		of corre	lation) S	S-Strong	g, M-Me	edium, V	W-Weak			CO/P	SO Map	ping
COs	PRO	OGRAN	AME O	UTCO	MES (F	POs)								PSOs	
	PO 1	PO2	РОЗ	PO4	PO5	PO6	PO7	PO8	PO9	PO10	PO11	PO12	PSO1	PSO2	PSO3
CO1	М	M							M			М			
CO2		S	S	М	S	M	S	S	М	М	S	М	S	М	М
CO3			S	М	S	M	S	S	М	М	S	М	S	М	М
CO4				М		M	S	S	M			М			М

Course Assessment methods

Course Assessment methods						
Direct						
1. Continuous Assessment Test I, II						
2. Lab Assignment, Lab assessment, Open book test, Written tests (Theory)						
3. End Semester Examination						
Indirect						
1. Course-end survey						

THEORY COMPONENT CONTENT

INTRODUCTION TO GENERATIVE AI

Capabilities - History and Evolution -Benefits- Challenges - Applications of Generative AI – Tools for Text, Image Code, Audio and Video generation– Economic Potential of Generative AI - Use cases

PROMPT ENGINEERING TECHNIQUES AND APPROACHES 6 Hours

Prompt Creation -Writing effective prompts -Techniques for using text prompts: Zero shot and few-shot prompt techniques – Prompt engineering approaches: Interview pattern, Chain-of Thought, Tree-of Thought - Benefits of using text prompts - Challenges in generating meaningful and coherent prompts.

MODELS FOR GENERATIVE AI

Hours

Basics of Sequential data processing – Building blocks of Generative AI - Discriminative modelling – Generative modelling –Recurrent Neural Networks – Long Short-Term Memory (LSTM) Networks - Generative Adversarial Networks (GANs) - Variational Autoencoders (VAEs) – Transformer–based Models - Diffusion models- Applications

PLATFORMS FOR GENERATIVE AI

Introduction to Platforms – Features of platforms – Capabilities -Applications - Pre-trained Models - Challenges – Generation of Text to Text – Generation of Text to Image – Text to Code Generation – Explainable AI – Benefits – Use cases.

ETHICAL ISSUES AND LIMITATIONS OF GENERATIVE AI

Limitations of Generative AI – Issues and concerns – Considerations for Responsible Generative AI – Economic Implications – Social Implications – Future and professional Growth of Generative AI.

LAB COMPONENT

Sample List of Experiments:

- 1. Generate text using Generative AI
- 2. Text Generation using ChatGPT and Bard
- 3. Image Generation using GPT and Stable Diffusion
- 4. Code Generation
- 5. Experimenting with Prompts
- 6. Approaches in Prompt Engineering
 - Chain-of-Thought Approach
 - Interview Pattern Approach
 - Tree-of-Thought Approach
- 7. Effective Text Prompts for Image Generation
- 8. Develop AI Applications with the Foundation Models
- 9. Develop AI Applications for Code Generation

r acucal: 50 r roject :0 r lotal:00 nours	Theory: 30	Tutorial:0	Practical: 30	Project :0	Total:60 Hours
---	------------	------------	---------------	------------	-----------------------

7 Hours

5 Hours

...

5 Hours

.

7

REFERENCES

- 1. Deep Learning: Teaching Machines to Paint, Write, Compose and Play, David Foster, 2023. 2nd edition. O'Reilly Media, Inc.
- 2. Deep Learning, Ian Goodfellow, Yoshua Bengio, Aaron Courville, MIT Press, 2016.
- 3. Hands-on Generative Adversarial Networks with Keras, Rafael Valle. Packt Publisher, 2019

ONLINE LEARNING MATERIALS

- 1. https://www.coursera.org/learn/generative-ai-introduction-and-applications?specialization=generative-ai-for-everyone
- 2. https://www.coursera.org/learn/generative-ai-prompt-engineering-foreveryone?specialization=generative-ai-for-everyone
- 3. https://www.coursera.org/learn/generative-ai-foundation-models-and-platforms?specialization=generative-ai-for-everyone
- 4. https://www.coursera.org/learn/generative-ai-ethical-considerations-and-implications?specialization=generative-ai-for-everyone

U18AIE0015	RESPONSIBLE AI	L	Т	Р	J	C
		3	0	0	0	3

COUD	NE OUTCOMES
	<u>SE OUTCOMES</u>
After su	uccessful completion of this course, the students should be able to
CO1:	Comprehend the fundamental concepts of AI, recognize ethical considerations, and analyze
	biases and limitations through real-world case studies. [K3]
CO2:	Apply ethical theories and principles to implement responsible AI practices, emphasizing
	accountability, responsibility, and transparency.[K3]
CO3:	Evaluate the importance of interpretability, categorize methods, and apply them to models,
	ensuring effective communication of results [K3]
CO4:	Attain a comprehensive understanding of data privacy principles, employ effective privacy-
	preserving techniques in AI applications, and critically assess real-world instances
	emphasizing the equilibrium between privacy and utility[K4]
CO5:	Assess ethical reasoning approaches, design moral agents, and implement ethical
	deliberation, governance, and inclusion for responsible AI practices [K4]

Pre-requisite : U18MAI1201 - Linear Algebra & Calculus U18MAT3102 - Discrete Mathematics

		CO/PO MAPPING (S/M/W indicates strength of correlation) S-Strong, M-Medium, W-Weak													CO/PSO Mapping			
COs	PROGRAMME OUTCOMES (POs)									PSOs								
	PO1	PO2	PO3	PO4	PO5	PO6	PO7	PO8	PO9	PO10	PO11	PO12	PSO1	PSO2	PSO3			
CO1	S	S	М	М	М	S		S		S		S	S	S	S			
CO2	S	S	М	М	М	S		S		S		S	S	S	S			
CO3	S	S	М	М	M	S		S		S		S	S	S	S			
CO4	S	S	М	М	M	S		S		S		S	S	S	S			
C05	S	S	М	М	М	S		S		S		S	S	S	S			

Course Assessment methods

Direct

- 1. Continuous Assessment Test I, II
- 2. Lab Assignment, Lab assessment, Open book test, Written tests (Theory)
- 3. End Semester Examination

Indirect

1. Course-end survey

THEORY COMPONENT CONTENT

INTRODUCTION

Autonomy – Adaptability – Interaction – Need for Ethics in AI - Fairness and Bias: Sources of Biases – Exploratory data analysis, limitations of a dataset – Group fairness and individual fairness – Counterfactual fairness - AI harms – AI risks : Case Study

ETHICAL DECISION MAKING

Seven Principles of Responsible AI - Ethical theories - Values - Ethics in practice - Implementing Ethical Reasoning - The ART of AI : Accountability, Responsibility, Transparency

INTERPRETABILITY AND EXPLAINABILITY

Importance of Interpretability – Taxonomy of Interpretability Methods – Scope of Interpretability – Evaluation of Interpretability – Interpretable Models: Linear Regression – Logistic Regression – Decision Tree.

PRIVACY PRESERVATION

Introduction to data privacy - Methods of protecting data - Importance of balancing data privacy and utility - Attack model – Privacy Preserving Learning - Differential Privacy – Federated Learning – Case Study.

ENSURING RESPONSIBLE AI

Approaches to Ethical Reasoning by AI – Designing Artificial Moral Agents – Implementing Ethical Deliberation – Levels of Ethical Behaviour – The ethical status of AI system – Governance for Responsible AI – Codes of Conduct – Inclusion and Diversity

Theory: 45 Tuto	rial:0 Practical:	0 Project :) Total:45 Hours
-----------------	-------------------	-------------	------------------

8 Hours

8 Hours

11 Hours Bias: Sourc

10 Hours

REFERENCES

- 1. Virginia Dignum, "Responsible Artificial Intelligence: How to Develop and Use AI in a Responsible Way" Springer Nature, 2019.
- 2. Christoph Molnar "Interpretable Machine Learning".Lulu, 1st edition, 2019.
- 3. Beena Ammanath, "Trustworthy AI", Wiley, 2022.
- 4. Adnan Masood, Heather Dawe, Dr. Ehsan Adeli, "Responsible AI in the Enterprise", Packt Publishing, 2023.

ONLINE LEARNING MATERIAL

- 1. https://www.coursera.org/programs/coursera-for-campus-facultyovg1y/learn/introduction-to-responsible-ai?source=search.
- 2. https://www.coursera.org/programs/coursera-for-campus-facultyovg1y/learn/responsible-ai-in-generative-ai?source=search

DATA SCIENCE, ANALYTICS AND VISUALIZATION

U18AIE0216	PRINCIPLES OF DATA SCIENCE	L	Т	Р	J	C
		2	0	2	0	3

	<u>SE OUTCOMES</u> uccessful completion of this course, the students should be able to
CO1:	Analyze the concepts of Data, Data Description, Relationship, and Data Wrangling(K4)
CO2:	Apply appropriate statistical tests to evaluate hypotheses related to means, proportions, and variances. (K3)
CO3:	Apply the knowledge on relationships between data. (K3)
CO4:	Apply the advanced Data Wrangling techniques for data(K3).

Pre-requisite: U18MAI4201- Probability and Statistics

		O MAI W indic	PPING ates stre	ength of	f correla	tion) S-	Strong,	M-Med	ium, W	-Weak			CO/PSC) Mapping	;
COs	PRO	GRAM	ME OU	тсом	IES (PC	Ds)								PSOs	
	PO1	PO2	PO3	PO4	PO5	PO6	PO7	PO8	PO9	PO10	PO11	PO12	PSO1	PSO2	PSO3
CO1	S	S	М	М	S	М				S		S	S		S
CO2	S	S	S	S	S	S				S		S	S		S
CO3	S	S	S	S	S	S				S		S	S		S
CO4	S	S	S	S	S	М				S		S	S		S

Course Assessment methods

Direct	
4.	Continuous Assessment Test I, II
5.	Lab Assignment, Lab assessment, Open book test, Written tests (Theory)
6.	End Semester Examination
Indire	et
1. Cou	rse-end survey

THEORY COMPONENT CONTENTS	
INTRODUCTION	(6 Hours)
Overview Of Data science- Research goals - Building the model- presenting finding	ngs and building

applications - Data Mining - Data Warehousing -Retrieving data – Data preparation Big Data and Data Science - Big Data Analytics, Business intelligence vs big data, big data frameworks, Current landscape of analytics.

DATA DESCRIPTION

Exploratory Data Analysis -Statistical Measures- Representation- Data Analytics Lifecycle- Developing Initial

Hypotheses- Identifying Potential Data Sources- testing hypotheses on means, proportions, and variances.

DESCRIBING RELATIONSHIPS

(7 Hours)

Correlation -Scatter plots -correlation coefficient for quantitative data -computational formula for correlation coefficient - Regression - Regression line - least squares regression line - Standard error of estimate interpretation of r2 -multiple regression equations -Regression towards the mean.

ADVANCED DATA WRANGLING

(8 Hours)

Strings –Datetimes –Hierarchical Indexing –Visualizing data Frames – Pandas Profiling – Data Transformation-handling Null values-categorical values-Data Aggregation-Data Filtering-handling Outliers. LAB CONTENTS: **30 Hours**

To understand the data retrieval, preparation, EDA, correlation analysis, scatter plot creation, simple linear regression implementation, and regression model evaluation were conducted to gain insights into variable relationships and predictive capabilities.

Sample Experiment:

- 1. Data Retrieval and Preparation (Using Pandas)
- 2. Perform Exploratory Data Analysis on a dataset, exploring variables and visualizing distributions.
- 3. Calculate correlation coefficients between variables in a dataset.
- 4. Create scatter plots and correlation matrices using Python.
- 5. Implement simple linear regression on a dataset using Python's scikit-learn.
- 6. Evaluate and interpret regression mode.

Theor	y: 30 T	utorial: 0	Practio	cal: 30	Proje	ct: 0	Total: 60 H	Iours
REFE	RENCES:							
1	David Cielen	Arno D	R Meyeman	and Mohamed	Ali "Intro	ducing Data	Science"	Manning

- David Cielen, Arno D. B. Meysman, and Mohamed Ali, "Introducing Data Science", Manning Publications, 2016.
- 2. Robert S. Witte and John S. Witte, "Statistics", Eleventh Edition, Wiley Publications, 2017.
- 3. Jake VanderPlas, "Python Data Science Handbook", O'Reilly, 2016.
- 4. Allen B. Downey, "Think Stats: Exploratory Data Analysis in Python", Green Tea Press, 2014.

ONLINE COURSES:

- 1. https://www.coursera.org/specializations/data-science
- 2. https://www.coursera.org/professional-certificates/fractal-data-science

U18AIE0217	DATA PROCESSING TECHNIQUES	L	Т	Р	J	C
		2	0	2	0	3

	<u>COURSE OUTCOMES</u> After successful completion of this course, the students should be able to								
CO1:	Analyze the data processing concepts in data science. (K4)								
CO2:	Apply the Real-time data processing in the machine learning model(K3)								
CO3:	Illustrate the change Data capture Techniques and Strategies in Incremental Processing. (K4)								
CO4:	Apply the Learning algorithms for incremental processing in data. (K3)								
CO5:	Correlating the Traditional disk system with In-Memory Database(K4)								

Pre-requisite : U18ITI4303- Database Management Systems

	CO/PO MAPPING (S/M/W indicates strength of correlation) S-Strong, M-Medium, W-Weak													CO/PSO Mapping			
COs	PROGRAMME OUTCOMES (POs)											PSOs					
	PO1	PO2	PO3	PO4	PO5	PO6	PO7	PO8	PO9	PO10	PO11	PO12	PSO1	PSO2	PSO3		
CO1	S	S				М			S		S	S					
CO2	S	S		S													
CO3	S		S														
CO4	S			S													
CO5																	

Course Assessment methods

Continuous Assessment Test I, II
ab Assignment, Lab assessment, Open book test, Written tests (Theory)
End Semester Examination
se-end survey
2

DATA PROCESSING	(8 Hours)
Overview of Data processing in Data science–Importance of Efficiency and Scalabi Data Processing– Parallel and Distributed Processing – Apache Hadoop– Map reduc mining system with a Data warehouse–Major issues in Data Mining–Data Preprocessi	tion –Integration of Data

Streaming Data Architectures–Message Brokers –Pub/Sub Systems– Queues– Apache-Kafka for Real-Time Data streaming– Producers-consumers-Kafka connect for Data Integration-stream processing-Frame Works-Real Time analytics -Machine learning models

INCREMENTAL PROCESSING

Incremental processing in Data science–Change Data Capture Techniques (CDC)-Strategies-Delta Processing for incremental updates- Incremental Learning algorithms.

IN-MEMORY PROCESSING

(8 Hours)

30 Hours

(7 Hours)

Principles of In-Memory Processing-comparisons Of Traditional Disk-based systems -In-Memory database a data structures-In-Memory computing in spark-Resilient Distributed datasets (RDD) And Data frames-In-Memory analytics with SAP HANA-Performance Tuning and optimization.

LAB CONTENTS:

To understand the seamless integration of real-time data processing with machine learning models and adaptive model updates in streaming environments.

Sample Experiments:

- 1. Implement a program using the environment Apache Flink
- 2. Implementation of producer and consumer programs using Kafka
- 3. Implement a simple Flink streaming application.
- 4. Explore and connect the Flink application to Kafka for Real-time data ingestion.
- 5. Design and deploy simple storm topology.
- 6. Develop a real-time analytics application with a simple machine learning model.
- 7. Implement mechanisms for model updates in response to streaming data changes.

Theory: 30	Tutorial: 0	Practical: 30	Project: 0	Total: 60 Hours
REFERENCES:				

- 1. Practical Real-time Data Processing and Analytics: Distributed Computing and Event Processing using Apache Spark, Flink, Storm, and Kafka by shilpi Saxena and Sharub Gupta 1st Edition, Kindle Edition 2017
- 2. "Data Warehouse ETL Toolkit: Practical Techniques for Extracting, Cleaning, Conforming, and Delivering Data" by Ralph Kimball and Joe Caserta 1st Edition 2004
- 3. Building a Scalable Data Warehouse with Data Vault 2.0" by Dan Linstedt 2015
- 4. High-Performance Spark: Best Practices for Scaling and Optimizing Apache Spark by Holden Karau, Rachel warren 2017 1st edition

ONLINE COURSES:

- <u>https://www.coursera.org/videos/big-data-integration-processing/zBKt2?query=IN+MEMEORY+DATA+PROCESSING&source=search</u>
 <u>https://www.coursera.org/videos/machine-learning-accounting-</u>
 - python/j3M5H?source=search&source=search&query=data%20preprocessing

U18AIE0218	DATA MODELLING	L	T	P	J	C
		2	0	2	0	3

<u>COURSE OUTCOMES</u> After successful completion of this course, the students should be able to								
CO1:	Apply MySQL Workbench to design database model(K3)							
CO2:	Apply logical Data model to design Patterns(K3)							
CO3:	Design Geospatial data models for applications involving location-based analytics(K6)							
CO4:	Analyze and choose appropriate NoSQL and NewSQL databases for specific modeling requirements. (K4)							

Pre-requisite: U18ITI4303- Database Management Systems

	CO/PO MAPPING (S/M/W indicates strength of correlation) S-Strong, M-Medium, W-Weak												CO/PSO Mapping		
COs	PRO	PROGRAMME OUTCOMES (POs)													
	PO1	PO2	PO3	PO4	PO5	PO6	PO7	PO8	PO9	PO10	PO11	PO12	PSO1	PSO2	PSO3
CO1					S								S		
CO2					S								S		
CO3	S	S	S			S							S		
CO4	S	S	S		S										

Course Assessment methods

Direct	
1.	Continuous Assessment Test I, II
2.	Lab Assignment, Lab assessment, Open book test, Written tests (Theory)
3.	End Semester Examination
Indirec	:t
1. Cou	rse-end survey

THEORY COMPONENT CONTENTS	
INTRODUCTION TO ADVANCED DATA MODELING	(6 Hours)
Overview of Data Modeling in Data science– Importance of Advanced data Modelin data Model– Dimensional modelling-Design-MySQL Workbench- Build Data model u workbench– Forward Engineering Feature-Converting Data model into Database schem reverse Engineering schema.	sing MySQL
LOGICAL DATA MODEL	(6 Hours)

Cross enterprise Analysis- Modern-driven Driven analysis-Baseline data patterns- complex data Patterns-Generation of Entity types-Transition from meta data to data-static vs dynamic Entity typesdata coupling -cohesion.

ADVANCED DATA PATTERNS

Advanced subtype variations-Multi recursive networks-conditional Recursions-Rules-based entity types-state Transition rules-Meta patterns.

GRAPH AND TEMPORAL DATA MODELING

Graph Databases - Nodes - Edges - Properties - Graph query Languages - Understanding Temporal Databases – Valid time vs Transition Time– Temporal Datamining Techniques – Temporal query languages; No-SQL-New SQL: CAP theorem - Document-based: MongoDB data model and CRUD operations

GEOSPATIAL AND METADATA MODELING

Representing geospatial data in models-Geospatial Query Language-Applications in Mapping and Location-based Analytics-Metadata Definition and Importance-Encryption and Masking in Data Models-Access Controls and Authorization

LAB CONTENTS:

To understand and explore and implement various data modeling techniques including relational, graph, temporal, and geospatial, alongside metadata management for a dataset.

Sample Experiment:

- 1. Explore a sample dataset and identify dimensions and facts.
- 2. Design and Implement schema for a dataset using MySQL workbench.
- 3. Design and implement a graph Data model for any dataset.
- 4. Implement a temporal data model for the historical dataset.
- 5. Create geospatial data models for location analyses.
- 6. Explore the GEOJSON to represent spatial data.
- 7. create and manage metadata for a given dataset.

Theory: 30 Tutorial: 0	Practical: 30	Project: 0	Total: 60 Hours
------------------------	---------------	------------	-----------------

(6 Hours)

(6 Hours)

(6 Hours)

30 Hours

REFERENCES:

- The Data Warehouse Toolkit: The Definitive Guide to Dimensional Modeling". Authors: Ralph Kimball and Margy Ross 2013 3rd Edition
- 2. Designing Data-Intensive Applications: The Big Ideas Behind Reliable, Scalable, and Maintainable Systems (Greyscale Indian Edition) 2017.
- 3. Data Modeling Made Simple: A Practical Guide for Business & IT Professionals Authors:Steve Hoberman: 2nd Edition.2009

ONLINE COURSES:

- 1. <u>https://www.coursera.org/lecture/advanced-data-modeling/introduction-to-advanced-data-modeling-eqENZ</u>
- 2. https://www.coursera.org/learn/sql-data-science
- 3. https://www.coursera.org/learn/advanced-data-modeling
- 4. https://www.coursera.org/learn/nosql-databases
- 5. https://www.coursera.org/specializations/databases-for-datascientistshttps://www.coursera.org/professional-certificates/fractal-data-science

U18AIE0219	DATA ANALYSIS AND VISUALIZATION	L	Т	Р	J	C
		2	0	2	0	3

	COURSE OUTCOMES						
After s	uccessful completion of this course, the students should be able to						
CO1:	Use the Exploratory data analysis concepts over the data(K3)						
CO2:	Apply the data visualization using Matplotlib. (K3)						
CO3:	Illustrate univariate data exploration and analysis.(K4)						
CO4:	Apply bivariate data exploration and analysis.(K3)						
CO5:	Use Data exploration and visualization techniques for multivariate and time series data.(K3)						

Pre-requisite: U18ITI4303- Database Management Systems

	CO/PO MAPPING (S/M/W indicates strength of correlation) S-Strong, M-Medium, W-Weak										CO/PSO Mapping				
COs	PROGRAMME OUTCOMES (POs)										PSOs				
	PO1	PO2	PO3	PO4	PO5	PO6	PO7	PO8	PO9	PO10	PO11	PO12	PSO1	PSO2	PSO3
CO1	S		М							М		М		М	
CO2	S		М							М		М			
CO3		S		М											
CO4		S		М										М	

Course Assessment methods

Direct

- 1. Continuous Assessment Test I, II
- 2. Lab Assignment, Lab assessment, Open book test, Written tests (Theory)
- 3. End Semester Examination

Indirect

1. Course-end survey

EXPLORATORY DATA ANALYSIS FUNDAMENTALS	(6 Hours)
Overview Of Data science- Research goals - Building the model- pr	
applications - Data Mining - Data Warehousing -Retrieving data - I	Data preparation Big Data and
Data Science - Big Data Analytics, Business intelligence vs big data,	big data frameworks, Current
landscape of analytics.	-

Importing Matplotlib – Simple line plots – Simple scatter plots – visualizing errors – density and contour plots - Histograms - legends - colors - subplots - text and annotation - customization - three-dimensional plotting - Geographic Data with Basemap - Visualization with Seaborn.

DASHBOARD CREATION USING POWER BI

Creating Reports-table Visualization-Bar --Pie-column-donut --Navigation and accessibility- Bringing data to the user-Identifying Patterns and trends-case study.

UNIVARIATE & BIVARIATE ANALYSIS

Introduction to Single Variable: Distributions and Variables - Numerical Summaries of Level and Spread -Scaling and Standardizing - Inequality - Smoothing Time Series. Relationships between Two Variables -Percentage Tables - Analyzing Contingency Tables - Handling Several Batches - Scatterplots and Resistant Lines – Transformations.

MULTIVARIATE AND TIME SERIES ANALYSIS

Introducing a Third Variable - Causal Explanations - Three-Variable Contingency Tables and Beyond - Longitudinal Data - Fundamentals of TSA - Characteristics of time series data - Data Cleaning – Time-based indexing – Visualizing – Grouping – Resampling

LAB CONTENTS: To implement descriptive and inferential statistics, univariate, bivariate, and multivariate data analysis techniques, handling outliers and missing values, and visual encoding to develop domainspecific dashboards for comprehensive data insights.

Sample Experiment:

- 1. Implementation of Descriptive statistics for a dataset.
- 2. Implementation of Inferential statistics for a Dataset.
- 3. Implementation of data charts Univariate analysis
- 4. Implementation of data visualization techniques Bivariate Analysis
- 5. Implementation of data visualization techniques -Multivariate Analysis
- 6. Implementation of the Handling outliers and missing values
- 7. Implement Visual encoding of data.
- 8. Develop a Dashboard for various domains.

Theory: 30	Tutorial: 0	Practical: 30	Project: 0	Total: 60 Hours

REFERENCES:

- 1. Suresh Kumar Mukhiya, Usman Ahmed, "Hands-On Exploratory Data Analysis with Python", Packt Publishing, 2020.
- 2. Jake Vander Plas, "Python Data Science Handbook: Essential Tools for Working with Data", Oreilly, 1st Edition, 2016.
- 3. Catherine Marsh, Jane Elliott, "Exploring Data: An Introduction to Data Analysis for Social Scientists", Wiley Publications, 2nd Edition, 2008.

ONLINE COURSES:

- 1. https://www.coursera.org/specializations/data-analysis-visualization-foundations
- 2. https://www.coursera.org/learn/data-analysis-and-visualization-with-power-bi
- 3. https://onlinecourses.nptel.ac.in/noc22 cs32/preview.

(6 Hours)

(6 Hours)

30 Hours

(6 Hours)

U18AIE0220	BUSINESS INTELLIGENCE FOR DECISION-	L	Т	Р	J	C
	MAKING	2	0	2	0	3

COURS	SE OUTCOMES
After su	ccessful completion of this course, the students should be able to
CO1:	Analyze real-world business problems and models with analytical solutions. (K4)
CO2:	Evaluate the business processes for extracting Business Intelligence(K4)
CO3:	Apply predictive analytics for business forecasting. (K3)
CO4:	Apply analytics for supply chain and logistics management(K3)
CO5:	Use analytics for marketing and sales. (K3)

Pre-requisite: U18CSI2201- Python Programming

	(S/M	CO/PO MAPPING (S/M/W indicates strength of correlation) S-Strong, M-Medium, W-Weak											CO/PSO Mapping			
COs	PROGRAMME OUTCOMES (POs)												PSOs			
	PO1	PO2	PO3	PO4	PO5	PO6	PO7	PO8	PO9	PO10	PO11	PO12	PSO1	PSO2	PSO3	
C01	S	S			S	S				S		S				
CO2				S												
CO3			S			S										
CO4			S		S								S			
CO5			S		S								S			

Course Assessment methods

Direct	
--------	--

- 1. Continuous Assessment Test I, II
- 2. Lab Assignment, Lab assessment, Open book test, Written tests (Theory)
- 3. End Semester Examination

Indirect

1. Course-end survey

THEORY COMPONENT CONTENTS

INTRODUCTION TO BUSINESS ANALYTICS

(6 Hours)

Analytics and Data Science – Types of Analytics – Business Problem Definition – Data Collection – Data Preparation – Hypothesis Generation – Modeling – Validation and Evaluation – Interpretation – Deployment and Iteration

BUSINESS INTELLIGENCE

(6 Hours)

Data Warehouses and Data Mart - Knowledge Management – Types of Decisions - Decision-Making Process - Decision Support Systems - Business Intelligence - OLAP - Analytic functions.

BUSINESS FORECASTING AND COMPETITIVE ANALYSIS

Introduction to Business Forecasting and Predictive Analytics - Logic and Data-Driven Models -Data Mining and Predictive Analysis Modelling -Machine Learning for Predictive Analytics-Industry analysis- Profit Frontier, Risk vs Return, Competition Positioning- Enterprise Diagnosis.

HR ANALYTICS

Human Resources – Planning and Recruitment – Training, and Development - Supply chain network - Planning Demand, Inventory and Supply – Logistics – Analytics applications in HR- Applying HR Analytics to predict the demand for talent.

MULTIVARIATE AND TIME SERIES ANALYSIS

Introducing a Third Variable - Causal Explanations - Three-Variable Contingency Tables and Beyond - Longitudinal Data - Fundamentals of TSA - Characteristics of time series data - Data Cleaning – Time-based indexing – Visualizing – Grouping – Resampling

LAB CONTENTS:

30 Hours

To explore, load, cleanse, transform, and integrate datasets into the Qlik BI tool, designing interactive dashboards with KPIs, advanced chart types, and predictive analytics capabilities for comprehensive data analysis and dynamic exploration.

Sample Experiment:

- 1. Explore the interface and basic features of the BI tool(Qlik)
- 2. Load and visualize a sample dataset.
- 3. Import a dataset into the BI tool. And Cleanse data by handling missing values, outliers, and inconsistencies.
- 4. Transform data to suit BI reporting requirements and Design a dashboard with key performance indicators (KPIs).
- 5. Develop interactive dashboards for dynamic data exploration.
- 6. Integrate data from various sources for comprehensive analysis
- 7. Implement advanced chart types (treemaps, heatmaps, etc.).
- 8. Apply BI tools for forecasting and predictive analytics.

Theory: 30Tutorial: 0P	Practical: 30 Pro	oject: 0 Total: 60 H	lours
------------------------	-------------------	----------------------	-------

(6 Hours)

(6 Hours)

(6 Hours)

REFERENCES:

- 1. R. Evans James, Business Analytics, 2nd Edition, Pearson, 2017
- 2. R N Prasad, Seema Acharya, Fundamentals of Business Analytics, 2nd Edition, Wiley, 2016
- 3. Philip Kotler and Kevin Keller, Marketing Management, 15th edition, PHI, 2016
- 4. VSP RAO, Human Resource Management, 3rd Edition, Excel Books, 2010.
- 5. Mahadevan B, "Operations Management -Theory and Practice", 3rd Edition, Pearson Education, 2018.

ONLINE COURSES:

- 1. https://www.coursera.org/learn/data-analytics-business
- 2. https://www.coursera.org/learn/foundations-of-business-intelligence
- 3. https://www.coursera.org/specializations/bi-foundations-sql-etl-datawarehouse

U18AIE0021	DATA ETHICS AND PRIVACY	L	T	P	J	C
		3	0	0	0	3

	SE OUTCOMES accessful completion of this course, the students should be able to
CO1:	Develop an awareness of the impact of data-related decisions on individuals and society
CO2:	Identify the challenges and consequences of Biased datasets. (K4)
CO3:	Examine the importance of Data Security and Accuracy (K3)
CO4:	Apply the aspects of distributed data and associated risks(K3)
CO5:	Apply the knowledge of encryption for data(K3)

Pre-requisite: U18ITI4303- Database Management Systems

		PO MA /W indi		CO/PSO Mapping											
COs	PRO	GRAN		PSOs											
	PO1	PO2	PO3	PO4	PO5	PO6	PO7	PO8	PO9	PO10	PO11	PO12	PSO1	PSO2	PSO3
C01	S		М							М		М	S		S
CO2	s		М							М		М	S		S
CO3		S		М											
CO4		S		М											

Course Assessment methods

Direct	
1. Continuous Assessment Test I, II	
2. Lab Assignment, Lab assessment, Open book test, Written tests (Theory)	
3. End Semester Examination	
Indirect	
1. Course-end survey	

THEORY COMPONENT CONTENTS

DATA BIAS

Introduction,- Data vs Information vs Facts- Algorithmic Bias- Privacy- Biased Datasets- Purpose of Corporation/AI- Fairness, Predictive Analytics & Mistakes- Surveillance & Power- Disparate Treatment/Impact

ETHICS IN DATA SCIENCE

Ethics in data management- Role of AI Ethics in Corp- Privacy & Shared Responsibility-Surveillance/Power and Shared Responsibility- Disparate Treatment/Impact- Economics of Trust-Transparency vs accountability.

ACCURACY AND PRIVACY

Creating & Measuring Accuracy- Data Science Ethics- Data Science Hate Privacy- Respecting Data Science- Misconceptions About Data Science Ethics- Accountability and Governance- Data Provenance and Aggregation.

PRIVACY ATTACKS

Defining Differential Privacy- Privacy Loss- Privacy attacks- Types of privacy attacks- Privacy-Aware Machine Learning and Data Science- Architecting Privacy in Data and Machine Learning-Open Source Libraries for PPML Projects- Distributed Data- Federated Learning.

DATA ENCRYPTION FOR PRIVACY

(9 Hours) Encrypted Computation- Types of Encrypted Computation- Real-World Encrypted Computation-Navigating the Legal Side of Privacy- GDPR: An Overview- Privacy and Practicality Considerations- Getting Practical: Managing Privacy and Security Risk. **Total: 45 Hours** Theory: 45 **Tutorial: 0** Practical: 0 **Project: 0**

REFERENCES:

- 1. Katharine Jarmul, Practical Data Privacy Released April 2023 Publisher(s): O'Reilly Media, Inc. ISBN: 9781098129460
- 2. Loukides, Mike, Hilary Mason, and DJ Patil. 2018. Ethics and Data Science. Sebastopol, CA: O'Reilly Media.

ONLINE COURSES:

- 1. https://www.coursera.org/learn/data-science-ethics
- 2. https://www.coursera.org/learn/northeastern-data-privacy

(8 Hours)

(9 Hours)

(9 Hours)

(10 Hours)

Network and Distributed Computing

L	Т	Р	J	C
2	0	2	0	3

COURSE OUTCOMES

CO1: Interpret Ethereum components required to design a smart contract [K3]

CO2: Design and develop smart contracts using Solidity programming. [K3]

CO3: Create and deploy a DApp on a Ethereum test network. [K3]

CO4: Deploy and manage Ethereum blockchain networks using Ganache and Truffle. [K3]

COs					Prog	ramme	Outco	mes(PC	Os)					PSO(IT)
	PO1	PO2	PO 3	PO4	PO5	PO6	PO7	PO8	PO9	PO10	PO11	PO12	PSO1	PSO2	PSO3
CO1	S					М							М		
CO2	S		М			S	М						М		
CO3	S	М	М		М	М	М	S		М		S	М		
CO4	S	S	S		М	М	М	S	S	S	М	S	М		

Pre-requisite: U18ITE0007 Blockchain Technology

THEORY COMPONENT CONTENT

ETHEREUM FOUNDATIONS

Ethereum Eco System – Components – Ethereum Virtual Machine (EVM) – Ethereum and Turing Completeness – Smart Contract Basics – Smart Contract Lifecycle – Structure of Smart Contract. Ether currency units - Ethereum wallets – Ethereum accounts – Ethereum Tokens – Transactions, Gas and Fees – Ethereum mining - Externally owned accounts and contracts.

SMART CONTRACT DEVELOPMENT

Building a smart contract with Solidity – Ethereum Contract ABI – Programming with Solidity: Data Types & Variables – Operators – Control Structures - Predefined Global variables – Storage & Memory - Contracts – Functions – Function Modifiers - Constructor – Inheritance -

Signature of BOS Chairman, IT

(11 Hours)

(8 Hours)

Events and $\log s - Error$ handling - Inter-contract execution - Libraries and Ethereum package manager - Tokens - Introduction to Ethereum Name Service (ENS) - Designing Smart Contracts.

BUILDING DAPP AND WEB 3

(11 Hours)

Running an Ethereum Client: Go Ethereum (Geth) - Processing and deploying smart contracts in Remix IDE. Introduction to Web3 - Using the web3.js javascript library - Generating Ethereum accounts.

Truffle Framework & Ganache: Environment Setup for Truffle & Ganache, Truffle Project Creation, – Truffle Compile – Migrate and Create Commands - Decentralized App Creation: Smart Contract Creation, Front-End Creation, Connecting Smart Contract with Front-End Application – Deploying DApp – Validation – Testing of DApp.

REFERENCES

- 1. Mastering Ethereum: Building Smart Contracts and DApps by Andreas M. Antonopoulos, Gavin Wood, 2018, O'Reilly Media
- 2. Modi, Ritesh, Solidity Programming Essentials: A beginner's guide to build smart contracts for Ethereum and Blockchain, 2018, Packt Publishing Ltd, United Kingdom
- 3. Imran. Bashir. Mastering block chain: Distributed Ledger Technology, Decentralization, and Smart Contracts Explained. Packt Publishing, 2nd Edition, 2018

ONLINE LEARNING MATERIALS

- 1. <u>https://www.coursera.org/learn/decentralized-apps-on-blockchain?specialization=blockchain</u>
- 2. <u>https://www.coursera.org/learn/smarter-contracts#syllabus</u>
- 3. <u>https://101blockchains.com/course/smart-contracts-development</u>
- 4. <u>https://www.tcsion.com/courses/industry-honour-course/ethereum-smart-contracts/</u>
- 5. <u>https://onlinecourses.swayam2.ac.in/aic21_ge01/preview</u>
- 6. <u>https://trufflesuite.com/docs/truffle/</u>

Sample List of Experiments

30 Hours

- 1. Getting Started with MetaMask
 - a. Creating a Wallet
 - b. Interacting with Remix IDE
 - c. Switching Networks
 - d. Getting some Test Ethers
 - e. Sending Ether from MetaMask
 - f. Exploring the transaction details of an account
- 2. Building smart contract using Solidity, compiling and deploying it on Remix IDE
- 3. Use of setter and getter functions to interact with the contracts.
- 4. Smart contract to withdraw funds from a contract to a restricted account, preferably the owner's, with different levels of security restrictions.
- 5. Build a DApp and deploy a smart contract on an external blockchain by using Ganache and Truffle. Interact with a front end developed using Web 3.js.

Theory:30 Tutorial:0 Practical:30	Project:0	Total: 60 Hours	
-----------------------------------	-----------	-----------------	--

U18ITE0019 DECENTRALIZED FINANCE

COURSE OUTCOMES

CO1: Interpret the features of decentralized finance required to build its infrastructure. [K3]

CO2: Examine key trends and basic primitives of decentralized finance to design innovative financial solutions. [K3]

CO3: Apply diverse DeFi operations for providing blockchain-based financial solutions. [K3]

CO4: Identify the risks associated with decentralized finance. [K3]

CO5: Analyse ethical and regulatory issues associated with Decentralized Finance. [K4]

Pre-requisite: U18ITI4204-Computer Networks

COs					Prog	ramme	Outco	mes(P	Os)	PSO(IT)					
	PO1	PO2	PO3	PO4	PO5	PO6	PO7	PO8	PO9	PO10	PO11	PO12	PSO1	PSO2	PSO3
CO1	M												М		
CO2	S	М										М	M		
CO3	S	М					М		М	М				М	
CO4	M			M		М		М	M	М				M	
Co5	М			М		М		М	М	М				М	

THEORY COMPONENT CONTENT

DECENTRALIZED FINANCE(DEFI) INFRASTRUCTURE (8 Hours)

Issues in Centralized Finance – History and Overview of Decentralized Finance - Overview of Cryptocurrency – Cryptographic hashing – Proof of work – Smart Contracts – Gas - Stable coins – Tokenomics – Altcoins - Blockchain and DeFi

DEFI PRIMITIVES

Transactions – Fungible tokens – NonFungible tokens – custody – Supply adjustment – Incentives – Swap – Collateralized loans – Flash loan - Problems solved by DeFi- Ineffeciency – Limited Access – Opacity – Centralized control and lack of Interoperability

DEFI OPERATIONS

Signature of BOS Chairman, IT

L T P J C 3 0 0 0 3

(8 Hours)

(10 Hours)

Credit /Lending and borrowing protocols – Decentralized Exchanges – Derivatives – Tokenization – Hot and cold wallets – Moving centralized exchanges funds to blockchain - Automated market makers – Bridging – Staking - Oracles

DECENTRALIZED IDENTITY AND SECURITY (10 Hours)

Decentralized Identity (DID) – Security risks and measures in DeFi – Smart contract risk – Governance risk – Oracle risk – scaling risk – DEX risk – Custodial risk – Regulatory risk. Smart Contract Auditing – Yield Farming strategies – Liquidity mining

REGULATORY AND ETHICAL CONSIDERATIONS (9 Hours)

Global Regulations – Ethical issues – DAO – Government mechanisms – Crypto hackers – DeFi Usecases -Case study: Crypto Exchange Platforms and Gitcoin

REFERENCES

- 1. Campbell R. Harvey, Ashwin Ramachandran, Joey Santoro, Vitalik Buterin, "DeFi and the Future of Finance", Wiley 1st Edition.
- 2. Melanie Swan, Blockchain: Blueprint for a new economy, Shroff Publisher/O'Reilly Publisher.
- 3. Ron Quaranta, Blockchain in Financial Markets and Beyond: Challenges and Applications, Risk Books Publisher.
- Richard Hayen, Blockchain & FinTech: A Comprehensive Blueprint to Understanding Blockchain & Financial Technology - Bitcoin, FinTech, Smart Contracts, Cryptocurrency, Risk Books Publisher.

ONLINE LEARNING MATERIALS

- 1. <u>https://www.udemy.com/course/masteringdefi/</u>
- 2. <u>https://www.coursera.org/specializations/decentralized-finance-duke</u>
- 3. <u>https://101blockchains.com/ebooks/decentralized-finance-defi-guide/</u>

Cloud Computing

U18ITE0220	VIRTUALIZATION AND RESOURCE	L	Τ	Р	J	С
	MANAGEMENT	2	0	2	0	3

COURS	SE OUTCOMES
After su	accessful completion of this course, the students should be able to
CO1:	Analyze the use of different resource virtualizations used in cloud environment [K4].
CO2:	Apply the factors of cloud economics on migration and development [K3].
CO3:	Develop applications in different public cloud platform [K3].
CO4:	Select appropriate service model for an application[K3].
CO5:	Choose a suitable cloud service provider based on application domain[K3].

Pre-requisite : U18ITT3001-Computer Architecture

COs		O MAI	CO/I	CO/PSO Mapping											
	PRO	GRAM		PSOs											
	PO1	PO2	PO3	PO4	PO5	PO6	PO7	PO8	PO9	PO10	PO11	PO12	PSO1	PSO2	PSO3
C01	S				M			М			М	S			
CO2	S	М									М	S			
CO3	S			М			М	М	M			S			М
CO4	S	М			M						М	S			М
CO5	S		М	М				М			М				М

Course Assessment methods

- 7. Continuous Assessment Test I, II
- 8. Lab Assignment, Lab assessment, Open book test, Written tests (Theory)
- 9. End Semester Examination

Indirect

1. Course-end survey

THEORY COMPONENT CONTENTS VIRTUALIZATION 4 Hours Roles of Virtualization, Hypervisor, Types of Virtualization - Server virtualization - Storage virtualization – Network virtualization – Desktop virtualization – Application Virtualization. **CLOUD ECONOMICS AND MIGRATION 5** Hours Cost models and optimization, Economies of Scale, Resource Optimization, Reduced Capital Expenditure - Total Cost of Ownership (TCO), Cost Transparency and Management, Risk Mitigation and Security, Performance vs. Cost Trade-offs. Cloud Migration Strategies, Iterative Seven-step Model of Migration into the Cloud, Assessment and Planning, Choosing the Right Cloud services and Provider, Change Management and Training, Performance and Monitoring, Testing and Validation, Backups, Post-Migration Optimization. **INFRASTRUCTURE AS A SERVICE** 7 Hours Compute: AWS EC2, Azure Virtual Machines, Google Compute Engine. Containers -Microservices, Docker, Kubernetes containers. Storage: Amazon EBS, Amazon S3, Azure disk storage, Google cloud storage. Autoscaling – AWS autoscaling, Azure app service, Google compute engine. Load balancing – AWS ELB, Azure traffic manager, Google cloud load balancer. Network: Amazon VPC, Azure virtual network, Google cloud VPN. PLATFORM AS A SERVICE 7 Hours PaaS: Serverless computing - AWS Lambda, Azure functions, Google Cloud functions, AWS Apprunner, Elastic beanstalk, Google App engine, Google Cloud Functions, Amazon RDS, DynamoDB, Azure SQL database, Azure CosmosDB, Google cloud SQL, Google cloud database. **SOFTWARE AS A SERVICE** 7 Hours Amazon chime, Workmail, Workdocs, Microsoft 365, Microsoft power platform, Azure active directory, Azure DevOps, Azure IoT central, Azure cost management, Google Maps platform, Google workspace, Google analytics, Google cloud identity, Google Cloud search, Firebase. LAB CONTENTS: **30 Hours** Few exercise related to AWS, Azure, Google platform services that fall under IaaS, PaaS and SaaS. Sample Experiment: 1. Demonstrate the virtualization by enabling the OS virtualization on single machine by creating instances oracle virtual box/VMware. 2. Installation of VM Ware/ virtual box and implement multiple OS. 3. Creating VMs in public cloud. 4. Deploying application in Docker/Kubernetes.

5. Static Web site hosting

- 6. Dynamic Website hosting
- 7. Balancing network traffic using load balancer
- 8. Scale the Compute resource with auto scaling
- 9. E-mail notification using serverless architecture.
- 10. Configuring a cloud network

100 comigani				
Theory: 30	Tutorial: 0	Practical: 30	Project: 0	Total: 60 Hours

REFERENCES:

- 1. Dr. Rajesh Kumar Pathak, "Cloud Computing Fundamentals, Notion Press, 2023.
- 2. A. B. Lawal, "Cloud Computing Fundamentals: Learn the Latest Cloud Technology and Architecture with Real-World Examples and Applications", A. B. Lawal publication, 2020.
- 3. Rajkumar Buyya, Christian Vecchiola, S.Thamarai Selvi, "Mastering Cloud Computing: Foundations and Applications Programming", Morgan Kaufmann publications, 2013.
- 4. Cloudonomics: The Business Value of Cloud Computing" by Joe Weinman, John Wiley & Sons Inc, 2012.
- 5. Mastering AWS Development" by Uchit Vyas, Ingram short title, 2015.
- 6. Microsoft Azure Essentials Fundamentals of Azure, Second Edition" by Michael Collier and Robin Shahan, Microsoft Press, 2015.
- 7. Google Cloud Platform for Developers: Build highly scalable cloud solutions with the power of Google Cloud Platform" by Ted Hunter and Steven Porter, Packt Publishing Limited, 2018.

ONLINE COURSES:

- 1. https://www.coursera.org/learn/cloud-computing-basics
- 2. https://www.coursera.org/learn/meta-cloud-computing
- 3. https://www.coursera.org/learn/cloud-computing-foundations-duke
- 4. https://www.coursera.org/browse/information-technology/cloud-computing
- 5. https://www.mygreatlearning.com/cloud-computing/courses
- 6. <u>http://www.infocobuild.com/education/audio-video-courses/computer-</u> science/CloudComputing-IIT-Kharagpur/lecture-12.html
- 7. <u>https://www.coursera.org/specializations/aws-fundamentals</u>
- 8. https://www.coursera.org/learn/cloud-azure-intro
- 9. https://www.coursera.org/learn/gcp-infrastructure-foundation

CLOUD INFRASTRUCTURE AND ARCHITECTURE

L	Τ	Р	J	С
2	0	2	0	3

	SE OUTCOMES
After su	accessful completion of this course, the students should be able to
CO1:	Construct the architecture for a private cloud [K3]
CO2:	Develop a cloud environment at small scale [K3]
CO3:	Inspect Security of services and applications in private cloud [K4]
CO4:	Make use of concepts and features related to Virtualized datacenter to configure cloud storage [K3].
CO5:	Build environment to manage IT resources [K3].

Pre-requisite : U18ITT3001-Computer Architecture

	CO/PO MAPPING (S/M/W indicates strength of correlation) S-Strong, M-Medium, W-Weak PROGRAMME OUTCOMES (POs)										CO/PSO Mapping PSOs				
COs															
	PO1	PO2	PO3	PO4	PO5	PO6	PO7	PO8	PO9	PO10	PO11	PO12	PSO1	PSO2	PSO3
CO1			М					М	М		М		М		
CO2			М	М	M		М		M		М		М		
CO3			М		M	М	М		М		М				М
CO4			М						M		М				
CO5			М		М		М		M		М		М		

Course Assessment methods

Direct	
1.	Continuous Assessment Test I, II
2.	Lab Assignment, Lab assessment, Open book test, Written tests (Theory)
3.	End Semester Examination
Indirect	
1. Course	-end survey

INTRODUCTION TO CLOUD INFRASTRUCTURE	7 Hours
Introduction to cloud Infrastructure/virtual infrastructure, General Architecture	of virtual
infrastructure: Architecture of OpenStack, project, services, mode of deployment,	workflow,
Openstack Components: Nova, Swift, cinder, Nuetron, Glance, Keystone, Horizon. V	
environment with KVM. OpenStack API.	
CLOUD COMPUTE ARCHITECTURE	7 Hours
Configuring Horizon Dashboard, OpenStack CLI client - Create and manage flavo	ors, compute
instances, generate and manage SSH keys, accessing instances, configure an instance w	ith a floating
IP address, create instances with security groups, manage Nova host consoles, instance	e snapshots.
Openstack image service: image repository, manage images, metadata, image type	es, bundling,
exporting, migrating images.	
CLOUD STORAGE ARCHITECTURE	8 Hours
Swift: features, architecture of swift, swift installation and configuration, data managem	ent lifecycle,
backup and archival, media storage with swift. Use the command line client to upload	•
files to Swift containers, manage permissions on a container in object storage,	U
Cinder: Architecture of cinder clock storage, Volume provisioning and management	- create and
manage volumes, attach volumes to instances, manage volume quotas, backup and rest	
manage volume snapshots.	,
CLOUD NETWORK ARCHITECTURE	8 Hours

(

THEORY COMPONENT CONTENTS

Software defined networking, Neutron Architecture, Manage network resources, create external/public networks, create project networks, create project routers, attach routers to public and project networks, manage network services for a virtual environment, manage network quotas, manage network interfaces on compute instances, create and manage project security groups and rules, assign security group to instance, create and manage floating IP addresses, assign floating IP address to instance, detach floating IP address from instance. Identity and access managementkeystone: users, roles, groups.

LAB CONTENTS:

Deployment of OpenStack components.

Sample Experiment:

- 1. Configure NOVA compute Node
- 2. Configure Swift object storage
- 3. Construct a cinder block node
- 4. Build a horizon node Monitor node
- 5. Launching an instance- Register an account at OpenStack, Create SSH Key, validate network.
- 6. Sharing project environment among multiple users.

Theory: 30	Tutorial: 0	Practical: 30	Project: 0	Total: 60 Hours

Signature of BOS Chairman, IT

30 Hours

REFERENCES:

- 1. Ben Silverman, Michael Solberg, "OpenStack for Architects :Design Production-ready Private Cloud Infrastructure", 2nd Edition, Packt Publishing, 2018.
- 1. Michael Solberg, Ben Silverman, "OpenStack for Architects", Packt Publishing, 2017
- 2. Alok Shrivastwa, Sunil Sarat, Kevin Jackson, Cody Bunch, Egle Sigler, Tony Campbell, "OpenStack: Building a Cloud Environment", Packt Publishing, 2016
- 3. James Denton, "Learning OpenStack Networking (Neutron)", Packt Publishing, 2015.

ONLINE COURSES:

1. https://www.coursera.org/learn/juniper-openstack-and-kubernetes?

U18ITE0222	CLOUD STORAGE MANAGEMENT	L	Т	Р	J	С
		2	0	2	0	3

	SE OUTCOMES uccessful completion of this course, the students should be able to
CO1:	Make use of cloud storage technologies in applications [K3].
CO2:	Correlate different storage networking technologies [K3].
CO3:	Make use of the design principles of virtualization techniques in cloud resource management [K3]
CO4:	Analyze different cloud storage life cycle strategies [K4].
CO5:	Select appropriate backup and recovery strategies [K3].

Pre-requisite : U18ITI3001-Computer Architecture

	CO/PO MAPPING (S/M/W indicates strength of correlation) S-Strong, M-Medium, W-Weak										CO/PSO Mapping					
COs	PRO	PROGRAMME OUTCOMES (POs)											PSOs			
	PO1	PO2	PO3	PO4	PO5	PO6	PO7	PO8	PO9	PO10	PO11	PO12	PSO1	PSO2	PSO3	
C01	S					М			М		М				М	
CO2	М	М	М							М		М				
CO3	М	S	S				М						М			
CO4	М				М								М			
CO5	М	М											М			

Course Assessment methods

Direct
1. Continuous Assessment Test I, II
2. Lab Assignment, Lab assessment, Open book test, Written tests (Theory)
3. End Semester Examination
Indirect
1. Course-end survey

		7 TT
INTRODUCTION TO CLOUD ST	IORAGE	7 Hours
traditional storage vs. cloud storage	- Advantages and challenges of cloud storage - 0 , Evolution of Storage Architecture, Data Center and object storage - Storage protocols (iSCSI, NFS sups in the cloud.	Infrastructure
STORAGE NETWORKING TEC	HNOLOGIES	8 Hours
Systems and Network File Sha Implementations, NAS File-Sharing Virtualization. Fibre Channel Storag Evolution, Components of FC SA	I-Purpose Servers versus NAS Devices, Benefits aring, Components of NAS, NAS I/O Op g Protocols, Factors Affecting NAS Performanc ge Area Networks: Fibre Channel Overview, The AN, FC Connectivity, Switched Fabric Ports, I ritched Fabric Login Types, Zoning, FC SAN ECOF: iSCSI ECIP ECOF	eration, NAS e, File-Leve e SAN and Its Fibre Channe
LIFE CYCLE MANAGEMENT A		8 Hours
Introduction to storage tiers, Differ	rent Storage Classes Offered by Cloud Providers - Jse Cases - Access Control and Security - Identi	
BACKUP AND DISASTER RECO	OVERY	7 Hours
Cycle, Failure Analysis, Business In Backup Purpose, Backup Consider	: Information Availability, BC Terminology, BC npact Analysis, BC Technology Solutions. Backup ations, Backup Granularity, Recovery Considera Backup and Restore Operations, Backup, Backup, Backup, Backup	o and Archive tions, Backup
Environments, Backup Targets, Environments, Data Archive, Archiv		
Environments, Backup Targets, Environments, Data Archive, Archiv LAB CONTENTS:	ring Solution Architecture.	30 Hours
Environments, Backup Targets, Environments, Data Archive, Archiv LAB CONTENTS: Attaching volume to instances, Creat		30 Hours ng different

Theory: 30	Tutorial: 0	Practical: 30	Project: 0	Total: 60 Hours
REFERENCE	S:			
1. Data Dim Sciet 2. Clou Mich	Intensive Storage osthenis P. Kyriaz nce Reference, 20 Id Storage Manage nael Corey, Packt I	ement in Contemporary Publishing, 2012.	vitis, Theodora Varva IT Environments by	rigou, Business Michael O'Dell and
Scien 4. Infor	nce+Business Med	Escalante Handbook o lia, LLC 2010 Id Management by Emo		
ONLINE COU	RSES:			
2. https://w 3. https://w	ww.udemy.com/c ww.coursera.org/l	learn/data-storage-micr ourse/introduction-to-c learn/cloud-storage-big /course/linkedin-learni	loud-storage-apps-a-t -data-analysis-sql	C

U18ITE0323	CLOUD APPLICATION DEVELOPMENT	L	Τ	P	J	C
		2	0	0	2	3

	<u>COURSE OUTCOMES</u> After successful completion of this course, the students should be able to								
CO1:	Analyse the use cases for cloud application development [K4]								
CO2:	Compare web and cloud application and analyze appropriate cloud platforms requirements [K3]								
CO3:	Build applications using APIs and Cloud services [K3]								
CO4:	Apply agile application development and manage application life cycle using DevOps [K3]								

Pre-requisite : U18ITI7202-Cloud Computing

		CO/PO MAPPING (S/M/W indicates strength of correlation) S-Strong, M-Medium, W-Weak										CO/P	SO Map	ping	
COs	PROGRAMME OUTCOMES (POs)											PSOs			
1	PO1	PO2	PO3	PO4	PO5	PO6	PO7	PO8	PO9	PO10	PO11	PO12	PSO1	PSO2	PSO3
C01		М	М										М		
CO2		M M S M													
CO3	M				S							S		М	
CO4		S			М					М					

Course Assessment methods

Direct							
1. Continuous Assessment Test I, II							
2. Mini Project							
3. End Semester Examination							
Indirect							
1. Course-end survey							

Signature of BOS Chairman, IT

INTRODUCTION TO APLLICATION DESIGN

Business case for implementing cloud application, Requirements, collection for cloud application development, Cloud service models and deployment models, Open challenges in Cloud Computing: Cloud inter-operability and standards, scalability and fault tolerance, security, trust and privacy.

APPLICATION DEVELOPMENT FRAMEWORK

Accessing the clouds: Web application vs Cloud Application, Frameworks: Model View Controller (MVC), Struts, Spring. Cloud platforms in Industry - Google AppEngine, Microsoft Azure, Openshift, Cloud Foundry.

CLOUD SERVICE DELIVERY ENVIRONMENT AND API

Storing objects in the Cloud, Session management, Working with third party APIs: Overview of interconnectivity in Cloud ecosystems. Facebook API, Twitter API, Google API. Architecting for the Cloud: Best practices Best practices in architecture cloud applications in AWS cloud, Amazon Simple Queue Service (SQS), RabbitMQ, Amazon Simple Notification Service (Amazon SNS), multi-player online game hosting on cloud resources, Building content delivery networks using clouds.

DEVOPS IN CLOUD

Continuous Integration/Continuous Deployment (CI/CD), collaboration among development, operation and other stakeholders, Agile and lean principles: Embracing agile methodologies and lean practices enable faster development and delivery cycles. Automating development pipelines, Monitoring a Logging, Implementing monitoring solutions for cloud applications, Containerization: Docker basi and container orchestration with Kubernetes.

PROJECT CONTENTS:

Projects involving Google AppEngine, Microsoft Azure, Openshift, Cloud Foundry services will be done.

Theory: 30	Tutorial: 0	Practical: 0	Project: 30	Total: 60 Hours

REFERENCES:

- 1. Cloud Application Architectures: Building Applications and Infrastructure in the Cloud by George Reese, Oreilly Publication, 2021.
- 2. Continuous Delivery: Reliable Software Releases through Build, Test, and Deployment Automation by Jez Humble and David Farley, 2020.

ONLINE COURSES:

- 1. 1. https://www.coursera.org/specializations/ibm-cloud-application-development-foundations
- 2. https://www.udemy.com/course/cloud-computing-development-essentials/
- 3. https://www.coursera.org/learn/cloud-native-devops-agile-nosql?specialization=ibm-cloudapplication-development-foundations
- 4. https://www.edx.org/certificates/professional-certificate/ibm-cloud-and-applicationdevelopment-foundations

8 Hours

8 Hours

6 Hours

8 Hours

30 Hours

U18ITE0224	CLOUD SECURITY	L	Τ	Р	J	C
		2	0	2	0	3

	<u>COURSE OUTCOMES</u> After successful completion of this course, the students should be able to								
CO1:	Analyze the security breaches of IaaS, PaaS and SaaS. [K4]								
CO2:	Apply various data encryption methods and security mechanisms to get the administrative control using IAM service.[K3]								
CO3:	Inspect compliance, governance and risk management [K4]								
CO4:	Make use of CI/CD pipeline in application security [K3].								
CO5:	Analyze security in edge computing [K4]								

Pre-requisite : U18ITI7202-Cloud Computing

	CO/PO MAPPING (S/M/W indicates strength of correlation) S-Strong, M-Medium, W-Weak										CO/F	CO/PSO Mapping			
COs	PRO	GRAM	ME OU	тсом	IES (PO	Os)								PSC)s
	PO1	PO2	PO3	PO4	PO5	PO6	PO7	PO8	PO9	PO10	PO11	PO12	PSO1	PSO2	PSO3
CO1				М											М
CO2			М			М						М			
CO3		S M M												М	
CO4		S		М									М		
CO5		М			М										

Course Assessment methods

Direct

- 1. Continuous Assessment Test I, II
- 2. Lab Assignment, Lab assessment, Open book test, Written tests (Theory)
- 3. End Semester Examination

Indirect

1. Course-end survey

THEORY COMPONENT CONTENTS

Overview of cloud computing and its security challenges - Importance of cloud security for organizations - Shared responsibility model in cloud security. Cloud Service Models and Security Security considerations for laaS, PaaS, and SaaS, Risks and security measures specific to eacleservice model, Case studies highlighting security vulnerabilities in cloud services. CLOUD SECURITY ARCHITECTURE AND DATA PROTECTION 6 Hours Designing secure cloud architectures, Identity and access management (IAM) in the cloud Network security in a cloud environment. Encryption techniques for data at rest and in transit Key management best practices, Data loss prevention (DLP) strategies in the cloud. 6 Hours Compliance requirements in the cloud (e.g., GDPR, HIPAA), Risk assessment and management in cloud environments. 6 Hours Security considerations in cloud-native application development, Implementing security in Cl/CD pipelines, Best practices for DevSecOps 6 Hours Security considerations in cloud-native application development, Implementing security in Cl/CD pipelines, Best practices for DevSecOps in the cloud. 6 Hours Edge computing and its security implications, Zero-trust security models in the cloud, Future direct and trends in cloud security. 30 Hours Securing Free tier account, IAM, account bills, instances within Virtual Private Cloud, Role based access control with cloud platform 1AM, Instance with firewall rules, Data encryption and decryption using cloud platform IAM, Instance with firewall rules, Data encryption and decryption using rest eric account is cloud platform 5. Securing free tier account in cloud platform S	INTRODUCTION TO CLOUD SECURITY	6 Hours
Security considerations for IaaS, PaaS, and SaaS, Risks and security measures specific to each service model, Case studies highlighting security vulnerabilities in cloud services. CLOUD SECURITY ARCHITECTURE AND DATA PROTECTION 6 Hours Designing secure cloud architectures, Identity and access management (IAM) in the cloud Network security in a cloud environment. Encryption techniques for data at rest and in transit Key nanagement best practices, Data loss prevention (DLP) strategies in the cloud. COMPLIANCE, GOVERNANCE, AND RISK MANAGEMENT 6 Hours Compliance requirements in the cloud (e.g., GDPR, HIPAA), Risk assessment and management is cloud environments. Implementing governance frameworks for cloud security. Cloud-specific threat and vulnerabilities, Security monitoring and logging in the cloud, Incident response planning and execution in cloud environments. SECURE DEVELOPMENT AND DEVSECOPS 6 Hours Security considerations in cloud-native application development, Implementing security in CI/CD pipelines, Best practices for DevSecOps in the cloud. EMERGING TRENDS AND FUTURE OF CLOUD SECURITY 6 Hours Securing rece tier account, IAM, account bills, instances within Virtual Private Cloud, Role based access control with cloud platform IAM, Instance with firewall rules, Data encryption and decryption using cloud platform IAM, Instance with firewall rules, Data encryption and decryption using free tier account in cloud platform within Virtual Private Cloud 6. Implementing role based access control with cloud platform 5. Securing instances with firewall rules 8. Data encryption and decryption within Virtual Private Cloud 6. Implementing role based access control with cloud platform With Cloud platform 9. Securing instances with firewall rules 8. Data encryption and decryption wing cloud platform S 9. Securing and restricting access to storage		
service model, Case studies highlighting security vulnerabilities in cloud services. 6 Hours CLOUD SECURITY ARCHITECTURE AND DATA PROTECTION 6 Hours Designing secure cloud architectures, Identity and access management (IAM) in the cloud Network is a cloud environment. Encryption techniques for data at rest and in transit Key management best practices, Data loss prevention (DLP) strategies in the cloud. COMPLIANCE, GOVERNANCE, AND RISK MANAGEMENT 6 Hours Compliance requirements in the cloud (e.g., GDPR, HIPAA), Risk assessment and management in cloud environments. 6 Hours Compliance requirements in the cloud (e.g., GDPR, HIPAA), Risk assessment and management in cloud environments. 6 Hours Security monitoring and logging in the cloud, Incident response planning and execution in cloud environments. 6 Hours Security considerations in cloud-native application development, Implementing security in Cl/CD pipelines, Best practices for DevSeCOPs in the cloud. 6 Hours Edge computing and its security implications, Zero-trust security models in the cloud, Future direct and trends in cloud security. 30 Hours Securing Free tier account, IAM, account bills, instances with firewall rules , Data encryption and decryption using cloud platform, restricting access to storage, Configuring networking firewall for an application. 30 Hours Sample Experiment: 1. Securing free tier account in cloud platform with IAM user 3. Creating IAM role, Group. 4. Securing instances with firewall rules		
CLOUD SECURITY ARCHITECTURE AND DATA PROTECTION 6 Hours Designing secure cloud architectures, Identity and access management (IAM) in the cloud Network Designing secure cloud environment. Encryption techniques for data at rest and in transit Key nanagement best practices, Data loss prevention (DLP) strategies in the cloud. COMPLIANCE, GOVERNANCE, AND RISK MANAGEMENT 6 Hours Compliance requirements in the cloud (e.g., GDPR, HIPAA), Risk assessment and management in cloud environments, Implementing governance frameworks for cloud security, Cloud-specific threat and vulnerabilities, Security monitoring and logging in the cloud, Incident response planning an execution in cloud environments. 6 Hours SECURE DEVELOPMENT AND DEVSECOPS 6 Hours Security considerations in cloud-native application development, Implementing security in CI/CD pipelines, Best practices for DevSecOps in the cloud. 6 Hours Edge computing and its security implications, Zero-trust security models in the cloud, Future direct and trends in cloud security. 30 Hours Securing Free tier account, IAM, account bills, instances within Virtual Private Cloud, Role based access control with cloud platform IAM, Instance with firewall rules , Data encryption and decryption using cloud platforms, restricting access to storage, Configuring networking firewall for an application. 30 Hours Sample Experiment: 1. Securing free tier account in cloud platform with IAM user 3. Creating IAM role, Group. 4. Securing free tier account setting billing in cloud platform 5. Securing insta		specific to each
Designing secure cloud architectures, Identity and access management (IAM) in the cloud Network security in a cloud environment. Encryption techniques for data at rest and in transit Key management best practices, Data loss prevention (DLP) strategies in the cloud. COMPLIANCE, GOVERNANCE, AND RISK MANAGEMENT Compliance requirements in the cloud (e.g., GDPR, HIPAA), Risk assessment and management in cloud environments, Implementing governance frameworks for cloud security, Cloud-specific threat and vulnerabilities, Security monitoring and logging in the cloud, Incident response planning and execution in cloud environments. SECURE DEVELOPMENT AND DEVSECOPS 6 Hours Security considerations in cloud-native application development, Implementing security in Cl/CD pipelines, Best practices for DevSecOps in the cloud. 6 Hours Edge computing and its security implications, Zero-trust security models in the cloud, Future direct and trends in cloud security. 10 Hours Edge access control with cloud platform IAM, Instance within Virtual Private Cloud, Role based access control with cloud platform IAM, Instance with firewall rules , Data encryption and deryption using cloud platforms, restricting access to storage, Configuring networking firewall for an application. Securing free tier account in cloud platform 9. Securing instances in cloud platform with IAM user Securing free tier account setting billing in cloud platform 5. Securing instances in cloud platform within Virtual Private Cloud 6. Implementing role based access control with cloud p	service model, Case studies highlighting security vulnerabilities in cloud services.	1
Designing secure cloud architectures, Identity and access management (IAM) in the cloud Network security in a cloud environment. Encryption techniques for data at rest and in transit Key management best practices, Data loss prevention (DLP) strategies in the cloud. COMPLIANCE, GOVERNANCE, AND RISK MANAGEMENT Compliance requirements in the cloud (e.g., GDPR, HIPAA), Risk assessment and management in cloud environments, Implementing governance frameworks for cloud security, Cloud-specific threat and vulnerabilities, Security monitoring and logging in the cloud, Incident response planning and execution in cloud environments. SECURE DEVELOPMENT AND DEVSECOPS 6 Hours Security considerations in cloud-native application development, Implementing security in CI/CD pipelines, Best practices for DevSecOps in the cloud. 6 Hours Edge computing and its security implications, Zero-trust security models in the cloud, Future direct and trends in cloud security. 30 Hours Securing Free tier account, IAM, account bills, instances within Virtual Private Cloud, Role based access control with cloud platform IAM, Instance with firewall rules , Data encryption and decryption using cloud platforms, restricting access to storage, Configuring networking firewall for an application. Securing free tier account in cloud platform 9. Securing instances in cloud platform with IAM user 3. Creating IAM role, Group. 4. Securing instances in cloud platform within Virtual Private Cloud 6. Implementing role based access control with cloud platform 5. S		
security in a cloud environment. Encryption techniques for data at rest and in transit Key management best practices, Data loss prevention (DLP) strategies in the cloud. COMPLIANCE, GOVERNANCE, AND RISK MANAGEMENT 6 Hours Compliance requirements in the cloud (e.g., GDPR, HIPAA), Risk assessment and management in cloud environments, Implementing governance frameworks for cloud security, Cloud-specific threat and vulnerabilities, Security monitoring and logging in the cloud, Incident response planning and execution in cloud environments. SECURE DEVELOPMENT AND DEVSECOPS 6 Hours Security considerations in cloud-native application development, Implementing security in CI/CD pipelines, Best practices for DevSecOps in the cloud. EMERGING TRENDS AND FUTURE OF CLOUD SECURITY 6 Hours Edge computing and its security implications, Zero-trust security models in the cloud, Future direct and trends in cloud security. LAB CONTENTS: 30 Hours Securing Free tier account, IAM, account bills, instances within Virtual Private Cloud, Role based access control with cloud platform IAM, Instance with firewall rules , Data encryption and decryption using cloud platforms, restricting access to storage, Configuring networking firewall for an application. Sample Experiment: 1. Securing free tier account in cloud platform 3. Creating IAM role, Group. 4. Securing free tier account setting billing in cloud platform 5. Securing instances in cloud platform with IAM user 3. Creating IAM role, Group. 4. Securing instances in cloud platform within Virtual Private Cloud 6. Implementing role based access control with cloud platform 5. Securing instances with firewall rules 8. Data encryption and decryption using cloud platforms 9. Securing and restricting access to storage		
management best practices, Data loss prevention (DLP) strategies in the cloud. COMPLIANCE, GOVERNANCE, AND RISK MANAGEMENT 6 Hours Compliance requirements in the cloud (e.g., GDPR, HIPAA), Risk assessment and management in cloud environments, Implementing governance frameworks for cloud security, Cloud-specific threat and vulnerabilities, Security monitoring and logging in the cloud, Incident response planning and execution in cloud environments. SECURE DEVELOPMENT AND DEVSECOPS 6 Hours Security considerations in cloud-native application development, Implementing security in CI/CD pipelines, Best practices for DevSecOps in the cloud. 6 Hours Edge computing and its security implications, Zero-trust security models in the cloud, Future direct and trends in cloud security. 6 Hours Securing Free tier account, IAM, account bills, instances within Virtual Private Cloud, Role based access control with cloud platform IAM, Instance with firewall rules , Data encryption and decryption using cloud platforms, restricting access to storage, Configuring networking firewall for an application. 30 Hours Sample Experiment: 1. Securing free tier account in cloud platform 3. Creating IAM role, Group. 4. Securing free tier account setting billing in cloud platform 5. Securing instances in cloud platform within Virtual Private Cloud 6. Implementing role based access control with flewall rules 8. Data encryption and decryption using cloud platforms 9. Securing metations in cloud platform within Virtual Private Cloud 6. Im		
COMPLIANCE, GOVERNANCE, AND RISK MANAGEMENT 6 Hours Compliance requirements in the cloud (e.g., GDPR, HIPAA), Risk assessment and management in cloud environments, Implementing governance frameworks for cloud security, Cloud-specific threat and vulnerabilities, Security monitoring and logging in the cloud, Incident response planning and execution in cloud environments. 6 Hours SECURE DEVELOPMENT AND DEVSECOPS 6 Hours Security considerations in cloud-native application development, Implementing security in CI/CD pipelines, Best practices for DevSecOps in the cloud. 6 Hours Edge computing and its security implications, Zero-trust security models in the cloud, Future direct and trends in cloud security. 30 Hours Securing Free tier account, IAM, account bills, instances within Virtual Private Cloud, Role based access control with cloud platform IAM, Instance with firewall rules , Data encryption and decryption using cloud platforms, restricting access to storage, Configuring networking firewall for an application. Sample Experiment: 1. Securing IAM role, Group. 4. Securing instances in cloud platform with IAM user 3. Creating IAM role, Group. 4. Securing instances in cloud platform within Virtual Private Cloud 6. Implementing role based access control with cloud platform 5. Securing instances in cloud platform within Virtual Private Cloud 6. Implementing role based access control with cloud platform 8. Securing IAM role, Group. 4. Securing instances with firewall rules 8. Data encryption and decryption using		in transit Key
Compliance requirements in the cloud (e.g., GDPR, HIPAA), Risk assessment and management in cloud environments, Implementing governance frameworks for cloud security, Cloud-specific threat and vulnerabilities, Security monitoring and logging in the cloud, Incident response planning and execution in cloud environments. SECURE DEVELOPMENT AND DEVSECOPS 6 Hours Security considerations in cloud-native application development, Implementing security in Cl/CD pipelines, Best practices for DevSecOps in the cloud. 6 Hours EMERGING TRENDS AND FUTURE OF CLOUD SECURITY 6 Hours Edge computing and its security implications, Zero-trust security models in the cloud, Future direct and trends in cloud security. 30 Hours Securing Free tier account, IAM, account bills, instances within Virtual Private Cloud, Role based access control with cloud platform IAM, Instance with firewall rules , Data encryption and decryption using cloud platforms, restricting access to storage, Configuring networking firewall for an application. Sample Experiment: 1. Securing free tier account in cloud platform 2. Securing free tier account setting billing in cloud platform 3. Creating IAM role, Group. 4. Securing instances in cloud platform within Virtual Private Cloud 6. Implementing role based access control with cloud platform 7. Securing instances in cloud platform within Virtual Private Cloud 8 Securing instances with firewall rules 8 Data encryption and decryption using cloud pla	management best practices, Data loss prevention (DLP) strategies in the cloud.	
Compliance requirements in the cloud (e.g., GDPR, HIPAA), Risk assessment and management in cloud environments, Implementing governance frameworks for cloud security, Cloud-specific threat and vulnerabilities, Security monitoring and logging in the cloud, Incident response planning and execution in cloud environments. SECURE DEVELOPMENT AND DEVSECOPS 6 Hours Security considerations in cloud-native application development, Implementing security in Cl/CD pipelines, Best practices for DevSecOps in the cloud. 6 Hours EMERGING TRENDS AND FUTURE OF CLOUD SECURITY 6 Hours Edge computing and its security implications, Zero-trust security models in the cloud, Future direct and trends in cloud security. 30 Hours Securing Free tier account, IAM, account bills, instances within Virtual Private Cloud, Role based access control with cloud platform IAM, Instance with firewall rules , Data encryption and decryption using cloud platforms, restricting access to storage, Configuring networking firewall for an application. Sample Experiment: 1. Securing free tier account in cloud platform 2. Securing free tier account setting billing in cloud platform 3. Creating IAM role, Group. 4. Securing instances in cloud platform within Virtual Private Cloud 6. Implementing role based access control with cloud platform 7. Securing instances in cloud platform within Virtual Private Cloud 8 Securing instances with firewall rules 8 Data encryption and decryption using cloud pla		
cloud environments, Implementing governance frameworks for cloud security, Cloud-specific threat and vulnerabilities, Security monitoring and logging in the cloud, Incident response planning and execution in cloud environments. SECURE DEVELOPMENT AND DEVSECOPS 6 Hours Security considerations in cloud-native application development, Implementing security in CI/CD pipelines, Best practices for DevSecOps in the cloud. EMERGING TRENDS AND FUTURE OF CLOUD SECURITY 6 Hours Edge computing and its security implications, Zero-trust security models in the cloud, Future direct and trends in cloud security. LAB CONTENTS: 30 Hours Securing Free tier account, IAM, account bills, instances within Virtual Private Cloud, Role based access control with cloud platform IAM, Instance with firewall rules , Data encryption and decryption using cloud platforms, restricting access to storage, Configuring networking firewall for an application. Sample Experiment: 1. Securing free tier account in cloud platform 2. Securing instances in cloud platform with IAM user 3. Creating IAM role, Group. 4. Securing free tier account setting billing in cloud platform 5. Securing instances in cloud platform within Virtual Private Cloud 6. Implementing role based access control with cloud platform IAM 7. Securing instances with firewall rules 8. Data encryption and decryption using cloud platforms 9. Securing and restricting access to storage		
and vulnerabilities, Security monitoring and logging in the cloud, Incident response planning and execution in cloud environments. SECURE DEVELOPMENT AND DEVSECOPS Security considerations in cloud-native application development, Implementing security in CI/CD pipelines, Best practices for DevSecOps in the cloud. EMERGING TRENDS AND FUTURE OF CLOUD SECURITY 6 Hours Edge computing and its security implications, Zero-trust security models in the cloud, Future direct and trends in cloud security. LAB CONTENTS: 30 Hours Securing Free tier account, IAM, account bills, instances within Virtual Private Cloud, Role based access control with cloud platform IAM, Instance with firewall rules , Data encryption and decryption using cloud platforms, restricting access to storage, Configuring networking firewall for an application. Sample Experiment: 1. Securing free tier account in cloud platform 2. Securing free tier account in cloud platform with IAM user 3. Creating IAM role, Group. 4. Securing instances in cloud platform within Virtual Private Cloud 6. Implementing role based access control with cloud platform IAM 7. Securing instances with firewall rules 8. Data encryption and decryption using cloud platforms 9. Securing and restricting access to storage		
execution in cloud environments. 6 Hours Security considerations in cloud-native application development, Implementing security in CI/CD pipelines, Best practices for DevSecOps in the cloud. 6 Hours EMERGING TRENDS AND FUTURE OF CLOUD SECURITY 6 Hours Edge computing and its security implications, Zero-trust security models in the cloud, Future direct and trends in cloud security. 30 Hours LAB CONTENTS: 30 Hours Securing Free tier account, IAM, account bills, instances within Virtual Private Cloud, Role based access control with cloud platform IAM, Instance with firewall rules , Data encryption and decryption using cloud platforms, restricting access to storage, Configuring networking firewall for an application. Sample Experiment: 1. Securing free tier account in cloud platform 2. Securing free tier account in cloud platform 2. Securing free tier account setting billing in cloud platform 3. Creating IAM role, Group. 4. Securing instances in cloud platform within Virtual Private Cloud 6. Implementing role based access control with cloud platform IAM 7. Securing instances with firewall rules 8. Data encryption and decryption using cloud platforms 9. Securing and restricting access to storage		
SECURE DEVELOPMENT AND DEVSECOPS 6 Hours Security considerations in cloud-native application development, Implementing security in CI/CD pipelines, Best practices for DevSecOps in the cloud. 6 Hours EMERGING TRENDS AND FUTURE OF CLOUD SECURITY 6 Hours Edge computing and its security implications, Zero-trust security models in the cloud, Future direct and trends in cloud security. 30 Hours LAB CONTENTS: 30 Hours Securing Free tier account, IAM, account bills, instances within Virtual Private Cloud, Role based access control with cloud platform IAM, Instance with firewall rules , Data encryption and decryption using cloud platforms, restricting access to storage, Configuring networking firewall for an application. Sample Experiment: 1. Securing free tier account in cloud platform 2. Securing free tier account in cloud platform 5. Securing free tier account in cloud platform 3. Creating IAM role, Group. 4. Securing free tier account setting billing in cloud platform 5. Securing instances in cloud platform within Virtual Private Cloud 6. Implementing role based access control with cloud platform IAM 7. Securing instances with firewall rules 8. Data encryption and decryption using cloud platforms 9. Securing and restricting access to storage 8. Data encryption and decryption using cloud platforms		se planning and
Security considerations in cloud-native application development, Implementing security in CI/CD pipelines, Best practices for DevSecOps in the cloud. 6 Hours EMERGING TRENDS AND FUTURE OF CLOUD SECURITY 6 Hours Edge computing and its security implications, Zero-trust security models in the cloud, Future direct and trends in cloud security. 30 Hours LAB CONTENTS: 30 Hours Securing Free tier account, IAM, account bills, instances within Virtual Private Cloud, Role based access control with cloud platform IAM, Instance with firewall rules , Data encryption and decryption using cloud platforms, restricting access to storage, Configuring networking firewall for an application. Sample Experiment: 1. Securing free tier account in cloud platform 2. Securing free tier account in cloud platform 5. Securing free tier account setting billing in cloud platform 3. Creating IAM role, Group. 4. Securing instances in cloud platform within Virtual Private Cloud 6. Implementing role based access control with cloud platform IAM 7. Securing instances with firewall rules 8. Data encryption and decryption using cloud platforms 9. Securing and restricting access to storage	execution in cloud environments.	
Security considerations in cloud-native application development, Implementing security in CI/CD pipelines, Best practices for DevSecOps in the cloud. 6 Hours EMERGING TRENDS AND FUTURE OF CLOUD SECURITY 6 Hours Edge computing and its security implications, Zero-trust security models in the cloud, Future direct and trends in cloud security. 30 Hours LAB CONTENTS: 30 Hours Securing Free tier account, IAM, account bills, instances within Virtual Private Cloud, Role based access control with cloud platform IAM, Instance with firewall rules , Data encryption and decryption using cloud platforms, restricting access to storage, Configuring networking firewall for an application. Sample Experiment: 1. Securing free tier account in cloud platform 2. Securing free tier account in cloud platform 5. Securing instances in cloud platform with IAM user 3. Creating IAM role, Group. 4. Securing instances in cloud platform within Virtual Private Cloud 6. Implementing role based access control with cloud platform IAM 7. Securing instances with firewall rules 8. Data encryption and decryption using cloud platforms 9. Securing and restricting access to storage		
pipelines, Best practices for DevSecOps in the cloud. 6 Hours EMERGING TRENDS AND FUTURE OF CLOUD SECURITY 6 Hours Edge computing and its security implications, Zero-trust security models in the cloud, Future direct and trends in cloud security. 30 Hours LAB CONTENTS: 30 Hours Securing Free tier account, IAM, account bills, instances within Virtual Private Cloud, Role based access control with cloud platform IAM, Instance with firewall rules , Data encryption and decryption using cloud platforms, restricting access to storage, Configuring networking firewall for an application. Sample Experiment: 1. Securing free tier account in cloud platform 2. Securing free tier account in cloud platform with IAM user 3. Creating IAM role, Group. 4. Securing free tier account setting billing in cloud platform 5. Securing instances in cloud platform within Virtual Private Cloud 6. Implementing role based access control with cloud platform IAM 7. Securing instances with firewall rules 8. Data encryption and decryption using cloud platforms 9. Securing and restricting access to storage		
EMERGING TRENDS AND FUTURE OF CLOUD SECURITY 6 Hours Edge computing and its security implications, Zero-trust security models in the cloud, Future direct and trends in cloud security. 30 Hours LAB CONTENTS: 30 Hours Securing Free tier account, IAM, account bills, instances within Virtual Private Cloud, Role based access control with cloud platform IAM, Instance with firewall rules , Data encryption and decryption using cloud platforms, restricting access to storage, Configuring networking firewall for an application. Sample Experiment: 1. Securing free tier account in cloud platform with IAM user 3. Creating IAM role, Group. 4. Securing free tier account setting billing in cloud platform 5. Securing instances in cloud platform within Virtual Private Cloud 6. Implementing role based access control with cloud platform 5. Securing instances with firewall rules 8. Data encryption and decryption using cloud platforms 9. Securing and restricting access to storage 9. Securing and restricting access to storage		curity in CI/CD
Edge computing and its security implications, Zero-trust security models in the cloud, Future direct and trends in cloud security. 30 Hours LAB CONTENTS: 30 Hours Securing Free tier account, IAM, account bills, instances within Virtual Private Cloud, Role based access control with cloud platform IAM, Instance with firewall rules , Data encryption and decryption using cloud platforms, restricting access to storage, Configuring networking firewall for an application. Sample Experiment: 1. Securing free tier account in cloud platform 2. Securing free tier account in cloud platform 2. Securing free tier account in cloud platform with IAM user 3. Creating IAM role, Group. 4. Securing free tier account setting billing in cloud platform 5. Securing instances in cloud platform within Virtual Private Cloud 6. Implementing role based access control with cloud platform IAM 7. Securing instances with firewall rules 8. Data encryption and decryption using cloud platforms 9. Securing and restricting access to storage 9. Securing and restricting access to storage	pipelines, Best practices for DevSecOps in the cloud.	
Edge computing and its security implications, Zero-trust security models in the cloud, Future direct and trends in cloud security. 30 Hours LAB CONTENTS: 30 Hours Securing Free tier account, IAM, account bills, instances within Virtual Private Cloud, Role based access control with cloud platform IAM, Instance with firewall rules , Data encryption and decryption using cloud platforms, restricting access to storage, Configuring networking firewall for an application. Sample Experiment: 1. Securing free tier account in cloud platform 2. Securing free tier account in cloud platform 2. Securing free tier account in cloud platform with IAM user 3. Creating IAM role, Group. 4. Securing free tier account setting billing in cloud platform 5. Securing instances in cloud platform within Virtual Private Cloud 6. Implementing role based access control with cloud platform IAM 7. Securing instances with firewall rules 8. Data encryption and decryption using cloud platforms 9. Securing and restricting access to storage 9. Securing and restricting access to storage		
and trends in cloud security. 30 Hours LAB CONTENTS: 30 Hours Securing Free tier account, IAM, account bills, instances within Virtual Private Cloud, Role based access control with cloud platform IAM, Instance with firewall rules , Data encryption and decryption using cloud platforms, restricting access to storage, Configuring networking firewall for an application. Sample Experiment: 1. Securing free tier account in cloud platform 2. Securing free tier account in cloud platform with IAM user 3. Creating IAM role, Group. 4. Securing free tier account setting billing in cloud platform 5. Securing instances in cloud platform within Virtual Private Cloud 6. Implementing role based access control with cloud platform IAM 7. Securing instances with firewall rules 8. Data encryption and decryption using cloud platforms 9. Securing and restricting access to storage		
LAB CONTENTS: 30 Hours Securing Free tier account, IAM, account bills, instances within Virtual Private Cloud, Role based access control with cloud platform IAM, Instance with firewall rules, Data encryption and decryption using cloud platforms, restricting access to storage, Configuring networking firewall for an application. Sample Experiment: 1. Securing free tier account in cloud platform with IAM user 2. Securing free tier account in cloud platform with IAM user 3. Creating IAM role, Group. 4. Securing free tier account setting billing in cloud platform 5. Securing instances in cloud platform within Virtual Private Cloud 6. Implementing role based access control with cloud platform IAM 7. Securing instances with firewall rules 8. Data encryption and decryption using cloud platforms 9. Securing access to storage		id, Future direct
 Securing Free tier account, IAM, account bills, instances within Virtual Private Cloud, Role based access control with cloud platform IAM, Instance with firewall rules , Data encryption and decryption using cloud platforms, restricting access to storage, Configuring networking firewall for an application. Sample Experiment: Securing free tier account in cloud platform Securing free tier account in cloud platform with IAM user Creating IAM role, Group. Securing free tier account setting billing in cloud platform Securing instances in cloud platform within Virtual Private Cloud Implementing role based access control with cloud platform IAM Securing instances with firewall rules Data encryption and decryption using cloud platforms Securing and restricting access to storage 		
 based access control with cloud platform IAM, Instance with firewall rules , Data encryption and decryption using cloud platforms, restricting access to storage, Configuring networking firewall for an application. Sample Experiment: Securing free tier account in cloud platform Securing free tier account in cloud platform with IAM user Creating IAM role, Group. Securing free tier account setting billing in cloud platform Securing instances in cloud platform within Virtual Private Cloud Implementing role based access control with cloud platform IAM Securing instances with firewall rules Data encryption and decryption using cloud platforms Securing and restricting access to storage 		
 decryption using cloud platforms, restricting access to storage, Configuring networking firewall for an application. Sample Experiment: Securing free tier account in cloud platform Securing free tier account in cloud platform with IAM user Creating IAM role, Group. Securing free tier account setting billing in cloud platform Securing instances in cloud platform within Virtual Private Cloud Implementing role based access control with cloud platform IAM Securing instances with firewall rules Data encryption and decryption using cloud platforms Securing and restricting access to storage 		
for an application. Sample Experiment: 1. Securing free tier account in cloud platform 2. Securing free tier account in cloud platform with IAM user 3. Creating IAM role, Group. 4. Securing free tier account setting billing in cloud platform 5. Securing instances in cloud platform within Virtual Private Cloud 6. Implementing role based access control with cloud platform IAM 7. Securing instances with firewall rules 8. Data encryption and decryption using cloud platforms 9. Securing and restricting access to storage		
 Sample Experiment: Securing free tier account in cloud platform Securing free tier account in cloud platform with IAM user Creating IAM role, Group. Securing free tier account setting billing in cloud platform Securing instances in cloud platform within Virtual Private Cloud Implementing role based access control with cloud platform IAM Securing instances with firewall rules Data encryption and decryption using cloud platforms Securing and restricting access to storage 		king firewall
 Securing free tier account in cloud platform Securing free tier account in cloud platform with IAM user Creating IAM role, Group. Securing free tier account setting billing in cloud platform Securing instances in cloud platform within Virtual Private Cloud Implementing role based access control with cloud platform IAM Securing instances with firewall rules Data encryption and decryption using cloud platforms Securing and restricting access to storage 	for an application.	
 Securing free tier account in cloud platform Securing free tier account in cloud platform with IAM user Creating IAM role, Group. Securing free tier account setting billing in cloud platform Securing instances in cloud platform within Virtual Private Cloud Implementing role based access control with cloud platform IAM Securing instances with firewall rules Data encryption and decryption using cloud platforms Securing and restricting access to storage 		
 Securing free tier account in cloud platform with IAM user Creating IAM role, Group. Securing free tier account setting billing in cloud platform Securing instances in cloud platform within Virtual Private Cloud Implementing role based access control with cloud platform IAM Securing instances with firewall rules Data encryption and decryption using cloud platforms Securing and restricting access to storage 	1 1	
 Creating IAM role, Group. Securing free tier account setting billing in cloud platform Securing instances in cloud platform within Virtual Private Cloud Implementing role based access control with cloud platform IAM Securing instances with firewall rules Data encryption and decryption using cloud platforms Securing and restricting access to storage 	C I	
 Securing free tier account setting billing in cloud platform Securing instances in cloud platform within Virtual Private Cloud Implementing role based access control with cloud platform IAM Securing instances with firewall rules Data encryption and decryption using cloud platforms Securing and restricting access to storage 		
 Securing instances in cloud platform within Virtual Private Cloud Implementing role based access control with cloud platform IAM Securing instances with firewall rules Data encryption and decryption using cloud platforms Securing and restricting access to storage 		
 6. Implementing role based access control with cloud platform IAM 7. Securing instances with firewall rules 8. Data encryption and decryption using cloud platforms 9. Securing and restricting access to storage 		
 Securing instances with firewall rules Data encryption and decryption using cloud platforms Securing and restricting access to storage 	č	
 8. Data encryption and decryption using cloud platforms 9. Securing and restricting access to storage 		
9. Securing and restricting access to storage		
10. Configuring networking mewan for an application.		
	10. Configuring networking mewan for an application.	

Theory	y: 30	Tutorial: 0	Practical: 30	Project: 0	Total: 60 Hours							
REFE	RENCES	:										
	1. Cloud Security Attacks, Techniques, Tools and Challenges by Preeti Mishra, Emmanuel S Pilli, R C Joshi · 2021											
		• 1	s, Applications and Perspectude Computer Security Tech		1							
	Wink	ler	1	1	•							
		l Security: A Comp , Russell Dean Vin	rehensive Guide to Secure es · 2010	Cloud Computin	g by Ronald L.							
		•	acy: An Enterprise Perspect by Tim Mather (Author), St		1							
		(Author) 2009.			ing (Francos), Shanca							
ONLI	NE COUF	RSES:										
1.	1. <u>https://</u>	www.coursera.org/	learn/cloud-security-basics	<u>i</u>								
2.	https://ww	ww.coursera.org/lea	arn/sscp-4th-ed-course-6									
3.	https://ww	ww.coursera.org/lea	arn/cloud-data-security									
4.	https://ww	ww.checkpoint.com	h/cyber-hub/cloud-security/	what-is-cloud-see	<u>curity/</u>							
5.	5. https://www.zscaler.com/resources/security-terms-glossary/what-is-cloud-security											
6.	https://me	edium.com/@good	ycyb/exploring-cloud-secur	rity-in-depth-labs	-and-insights-for-							
	aws-and-g	gcp-50ca038478c4	-	-								
7.	https://go	odycyb.hashnode.c	lev/									
	_											

U18ITE0325	CLOUD AUTOMATION	L	T	P	J	С
		2	0	0	2	3

<u>COURSE OUTCOMES</u> After successful completion of this course, the students should be able to							
CO1:							
CO2:	Take part in automating DevOps using tools [K4]						
CO3:	Make use of storage automation in an application [K3].						
CO4 :	Apply automation tools in monitoring services [K3]						
CO5:	Utilize tools for the cloud resource scaling and management [K3]						

Pre-requisite : U18ITI7202-Cloud Computing

	CO/PO MAPPING (S/M/W indicates strength of correlation) S-Strong, M-Medium, W-Weak								CO/PSO Mapping						
COs	PROGRAMME OUTCOMES (POs)											PSOs			
	PO1	PO2	PO3	PO4	PO5	PO6	PO7	PO8	PO9	PO10	PO11	PO12	PSO1	PSO2	PSO3
CO1	S	М		М	М	М				М			М		
CO2	М								М		М				
CO3	S	S										М			
CO4	М				М										М
CO5	М	S			М						М		М		

Course Assessment methods

Direct

- 1. Continuous Assessment Test I, II
- 2. Mini Project
- 3. End Semester Examination

Indirect

1. Course-end survey

THEORY COMPONENT CONTENTS

INTRODUCTION CLOUD AUTOMATION

7 Hours

Benefits of cloud automation - Types of cloud automation tools - Use cases for cloud automation. Managing and provisioning infrastructure through code (using tools like Terraform, Ansible, Puppet, Chef), Automating code integration and verification through tools like Jenkins, GitLab CI, or CircleCI, Automating the deployment process to push code changes into production environments reliably.

CLOUD RESOURCE SCALLING AND STORAGE AUTOMATION

Automating resource allocation, de-allocation, and right-sizing of resources based on usage. Kubernet - Salt -CircleCI - Ansible and puppet, AWS DataSync, Azure Data Factory.

CLOUD AUTOMATION TOOLS FOR DEVOPS

DuploCloud - Puppet - Heroku -HashiCorp, Monitoring and Logging Tools - Prometheus, Grafar Docker, Raygun, Splunk, Git, Ansible, Jenkins, Bamboo.

CLOUD DEPLOYMENT AUTOMATION

8 Hours

NetApp Cloud Volumes ONTAP - CFEngine -VMware vs Realize Automation - Cisco Intelligent -Automation for Cloud - Microsoft Azure Automation - Google Cloud Deployment Manager - AWS CloudFormation - IBM Cloud Schematics.

PROJECT CONTENTS:	30 Hours
Projects involving different cloud platform services like Puppet, Heroku, HashiCorp	and
monitoring & Logging Tools - Prometheus, GrSafana, Docker, Raygun, Splunk, Git	t,
Ansible, Jenkins, Bamboo.	

Theory: 30	Tutorial: 0	Practical: 0	Project: 30	Total: 60 Hours

REFERENCES:

- 1. Mikael Krief,, "Learning DevOps: The complete guide to accelerate collaboration with Jenkins, Kubernetes, Terraform and Azure DevOps", Packt Publishing; 1st edition, 2019.
- 2. Marcelo Pinheiro, "Mastering DevOps Automation", Packt Publishing Limited, 2018.
- 3. Jeff Geerling, "Ansible for DevOps: Server and Configuration Management for Humans", Midwestern Mac, LLC; 1st edition, 2015.
- 4. John Rhoton and James Stanger, "Cloud Automation and DevOps: Transforming Your IT Environment:, 2015.

ONLINE COURSES:

- 1. 1. <u>https://www.coursera.org/learn/automation-in-aws</u>
- 2. <u>https://www.coursera.org/learn/gcp-infrastructure-scaling-automation</u>
- 3. <u>https://www.udemy.com/course/aws-cloud-security-proactive-way/</u>
- 4. <u>https://www.edx.org/learn/computer-programming/google-cloud-elastic-google-cloud-infrastructure-scaling-and-automation</u>

Signature of BOS Chairman, IT

7 Hours

8 Hours

Hours

Web and Software Development

U18ITE0226	FULL STACK SOFTWARE DEVELOPMENT	L	Τ	Р	J	С
		2	0	2	0	3

	COURSE OUTCOMES						
After su	After successful completion of this course, the students should be able to						
CO1:	Create a Web Server with Node.js for a simple application. (K3)						
CO2:	Develop a Web Application in Express.js Framework. (K3)						
CO3:	Build an application with Node.js and MongoDB. (K3)						
CO4 :	Deploy the developed application in GitHub repository. (K3)						

Pre-requisite : U18ITI6203-Web Technology

	CO/PO MAPPING (S/M/W indicates strength of correlation) S-Strong, M-Medium, W-Weak									CO/PSO Mapping					
COs	PROGRAMME OUTCOMES (POs)										PSOs				
	PO1	PO2	PO3	PO4	PO5	PO6	PO7	PO8	PO9	PO10	PO11	PO12	PSO1	PSO2	PSO3
CO1	S	М	М		S						М	М	М		
CO2	S	М	М		S						М	М	М		
CO3	S	М	М		S						М	М	М		
CO4					S	М	М	М	М	М	М	М		М	М

Course Assessment methods

Course Assessment methods	
Direct	
10. Continuous Assessment Test I, II	
11. Assignment, Online Tests (Theory)	
12. Mini Project (Practical)	
13. End Semester Examination	
Indirect	
1. Course-end survey	

THEORY COMPONENT CONTENTS

INTRODUCTION TO FULL STACK DEVELOPMENT & VERSION6 HoursCONTROL6 Hours

Overview of HTML, CSS, JavaScript, and Bootstrap.

Web Development Stack - Full Stack - Introduction - Types: MERN, MEAN, MEVN, LAMP, Ruby on Rails, Django, NET, JAMSTACK

Version Control – Need - Popular version control tools like Git - create a GitHub account - Use the GitHub web interface to create a repository - add a file to Git and commit the changes – Git commands.

INTRODUCTION TO NODE.JS

Introduction to Node.js - Server-Side JavaScript and Node.js - Creating a Web Server with Node.js - Working with Node.js Modules - Overview of Node Package Manager

SERVER-SIDE JAVASCRIPT

6 Hours

6 Hours

6 Hours

Asynchronous I/O with Callback Programming - Creating Callback Functions - Using Anonymous Callback Functions in Node.js - Issues with Callbacks - Working with JSON – Handling errors and debugging Node.js applications.

EXPRESS WEB APPLICATION FRAMEWORK

Extending Node.js - Working with Third Party Node.js Extensions - Introduction to Web Frameworks -Express Web Application Framework - Working with Back-end JavaScript Frameworks and Express -Routing, Middleware, and Templating - Authentication in Node JS - Middleware & Routers - HTTP Methods and Rest APIs.

MONGODB AND DEPLOYMENT OF NODE.JS APPLICATIONS

NoSQL databases and MongoDB - Setting up a MongoDB development environment - Building MongoDB schema and models with Mongoose – Connecting Node.js application with MongoDB – Testing and Deploying Node.js applications with server configurations.

LAB COMPONENT CONTENTS:

30 Hours

6 Hours

Sample List	of Lab Experiments:									
1. Create your own Node.js module and import and use modules in your web server application.										
	Develop asynchronous fu		•							
	callbacks.									
3.	3. Demonstrate JSON file data read and write using Node.js.									
	Create a RESTful API to serve JSON data.									
5.	5. Demonstrate RESTful endpoints using Express and HTTP methods to handle GET, POST, PUT, and DELETE requests.									
6.										
7.	Implement user authentic	ation in your Express ap	plication.							
	Explore and integrate thir			pp and showcase the						
	benefits of using extensio	ns for specific features.								
	Create a multi-page web a									
	Create a simple Employe									
Theory: 30	Tutorial: 0	Practical: 30	Project: 0	Total: 60 Hours						
REFEREN 1.	CES: "Mastering HTML, CSS	& JavaScript Web Publi	shing" by Laura Lema	ay, Rafe Colburn,						
	Jennifer Kyrnin, BPB Pul	,								
	"Node.js Web Developme									
3.	"Node.js in Action" by A			n Oxley, Marc Harter,						
4	T.J. Holowaychuk, and N			nd Edition 2022						
4. 5.	"Node.js Design Patterns" "Web Development with									
5.	Jason Krol, Packt Publish			Di uno josepii Dineno,						
6.	"Web Development with			Media, Inc. 2nd Edition,						
	2019.	1 5	, j	, , ,						
ONLINE (OURSES.									
1.		Development with HTM	CSS JavaScript C	oursera						
2.	Introduction to Web Development with HTML, CSS, JavaScript Coursera Getting Started with Git and GitHub Coursera									
3.	Developing Back-End Apps with Node.js and Express Coursera									
4.	Introduction to Mong									
5.			B employee manageme	ent web-app Coursera						
1	5. [Project] Build a CRUD Node.js and MongoDB employee management web-app Coursera									

U18ITE0227	UI AND UX DESIGN	L	Τ	Р	J	C
		2	0	2	0	3

Course Overview

This course focuses on understanding UI/UX principles, designing industry-standard interfaces, applying research and strategy techniques, and integrating wireframing and prototyping skills to solve real-world problems

COURS	SE OUTCOMES									
After su	After successful completion of this course, the students should be able to									
CO1:	Understand the difference between UI and UX design to explain the significance of									
	empathy techniques in gathering user insights.[K2]									
CO2:	Apply UI design principles to implement visual design standards and UI components									
	to enhance user interaction.[K3]									
CO3:	Understand UX research techniques to align user and business goals with the industry									
	based design process. [K2]									
CO4:	Apply wireframing and prototyping techniques to create and test responsive designs [K3]									
CO5:	Apply essential concepts of Figma to create interactive user centered design.[K3]									

Pre-requisite : U18ITI6203-Web Technology

COs	(S/M	CO/PO MAPPING (S/M/W indicates strength of correlation) S-Strong, M-Medium, W-Weak PROGRAMME OUTCOMES (POs)													ng
	PO 1	PO 2	PO 3	PO 4	PO 5	PO 6	PO 7	PO 8	PO 9	PO 10	PO 11	PO12	PSO1	PSO2	PSO3
CO1	S		М							М		М			
CO2	S		М							М		М			
CO3		S		М											
CO4		S		М											

Course Assessment methods

Direct

- 1. Continuous Assessment Test I, II
- 2. Lab Assignment, Lab assessment, Open book test, Written tests (Theory)
- 3. End Semester Examination

Indirect

1. Course-end survey

THEORY COMPONENT CONTENTS	
UNIT I -INDUSTRY-RELEVANT DESIGN THINKING	6 Hours
Understanding UI vs. UX Design, Design Thinking Framework, Innovative Thinking Meth	lods, Empathy
Techniques for User Insights.	
UNIT II- UI DESIGN PRINCIPLES FOR INDUSTRY	6 Hours
Visual Design Standards, UI Components and Design Patterns, User Interaction and Engagemen	t,
Branding Integration and Style Guides.	
UNIT III -UX RESEARCH AND STRATEGY IN THE INDUSTRY	6 Hours
UX Fundamentals for Business Impact Design Process, Industry Research Techniques, Align	ning User and
Business Goals.	1
UNIT IV -WIREFRAMING, PROTOTYPING AND TESTING	6 Hours
Sketching Principles - Sketching Red Routes - Responsive Design – Wireframing - Creatin Building a Prototype - Building High-Fidelity Mockups - Designing Efficiently with Tools Patterns - Conducting Usability Tests - Other Evaluative User Research Methods - Synthesizing - Prototype Iteration.	s - Interaction
UNIT V -LOW CODE -NO CODE TOOLS	6 Hours

Low code- No code Tools Essential Concepts of Figma - Setup and Configure Figma - Images, Shapes, and Tools - Working with Figma - Figma Components - Styles and Libraries in Figma - Cards and Layout Grids in Figma .

LAB CONTENTS:

30 Hours

Sample Experiments:

- 1. Designing a Responsive layout for an societal application.
- 2. Exploring various UI Interaction Patterns
- 3. Developing an interface with proper UI Style Guides
- 4. Developing Wireflow diagram for application using open source software
- 5. Exploring various open source collaborative interface Platform
- 6. Hands on Design Thinking Process for a new product
- 7. Brainstorming feature for proposed product
- 8. Defining the Look and Feel of the new Project
- 9. Create a Sample Pattern Library for that product (Mood board, Fonts, Colors based on UI principles)
- 10. Identify a customer problem to solve.
- 11. Designing a User Interface with Figma
- 12. Creating and Managing Layout Grids and Components in Figma.

Theory: 30Tutorial: 0	Practical: 30	Project: 0	Total: 60 Hours
-----------------------	---------------	------------	-----------------

REFERENCES:

- 1. "Joel Marsh, UX for Beginners, O'Reilly, 2022.
- 2. Jon Yablonski, Laws of UX: Using Psychology to Design Better Products & Services, O'Reilly, 2021.
- 3. Don Norman, The Design of Everyday Things: Revised and Expanded Edition, Basic Books, 2013.
- 4. Steve Krug, Don't Make Me Think: A Common Sense Approach to Web Usability, New Riders, 2014.
- 5. Jeffrey Zeldman and Ethan Marcotte, Responsive Web Design, A Book Apart, 2011.
- 6. Kim Goodwin, Designing for the Digital Age: How to Create Human-Centered Products and Services, Wiley, 2009.

ONLINE COURSES:

1. <u>https://www.coursera.org/learn/designing-user-interfaces-and-experiences-uiux</u>

U18ITE0228	Principles of DevOps	L	Т	Р	J	C
		2	0	2	0	3

Course Overview

The objective of this course is to understand the fundamentals of DevOps engineering and be fully proficient with DevOps terminologies, concepts, benefits, and deployment options to meet real world software development requirements.

	SE OUTCOMES									
After successful completion of this course, the students should be able to										
CO1:	Apply DevOps principles to meet software development requirements.[K3]									
CO2:	Understand different actions performed through Version control tools like Git[K2]									
CO3:	Apply the microservices architecture in the DevOps Environment.[K3]									
CO4:	Apply continuous integration and continuous deployment using Jenkins and docker[K3]									
CO5:	Analyze the use of configuration management tools like Ansible to distinguish between									
	different approaches to infrastructure. [K4]									

Pre-requisite : U18ITI5304-Software Engineering

COs	CO/PO MAPPING (S/M/W indicates strength of correlation) S-Strong, M-Medium, W-Weak												CO/PSO Mapping					
	PRO	PROGRAMME OUTCOMES (POs)													PSOs of IT			
	PO1	PO2	PO3	PO4	PO5	PO6	PO7	PO8	PO9	PO10	PO11	PO12	PSO1	PSO2	PSO3			
CO1	S		М							М		М						
CO2	S		М							М		М						
CO3		S		М										S				
CO4		S			М									S				
C05		S			М				М					S				

Course Assessment methods

Direct

14. Continuous Assessment Test I, II

15. Lab Assignment, Lab assessment, Open book test, Written tests (Theory)

16. End Semester Examination

Indirect

1. Course-end survey

THEORY COMPONENT O	CONTENTS		
Introduction To Devops			6 Hours
Overview of DevOps-DevOps L Social Coding Principle-Version pipeline.	2		U
Microservices			6 Hours
Monolith vs SOA vs Microserv Computing- Introduction to the			ntroduction to Serverless
Continuous Integration Using J	enkins		6 Hours
Essentials of Continuous Inte Creating a Jenkins Job- Configu a Jenkins Build and Jenkins wor	ration- Customizing Jenkins		
Configuration Management	•		6 Hours
Introduction - Infrastructure as Provisioning-Introduction to Ans Infrastructure Management	e	•	e e
Continuous Deployment:			6 Hours
Overview of Docker-Benefits Containers-Docker Workflow- base Images, Storing Images.		*	
LAB CONTENTS:			30 Hours
Theory: 30 Tutorial: 0	Practical: 30	Project: 0	Total: 60 Hours
 Version Control with Git and G Continuous Integration with J 	enkins		
 Customizing Jenkins with Plu Infrastructure as Code with A 	-		

- 5. Creating and Running Docker Containers.
- 6. Continuous Deployment with Docker and Jenkins.
- 7. Configuration Management and Infrastructure Provisioning with Ansible
- 8. Building and Managing Docker Workflows

REFERENCES:

1. Beginning Git and GitHub: A Comprehensive Guide to Version Control, Project Management, and Teamwork for the New Developer", Second Edition, 2019. 6.

2. Jeff Geerling, "Ansible for DevOps: Server and configuration management for humans", First Edition, 2015.

3. David Johnson, "Ansible for DevOps: Everything You Need to Know to Use Ansible for DevOps", Second Edition, 2016. 5. Mariot Tsitoara.

ONLINE COURSES:

- 1) <u>https://www.coursera.org/professional-certificates/devops-and-software-engineering</u>
- 2) <u>https://www.coursera.org/learn/intro-to-devops?specialization=devops-and-software-engineering</u>
- 3) <u>https://www.coursera.org/learn/intro-to-devops?specialization=devops-and-software-engineering</u>
- 4) <u>https://www.jenkins.io/doc/book/getting-started/</u>

OTHER PROFESSIONAL ELECTIVE COURSES

U18ITE0001 ARTIFICIAL INTELLIGENCE

L	Т	Р	J	С
3	0	0	0	3

COURSE OBJECTIVES:

- To introduce artificial intelligence (AI) principles and approaches.
- Develop a basic understanding of the building blocks of AI

COURSE OUTCOMES:

After Successful completion of this course, the students will be able to:

- CO1 Demonstrate the awareness of intelligent agents and problem solving using different search algorithms
- CO2 Interpret the use of different knowledge representation methods.
- **CO3** Make use of uncertain knowledge for planning and reasoning in AI applications
- **CO4** Explain the basics of decision making.
- CO5 Apply the knowledge of machine learning methods in AI applications

Pre-requisite: U18MAT3102 - DISCRETE MATHEMATICS

	CO/PO Mapping													PSO		
(5	(S/M/W indicates strength of correlation) S-Strong, M-Medium, W-Weak															
	Programme Outcomes(POs)															
COs	PO	PO	PO	PO	PO	PO	PO	PO	PO	PO	PO	PO	1	2	3	
	1	2	3	4	5	6	7	8	9	10	11	12				
CO1	S	M	M										Μ			
CO2	M	M											Μ			
CO3	S	M	M							М			Μ			
CO4	М												М			

CO5	М	М										М	М		
-----	---	---	--	--	--	--	--	--	--	--	--	---	---	--	--

COURSE ASSESSMENT METHODS:

Direct

- 1. Continuous Assessment Test I, II
- 2. Assignment, Group Presentation
- 3. End Semester Examination

Indirect

1. Course-end survey

REFERENCES:

- 1. Stuart Russell, Peter Norvig, "Artificial Intelligence A Modern Approach", 3rd Edition, Pearson Education / Prentice Hall of India, 2015.
- 2. Judith Hurwitz, Marcia Kaufman, "Cognitive Computing and Big Data Analytics", Wiley Publication, April 2015
- 3. Elaine Rich, Kevin Knight, ShivashankarB.Nair, "Artificial Intelligence", Tata McGraw Hill Publishing Company Limited. Third Edition, 2009
- 4. Nils J. Nilsson, "Artificial Intelligence: A new Synthesis", Harcourt Asia Pvt. Ltd., 2000.
- 5. George F. Luger, "Artificial Intelligence-Structures and Strategies For Complex Problem Solving", Pearson Education / PHI, 2002
- 6. David L. Poole, Alan K. Mackworth, Artificial Intelligence: Foundations of Computational Agents, Cambridge University Press, 2010.

Signature of BOS Chairman, IT

PLANNINGAND REASONING WITH UNCERTAIN KNOWLEDGE

Planning as search, partial order planning, construction and use of planning graphs, probability, connection to logic, independence, Bayes rule, Bayesian networks, probabilistic inference

DECISION-MAKING

Basics of utility theory, decision theory, sequential decision problems, elementary game theory

MACHINE LEARNING AND KNOWLEDGE ACQUISITION

Learning from memorization, examples, explanation, and exploration. learning nearest neighbour, naive Bayes, and decision tree classifiers, Q-learning for learning action policies, applications.

THEORY COMPONENT CONTENTS INTRODUCTION AND PROBLEM SOLVING

Intelligent Agents. forward and backward, state-space, blind, heuristic, problem-reduction, A, A*, AO*, minimax, constraint propagation, neural, stochastic, and evolutionary search algorithms

KNOWLEDGE REPRESENTATION AND REASONING

Ontologies, foundations of knowledge representation and reasoning, representing and reasoning about objects, relations, events, actions, time, and space; predicate logic, situation calculus, description logics, reasoning with defaults, reasoning about knowledge

10 Hours

8 Hours

10 Hours

9 Hours

U18ITE0002

DEEP LEARNING

L	Т	Р	J	С
3	0	0	0	3

COURSE OBJECTIVES:

- To acquire knowledge on the basics of neural networks.
- To implement neural networks using computational tools for variety of problems.
- To explore various deep learning algorithms

COURSE OUTCOMES:

After successful completion of this course, the students should be able to

- **CO1:** Explain the fundamental principles, theory and approaches for learning with deep neural networks
- **CO2:** Explain the main variants of deep learning and their typical applications
- **CO3:** Analyze the key concepts, issues and practices when training and modeling with deep architectures
- **CO4:** Analyze the learning tasks
- **CO5:** Apply deep learning in the context of other ML approaches

Pre-requisite: U18ITI7203 - MACHINE LEARNING

(S	/M/W	indica	tes stre	ength c			apping) S	-	g, M-N	/ledium	, W-We	ak	ŀ	PSO	
Programme Outcomes(POs)															
COs	PO	PO	PO	PO	PO	PO	PO	PO	PO	PO	PO	PO	1	2	3
	1	2	3	4	5	6	7	8	9	10	11	12			
CO1	S	Μ	М										Μ		
CO2	М	Μ											Μ		
CO3	S	Μ	М							М			Μ		
CO4	М												M		
CO5	М	М										М	М		

COURSE ASSESSMENT METHODS

Direct

- 1. Continuous Assessment Test I, II
- 2. Assignment, Group Presentation
- 3. End Semester Examination

Indirect

1. Course-end survey

THEORY COMPONENT CONTENTS

Introduction to Deep learning	9 Hours
Linear Regression - Nonlinear Regression - Logistic Regression Activation	
Convolutional Neural Networks (CNN)	9 Hours
CNN History- Understanding CNNs- CNN Application	

Recurrent Neural Networks (RNN)

Intro to RNN Model Long Short-Term memory (LSTM) Recursive Neural Tensor Network Theory Recurrent Neural Network Model

Unsupervised Learning

Applications of Unsupervised Learning-Restricted Boltzmann Machine-Collaborative Filtering with RBM

Autoencoders 9 Hours Introduction to Autoencoders and Applications- Autoencoders- Deep Belief Network

Theory: 45	Tutorial: 0	Practical: 0	Project: 0	Total: 45 Hours
1 11001 91 13	I utorian v	I factical.	I I UJUULI U	I otali 15 liouis

REFERENCES:

- 1. Ian Goodfellow, YoshuaBengio and Aaron Courville, "Deep Learning", The MIT Press
- 2. Rajiv Chopra, Deep Learning: A Practical Approach, Khanna Publication
- 3. Adam Gibson, Deep Learning: A Practitioner's Approach, O'Reilly Media, August 2017
- 4. MOOC, Deep Learning By Google, https://in.udacity.com/course/deep-learning--ud730
- 5. MOOC, Deep Learning https://www.coursera.org/specializations/deep-learning

Signature of BOS Chairman, IT

9 Hours

U18ITE0003 DATA VISUALIZATION

L	Т	Р	J	С
3	0	0	0	3

COURSE OBJECTIVES:

- To introduce visual perception and core skills for visual analysis.
- To understand visualization for time-series analysis. Ranking analysis, deviation analysis
- To understand visualization for distribution, correlation and multivariate analysis
- To understand issues and best practices in information dashboard design.

COURSE OUTCOMES:

After successful completion of this course, the students should be able to

- CO1 Explain principles of visual perception
- CO2 Apply core skills for visual analysis
- CO3 Explain visualization for time-series analysis and ranking analysis.
- **CO4** Outline visualization for deviation ,distribution , correlation and multivariate analysis
- CO5 Demonstrate the skills in information dashboard design

Pre-requisite: Nil

					CO/I	PO Ma	apping	5					PSO		
(S/N	(S/M/W indicates strength of correlation) S-Strong, M-Medium, W-Weak														
	Programme Outcomes(POs)														
COs	PO	PO	PO	PO	PO	PO	PO	PO	PO	РО	PO	PO	1	2	3
	1	2	3	4	5	6	7	8	9	10	11	12			
CO1	S	М	М										M		
CO2	М	М											M		
CO3	S	М	М							Μ			M		
CO4	М												M		
CO5	М				М					М		М	Μ		Μ

COURSE ASSESSMENT METHODS:

Direct

- 1. Continuous Assessment Test I, II
- 2. Assignment, Group Presentation
- 3. End Semester Examination

Indirect

1. Course-end survey

THEORY COMPONENT CONTENTS

CORE SKILLS FOR VISUAL ANALYSIS

Information visualization – effective data analysis – traits of meaningful data – visual perception –making abstract data visible – building blocks of information visualization – analytical interaction – analytical navigation – optimal quantitative scales – reference lines and regions – trellises and crosstabs – multiple concurrent views – focus and context – details on demand – over-plotting reduction – analytical patterns – pattern examples.

TIME-SERIES, RANKING, AND DEVIATION ANALYSIS

Time-series analysis – time-series patterns – time-series displays – time-series best practices – part-to-whole and ranking patterns – part-to-whole and ranking displays – best practices – deviation analysis – deviation analysis displays – deviation analysis best practices.

DISTRIBUTION, CORRELATION ANALYSIS

Distribution analysis – describing distributions – distribution patterns – distribution displays – distribution analysis best practices – correlation analysis – describing correlations – correlation patterns – correlation displays – correlation analysis techniques and best practices

MULTIVARIATE ANALYSIS

Multivariate analysis – multivariate patterns – multivariate displays – multivariate analysis techniques and best practices.

INFORMATION DASHBOARD DESIGN

Information dashboard – Introduction– dashboard design issues and assessment of needs – Considerations for designing dashboard-visual perception – Achieving eloquence.

REFERENCES:

- 1. Ben Fry, "Visualizing data: Exploring and explaining data with the processing environment", O'Reilly, 2008.
- 2. Edward R. Tufte, "The visual display of quantitative information", Second Edition, Graphics Press, 2001.
- 3. Evan Stubbs, "The value of business analytics: Identifying the path to profitability", Wiley, 2011.
- 4. Gert H. N. Laursen and JesperThorlund, "Business Analytics for Managers: Taking business intelligence beyond reporting", Wiley, 2010.
- 5. Nathan Yau, "Data Points: Visualization that means something", Wiley, 2013.
- 6. Stephen Few, "Information dashboard design: Displaying data for at-a-glance monitoring", second edition, Analytics Press, 2013.
- 7. Stephen Few, "Now you see it: Simple Visualization techniques for quantitative analysis", Analytics Press, 2009.

9 Hours

9 Hours

9 Hours

9 Hours

9 Hours

8. Tamara Munzner, Visualization Analysis and Design, AK Peters Visualization Series, CRC Press, Nov. 2014

Theory: 45Tutorial: 0Practical:0Project: 0Total: 45 Hours

U18ITE0004 INFORMATION CODING TECHNIQUES

L	Т	Р	J	С
3	0	0	0	3

COURSE OBJECTIVES:

- To understand Information properties and source coding techniques
- To acquire knowledge about error coding techniques for efficient transmission
- To understand various compression algorithms for data, Image and video

COURSE OUTCOMES:

After successful completion of this course, the students should be able to

- **CO1** Apply the suitable coding schemes for information.
- CO2 Make use of coding schemes for text compression .
- CO3 Illustrate the compression schemes for video and image.
- CO4 Utilize the various types of error control codes.
- CO5 Construct the code tree and state diagram for error control codes

Pre-requisite: Nil

((S/M/W	/ indica	ites str	ength		PO Ma relation		2	, M-M	edium,	W-We	ak	PSO)
	Programme Outcomes(POs)														
COs	PO	PO	PO	PO	PO	PO	PO	PO	PO	PO	PO	PO	1	2	3
	1	2	3	4	5	6	7	8	9	10	11	12			
CO1	М	М										М	M		
CO2	М	М										М	M		
CO3	М	М										М	M		
CO4	М	М										М	M		
CO5	М	М										М	М		

COURSE ASSESSMENT METHODS:

Direct

- 1. Continuous Assessment Test I, II
- 2. Assignment, Group Presentation
- 3. End Semester Examination

Indirect

1. Course-end survey

THEORY COMPONENT CONTENTS

INFORMATION THEORY

Information–Entropy-Informationrate-classificationofcodes-KraftMcMillaninequality-Source coding theorem–Shannon – Fano coding – Huffman coding–Extended Huffman coding – Joint and conditional entropies – Mutual information-Discrete memory less channels–BSC- BEC – Channel capacity-Shannon limit.

SOURCE CODING:TEXT, AUDIO AND SPEECH

Text:Adaptive Huffman Coding – Arithmetic Coding – LZW algorithm–Audio:Perceptual coding-Masking techniques – Psycho acoustic model-MEG Audio layersI,II,III,DolbyAC3-Speech: Channel Vocoder-Linear Predictive Coding.

SOURCE CODING : IMAGE AND VIDEO

Image and Video Formats–GIF–TIFF– SIF–CIF – QCIF–Image compression : READ- JPEG – Video Compression: Principles-I, B, P frames - Motion estimation - Motion compensation - H.261 -MPEG standard.

ERROR CONTROL CODING : BLOCK CODES

Definitions and Principles: Hamming weight-Hamming distance-Minimum distance decoding –Single parity codes – Hamming codes – Repetition codes – Linear block codes – Cyclic codes –Syndrome calculation-Encoder and decoder– Cyclic Redundancy check codes.

ERROR CONTROL CODING : CONVOLUTIONAL CODES 9 Ho

Convolutional codes – code tree – trellis-state diagram-Encoding–Decoding : Sequential search and Viterbi algorithm– Principle of Turbo coding.

REFERENCES:

- 1. Simon Haykin, Communication Systems, fourth edition, John Wiley & Sons, 2014.
- 2. Bose.R,-Information Theory, Coding And Cryptography, TMH 2011
- 3. Fred Halsall,Multimedia Communications: Applications, Networks, Protocols And Standards, Pearson Education Asia, 2011
- 4. Sayood.K, Introduction To Data Compression, Fourth edition, Elsevier, 2014.
- 5. Gravano. S, -Introduction To Error Control Codes, Oxford University Press, 2010.

9 Hours

9 Hours

9 Hours

9 Hours

Theory: 45Tutorial: 0Practical:0 Project: 0

Total: 45 Hours

U18ITE0005

WEB APPLICATION SECURITY

L	Т	Р	J	С
3	0	0	0	3

COURSE OBJECTIVES:

- Understand foundations of Web application paradigm
- Introduce the idea of penetration testing strategies
- Understand in detail about the vulnerabilities and defence mechanism

COURSE OUTCOMES:

After successful completion of this course, the students should be able to

- CO1 Explain the architecture web application architecture
- CO2 Demonstrate Core Defence Mechanisms
- CO3 Explain the authenticated attacking mechanism
- CO4 Explain various process of attacking user
- CO5 Design attacking mechanism for Native Software Vulnerabilities

Pre-requisite: U18ITT5001 - CRYPTOGRAPHY AND NETWORK SECURITY, U18ITI6203 - WEB TECHNOLOGY

				(CO/PC) Map	ping						PSO		
(S	/M/W i	ndicate	s streng	th of c	correla	tion)	S-St	trong, I	M-Med	ium, W	V-Wea	k			
Programme Outcomes(POs)															
COs	РО	PO	PO	PO	PO	PO	PO	PO	PO	PO	PO	PO	1	2	3
	1	2	3	4	5	6	7	8	9	10	11	12			
CO1	М	М										Μ	M		
CO2	М	М										M	M		Μ
CO3	М	М						S				M	M		M
CO4	М	М						S				M	M		Μ
CO5	Μ	М										М	Μ		Μ

COURSE ASSESSMENT METHODS:

Direct

- 1. Continuous Assessment Test I, II
- 2. Assignment, Group Presentation
- 3. End Semester Examination

Indirect

1. Course-end survey

THEORY COMPONENT CONTENTS

WEB APPLICATION ARCHITECTURE

9 Hours

Web Application Insecurity, Core Defense Mechanisms, Web Application Technologies, Mapping and Analyzing the Application

DEFENSE MECHANISMS

Bypassing Client Side Controls, Attacking Authentication, Attacking Session Management, Attacking Access Controls

ATTACKING MECHANISMS

Attacking Data Stores, Attacking Back-End Components, Attacking Application Logic

ATTACKING USERS

Attacking Users: Cross Site Scripting, Other Techniques, Automating Customized Attacks, Exploiting Information Disclosures

NATIVE SOFTWARE VULNERABILITIES

Attacking Native Compiled Applications, Attacking Application Architecture, Attacking the Application Server, Finding Vulnerabilities in the Source Code-Approaches and Signatures of Common Vulnerabilities

Theory: 45 Tutorial: 0 Practical: 0 Project: 0 Total: 45 Hours

REFERENCES:

- 1. DafyddStuttard and Marcus Pinto, "The Web Application Hacker's Handbook: Finding and Exploiting Security Flaws", 2nd edition, Wiley, 2011
- 2. Michael Cross, "Developer's Guide to Web Application Security" 1st Editiosyngress,2007
- 3. OWASP Top 10 Vulnerabilities at https://www.owasp.org/images/7/72/OWASP_Top_10-2017_%28en%29.pdf.pdf
- 4. https://www.udemy.com/topic/web-security

Signature of BOS Chairman, IT

9 Hours

9 Hours

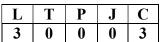
9 Hours

9 Hours

. .

U18ITE0006

BIOMETRIC SYSTEMS



COURSE OBJECTIVES:

- To understand the basics of Biometrics and its functionalities
- To expose the concept of IRIS and sensors
- To expose the context of Biometric Applications
- To learn to develop applications with biometric security

COURSE OUTCOMES:

After successful completion of this course, the students should be able to

- CO1 Identify the various Biometric technologies.
- CO2 Explain the role of biometric in the organization
- CO3 Design of an IRIS recognition system
- **CO4** Develop simple applications based on behavioral biometrics
- CO5 Summarize the need for biometric system in the society

Pre-requisites:Nil

					CO /	PO Ma	pping						PSO)
	(S/M/W indicates strength of correlation) S-Strong, M-Medium, W-Weak														
Programme Outcomes(POs)]		Í		
COs	PO	PO	PO	PO	PO	PO	PO	PO	PO	PO	PO	PO	1	2	3
	1	2	3	4	5	6	7	8	9	10	11	12			
CO1	M	M										М	Μ		
CO2	S	M										М	Μ		
CO3	M	M	M									М	Μ		
CO4	S	М						М				М			М
CO5	М	М						S				М			Μ

COURSE ASSESSMENT METHODS:

Direct

- 1. Continuous Assessment Test I, II
- 2. Assignment, Group Presentation
- 3. End Semester Examination

Indirect

1. Course Exit Survey

THEORY COMPONENT CONTENTS

INTRODUCTION

9 Hours

Person Recognition – Biometric systems –Biometric functionalities: verification, identification –Biometric systems errors - The design cycle of biometric systems – Applications of Biometric systems– Security and privacy issues

FINGER PRINT AND FACIAL RECOGNITION

FINGERPRINT: Introduction – Friction ridge pattern- finger print acquisition:sensing techniques, image quality –Feature Extraction –matching –indexing. FACE RECOGNITION: Introduction –Image acquisition: 2D sensors,3D sensors- Face detection-Feature extraction -matching.

IRIS AND OTHER TRAITS

Design of an IRIS recognition system-IRIS segmentation- normalization – encoding and matching IRIS quality –performance evaluation –other traits- ear detection –ear recognition –gait feature extraction and matching –challenges- hand geometry –soft biometrics.

BEHAVIORAL BIOMETRICS

Introduction –Features- classification of behavioral biometrics –properties of behavioral biometrics –signature –keystroke dynamics –voice- merits –demerits –applications- error sources-types –open issues –future trends.

APPLICATIONS AND TRENDS

Application areas: surveillance applications- personal applications –design and deployment – user system interaction-operational processes – architecture –application development –design validation disaster recovery plan-maintenance-privacy concerns.

Theory: 45	Tutorial: 0	Practical: 0	Project: 0	Total: 45 Hours
------------	-------------	--------------	------------	------------------------

REFERENCES:

- 1. James wayman,Anilk.Jain,ArunA.Ross,KarthikNandakumar, —Introduction to BiometricsSpringer, 2011
- 2. John Vacca "Biometrics Technologies and Verification Systems" Elsevier 2007
- 3. James Wayman, AnilJain, DavidMAltoni, DasioMaio(Eds) "Biometrics SystemsTechnology", Design and Performance Evalution. Springer 2005
- Khalid saeed with MarcinAdamski, TapalinaBhattasali, Mohammed K. Nammous, Piotrpanasiuk, mariusz Rybnik and soharabH.Sgaikh, —New Directions in Behavioral Biometrics, CRC Press 2017
- 5. Paul Reid "Biometrics For Network Security "Person Education 2004
- 6. Shimon K.Modi , Biometrics in Identity Management :concepts to applications, Artech House 2011

Signature of BOS Chairman, IT

9 Hours

9 Hours

9 Hours

U18ITE0007 BLOCKCHAIN TECHNOLOGY

L T P J C 3 0 0 0 3

COURSE OBJECTIVES

- To acquire the basic knowledge and understandings of Bitcoin
- To understand the mechanisms of Bitcoin, Ethereum, Hyperledger To understand the current trends of Blockchain

COURSE OUTCOMES:

After successful completion of this course, the students should be able to

- CO1 Discover the secure and efficient transactions with Bitcoin.
- CO2 Identify and analyze the applications of Bitcoin script
- CO3 Experiment with Bitcoin mining
- CO4 Develop private Blockchain environment and develop a smart contract on Ethereum
- **CO5** Build the Hyperledger architecture and the consensus mechanism applied in the Hyperledger

Pre-requisite: U18ITT5002 - CRYPTOGRAPHY AND NETWORK SECURITY

	(S/M/V	W indic	ates st	rength		PO M elation			g, M-M	edium, '	W-Weal	C]	PSC)
	Programme Outcomes(POs)														
Cos	PO	PO	PO	PO	PO	PO	PO	PO	PO	PO	PO	PO	1	2	3
	1	2	3	4	5	6	7	8	9	10	11	12			
CO1	S	M	M	M								М	M		
CO2	S	M	M										M		
CO3	S	M	M												Μ
CO4	S	S	M	М								Μ			Μ
CO5	S	М	М									М			Μ

COURSE ASSESSMENT METHODS:

Direct	
1. Coi	ntinuous Assessment Test I, II
2. Ass	signment, Group presentation
3. End	d Semester Exam
Indire	ect
1.Cour	rse Exit Survey

THEORY COMPONENT CONTENTS

CRYPTOCURRENCY AND BLOCKCHAIN- INTRODUCTION

Cryptography and Cryptocurrency- Anonymity and Pseudonymity in Crypto currencies Digital Signatures-Cryptocurrency Hash Codes. Distributed networks-Blockchain- An Introduction Distinction between databases and Blockchain- Distributed ledger Blockchain ecosystem-Blockchain structure- Blockchain technology- Working - Permission and permission-less Blockchain

BITCOIN AND BLOCKCHAIN

Bitcoin – history- Bitcoin- usage, storage, selling, transactions, working- Invalid Transactions-Parameters that invalidate the transactions- Scripting language in Bitcoin Applications of Bitcoin script- Nodes and network of Bitcoin- Bitcoin ecosystem

BITCOIN MINING

Purpose of mining- Algorithm used in mining- Mining hardware- Bitcoin mining pools cloud mining of Bitcoin -Mining Incentives-Security and centralizations

ETHEREUM

The Ethereum ecosystem, DApps and DAOs - Ethereum working- Solidity- Contract classes, functions, and conditionals- Inheritance & abstract contracts- Libraries- Types & optimization of Ether- Global variables- Debugging- Future of Ethereum- Smart Contracts on Ethereum-different stages of a contract deployment- Viewing Information about blocks in Blockchain-Developing smart contract on private Blockchain- Deploying contract from web and console

HYPERLEDGER

Hyperledger Architecture- Consensus- Consensus & its interaction with architectural layers-Application programming interface- Application model -Hyperledger frameworks-Hyperledger Fabric -Various ways to create Hyperledger Fabric Blockchain network- Creating and Deploying a business network on Hyperledger Composer Playground- Testing the business network definition- Transferring the commodity between the participants

Theory: 45Tutorial : 0Practical : 0Project : 0Total hours: 45

REFERENCES:

- 1. Mastering Bitcoin: Unlocking Digital Cryptocurrencies, by Andreas M Antonopoulos 2018
- 2. Ethereum: Blockchains, Digital Assets, Smart Contracts, Decentralized Autonomous Organizations-2016.

OTHER ONLINE COURSES:

- 1. https://www.coursera.org/learn/ibm-blockchain-essentials-for-developers
- 2. https://www.coursera.org/learn/blockchain-basics

Signature of BOS Chairman, IT

9 hours

9 hours

9 hours

9 hours

U18ITE0008 ADHOC AND SENSOR NETWORKS

COURSE OBJECTIVES

- Understand the design issues and challenges in ad hoc and sensor networks.
- Learn the differenttypes of MAC and routing protocols of ad hoc networks.
- Learn the architecture and protocols of wireless sensor network

COURSE OUTCOMES:

After successful completion of this course, the students should be able to

- **CO1** Explain the concept of ad hoc and sensor networks, their applications and typical node and network architectures.
- **CO2** Explain the working of different types of adhoc routing protocols.
- **CO3** Compare wireless routing protocol's function and their implications on network performance
- CO4 Explain the sensor network characteristics, sensor databases and query processing.

Explain various security threats to ad hoc networks and describe proposed **CO5** solutions

Pre-requisite: U18ITI4204- COMPUTER NETWORKS

	(S/M/	/W indi	cates s	trength			(apping a) S		g, M-M	edium, V	W-Weak		ŀ	PSO	
	Programme Outcomes(POs)														
Cos	PO	PO	PO	PO	PO	PO	PO	PO	PO	PO	PO	PO	1	2	3
	1	2	3	4	5	6	7	8	9	10	11	12			
CO1	M												M		
CO2	М			W									M		
CO3	М		М										M		
CO4	М										W	М	M		
CO5	М	W		М		W	М						M		

COURSE ASSESSMENT METHODS:

Direct

- 1. Continuous Assessment Test I, II
- 2. Assignment, Group presentation
- 3. End Semester Exam

Indirect

L	Т	P	J	C
3	0	0	0	3

1.Course Exit Survey THEORY COMPONENT CONTENTS

INTRODUCTION

Characteristics of wireless channel - Wireless local loop - IEEE 802.16 standard – HIPERACCESS -Ad hoc wireless networks: Introduction and issues - MAC protocols: Design issues - Goals and classification - MACAW: A media access protocol for wireless LANs-Distributed packet reservation multiple access protocol-Distributed priority scheduling and Medium access in Ad hoc networks- MAC protocol using directional antennas.

ROUTING PROTOCOLS

Design issues - Classification - Wireless routing protocol - Location aided routing- Zone routing protocol - Hierarchical state routing protocol - Power aware routing protocol -Operation of multicast routing protocols - Classification of multicast routing protocols -Application-Dependent multicast routing

SECURITY IN AD HOC NETWORKS

Security in ad hoc wireless networks – Network security requirements - Issues and challenges in security provisioning – Network security attacks – key management – secure routing in Ad hoc networks

WIRELESS SENSOR NETWORKS

Architecture - Data dissemination - Date gathering - MAC protocols - Location discovery -Quality of sensor networks - Case study

SENSOR NETWORK DATABASE

Sensor database challenges – Querying the physical environment – Query interfaces - High level database organization - In-Network aggregation - Temporal data - Emerging Applications.

Theory: 45 Tutorial : 0 Practical: 0 Project: 0 **Total hours:45**

REFERENCES:

- 1. Siva Ram Murthy. C and Manoj B.S, "Ad hoc Wireless Networks: Architectures And Protocols ", Prentice Hall PTR, 2004
- 2. Toh C.K., "Ad hoc Mobile Wireless Networks: Protocols And Systems", Prentice Hall PTR, First edition 2002
- 3. Mohammad Ilyas, "The Handbook Of Ad hoc Wireless Networks", CRC press, 2002
- 4. Charles E. Perkins, "Ad hoc Networking", Addison-Wesley, 2000
- 5. Stefano Basagni, et al "Mobile Ad hoc Networking", Wiley -IEEE press, 2004
- 6. Zhao, Guibas "Wireless Sensor Networks", Morgan Kaufmann Publications, 2004

Signature of BOS Chairman, IT

9 Hours

9 Hours

9 Hours

9 Hours

8ITE0009 NEXT GENERATION NETWORKS

L	Т	P	J	С
3	0	0	0	3

COURSE OBJECTIVES

- To learn the technical, economic and service advantages of next generation networks.
- To learn the evolution of technologies of 4G and beyond.
- To learn Software defined Mobile Network issues and integrating challenges with LTE.
- To explore the NGN framework catering the services of end user with QoS provisioning.
- To learn about the NGM management and standards.

COURSE OUTCOMES:

After successful completion of this course, the students should be able to

- CO1 Describe the issues and challenges of wireless domain in future generation network design
- **CO2** Explain the evolution of technologies of 4G and beyond
- **CO3** Explore the LTE concepts and technologies
- **CO4** Outline the process of integrating SDN with LTE
- CO5 Explain the NGN architectures, management and standardizations

Pre-requisite: U18ITI4204- COMPUTER NETWORKS

					CO/P	PO Maj	pping							PSO	
	(S/M/V	N indic	ates str	ength o	f correl	lation)	S-S	trong, l	M-Med	ium, W	/-Weak	5			
		Programme Outcomes(POs)													
COs	PO	PO	PO	PO	PO	PO	PO	PO	PO	PO	PO	PO	1	2	3
	1	2	3	4	5	6	7	8	9	10	11	12			
CO1	М												M		
CO2	М												M		
CO3	М			М									M		
CO4	М	М		М								W	M		М
CO5	М					W		W				М	М	М	

COURSE ASSESSMENT METHODS:

- 1. Continuous Assessment Test I, II
- 2. Assignment, Group presentation
- 3. End Semester Exam

Indirect

1. Course Exit Survey

THEORY COMPONENT CONTENTS

INTRODUCTION

Evolution of public mobile services -motivations for IP based services, Wireless IP network architecture –3GPP packet data network architecture. Introduction to next generation networks - Changes, Opportunities and Challenges, Technologies, Networks, and Services, Next Generation Society, future Trends.

4G AND BEYOND

Introduction to LTE-A -Requirements and Challenges, network architectures -EPC, E-UTRAN architecture-mobility management, resource management, services, channel -logical and transport channel mapping, downlink/uplink data transfer, MAC control element, PDU packet formats, scheduling services, random access procedure.

SDMN-LTE INTEGRATION

SDN paradigm and applications, SDN for wireless-challenges, Leveraging SDN for 5G network subiquitous connectivity-mobile cloud-cooperative cellular network-restructuring mobile networks to SDN-SDN/LTE integration benefits.

NGN ARCHITECTURE

Evolution towards NGN-Technology requirements, NGN functional architecture- Transport stratum, service stratum, service/ content layer and customer terminal equipment function. NGN entities, Network and Service evolution -fixed, mobile, cable and internet evolution towards NGN.

NGN MANAGEMENT AND STANDARDIZATION

NGN requirements on Management-Customer, third party, Configuration, Accounting, performance, device and information management. Service and control management- End-to-End QoS and security. ITU and GSI-NGN releases, ETSI-NGN concept and releases, NGMN alliance and NGMN.

Theory: 45 **Tutorial : 0 Practical : 0 Project : 0 Total hours:45 REFERENCES:**

- 1. Jingming Li Salina, Pascal Salina "Next Generation Networks-perspectives and potentials" Wiley, January 2008.
- 2. MadhusangaLiyanage, Andrei Gurtov, Mika Ylianttila, "Software Defined Mobile Networks beyond LTE Network Architecture", Wiley, June 2015.
- 3. Martin Sauter,"3G,4G and Beyond bringing networks, devices and web together", Wiley, 2nd edition-2013.
- 4. Savo G Glisic," Advanced Wireless Networks- Technology and Business models", Wiley, 3rd edition-2016.
- 5. Thomas Plavyk, -Next generation Telecommunication Networks, Services and Management^I, Wiley & IEEE Press Publications, 2010.

Signature of BOS Chairman, IT

9 Hours

9 Hours

9 Hours

9 Hours

L	Т	P	J	С
3	0	0	0	3

COURSE OBJECTIVES:

- To learn the fundamentals of software defined networks.
- To understand the separation of the data plane and the control plane.
- To study about the SDN Programming and applications.

COURSE OUTCOMES:

After successful completion of this course, the students should be able to

- CO1 Describe the integration of SDN with LTE
- CO2 Explain the evolution and components of software defined networks
- CO3 Explain the use of SDN in the current networking scenario
- CO4 Design and develop various applications of SDN
- CO5 Make use of Tools and Languages for programming SDN.

Pre-requisite: U18ITI4204- COMPUTER NETWORKS

	CO/PO Mapping (S/M/W indicates strength of correlation) S-Strong, M-Medium, W-Weak											PSO			
	Programme Outcomes(POs)														
Cos	PO	PO	PO	PO	PO	PO	PO	PO	PO	РО	PO	PO	1	2	3
	1	2	3	4	5	6	7	8	9	10	11	12			
CO1	M									М			M		
CO2	М									М			M		
CO3	М			W						М			M		
CO4	М	М	М							М			Μ	Μ	
CO5	М	М	М		М					М		М	Μ	Μ	Μ

COURSE ASSESSMENT METHODS:

Direct

- 1. Continuous Assessment Test I, II
- 2. Assignment, Group presentation
- 3. End Semester Exam

Indirect

1. course Exit Survey

THEORY COMPONENT CONTENTS

INTRODUCTION

History of Software Defined Networking (SDN) - Modern Data Center - Traditional Switch Architecture - Why SDN - Evolution of SDN - How SDN Works - Centralized and Distributed Control and Date Planes.

OPEN FLOW & SDN CONTROLLERS

Open Flow Specification - Drawbacks of Open SDN, SDN via APIs, SDN via Hypervisor-Based Overlays - SDN via Opening up the Device - SDN Controllers - General Concepts

DATA CENTERS

Multitenant and Virtualized Multitenant Data Center - SDN Solutions for the Data Center Network – VLANs – EVPN – VxLAN – NVGRE

SDN PROGRAMMING

Programming SDNs: Northbound Application Programming Interface, Current Languages and Tools, Composition of SDNs - Network Functions Virtualization (NFV) and Software Defined Networks: Concepts, Implementation and Applications

SDN

Juniper SDN Framework - IETF SDN Framework - Open Daylight Controller - Floodlight Controller - Bandwidth Calendaring - Data Center Orchestration

Theory: 45 **Tutorial: 0 Practical: 0 Project : 0 Total hours:45**

REFERENCES

- 1. Paul Goransson and Chuck Black, -Software Defined Networks: A Comprehensive Approach, First Edition, Morgan Kaufmann, 2014.
- 2. Thomas D. Nadeau, Ken Gray, -SDN: Software Defined Networks, O'Reilly Media, 2013.
- 3. SiamakAzodolmolky, -Software Defined Networking with Open Flow, Packet Publishing, 2013.
- 4. Vivek Tiwari, -SDN and Open Flow for Beginners, Amazon Digital Services, Inc., 2013.
- 5. Fei Hu, Editor, —Network Innovation through Open Flow and SDN: Principles and Design, CRC Press, 2014.

Signature of BOS Chairman, IT

9 Hours

9 Hours

9 Hours

9 Hours

U18ITE0011

DISTRIBUTED SYSTEMS

L	Т	Р	J	С
3	0	0	0	3

COURSE OBJECTIVES:

- Understand the foundations of Distributed Systems.
- Introduce the idea of peer to peer services and file system.
- Understand in detail the system level and support required for distributed system.
- Understand the issues involved in process and resource management.

COURSE OUTCOMES:

After successful completion of this course, the students should be able to

- CO1 Explain the architecture of distributed systems
- CO2 Demonstrate remote method invocation and objects.
- CO3 Explain the distributed file system tools
- CO4 Explain various process synchronization methods & ways to achieve its consistency
- CO5 Design process and resource management systems

Pre-requisite: U18ITT4001 - OPERATING SYSTEM

					CO/P	O Map	ping							PSO	
(5	S/M/W	/ indica	tes stre	ngth of	f correla	ation)	S-St	rong, M	1-Medi	um, W	/-Weak	-			
Programme Outcomes(POs)															
COs	PO	PO	PO	PO	PO	PO	PO	PO	PO	PO	PO	PO	1	2	3
	1	2	3	4	5	6	7	8	9	10	11	12			
CO1	М	М										М	M		
CO2	М	М										Μ	M		
CO3	М	М										Μ	M		
CO4	М	М										М	M		
CO5	Μ	Μ							М			М	М		

COURSE ASSESSMENT METHODS:

Direct

- 1. Continuous Assessment Test I, II
- 2. Assignment, Group Presentation
- 3. End Semester Examination

Indirect

1. Course Exit Survey

THEORY COMPONENT CONTENTS

INTRODUCTION

9 Hours

Examples of Distributed Systems–Trends in Distributed Systems – Focus on resource sharing – Challenges. Case study: World Wide Web.

COMMUNICATION IN DISTRIBUTED SYSTEM

System Model - Inter process Communication - the API for internet protocols - External data representation and Multicast communication. Network virtualization: Overlay networks. Case study: MPI Remote Method Invocation and Objects: Remote Invocation - Introduction -Request-reply protocols - Remote procedure call - Remote method invocation. Case study: Java RMI - Group communication - Publish-subscribe systems - Message queues - Shared memory approaches -Distributed objects - Case study: Enterprise Java Beans from objects to components.

PEER TO PEER SERVICES AND FILE SYSTEM

Peer-to-peer Systems - Introduction - Napster and its legacy - Peer-to-peer - Middleware -Routing overlays. Overlay case studies: Pastry, Tapestry- Distributed File Systems -Introduction - File service architecture - Andrew File system. File System: Features-File model -File accessing models - File sharing semantics Naming: Identifiers, Addresses, Name Resolution -Name Space Implementation – Name Caches – LDAP.

SYNCHRONIZATION AND REPLICATION

Introduction - Clocks, events and process states - Synchronizing physical clocks- Logical time and logical clocks - Global states - Coordination and Agreement - Introduction - Distributed mutual exclusion - Elections - Transactions and Concurrency Control- Transactions -Nested transactions - Locks - Optimistic concurrency control - Timestamp ordering - Atomic Commit protocols -Distributed deadlocks - Replication - Case study - Coda.

PROCESS & RESOURCE MANAGEMENT

Process Management: Process Migration: Features, Mechanism - Threads: Models, Issues, Implementation. Resource Management: Introduction- Features of Scheduling Algorithms - Task Assignment Approach – Load Balancing Approach – Load Sharing Approach.

Tutorial: 0 Practical: 0 **Project: 0 Total: 45 Hours** Theory: 45

REFERENCES:

- 1. George Coulouris, Jean Dollimore, Tim Kindberg, , "Distributed Systems: Concepts and Design", 5th Edition, Pearson Education, 2011.
- 2. A.tS. Tanenbaum and M. V. Steen, "Distributed Systems: Principles and Paradigms", Second Edition, Prentice Hall, 2006.
- 3. MukeshSinghal and N. G. Shivaratri, —Advanced Concepts in Operating Systems, 1st Edition, McGraw-Hill, 2011.
- 4. Liu M.L., "Distributed Computing, Principles and Applications", Pearson Education, 2004.
- 5. Nancy A Lynch, "Distributed Algorithms", Morgan Kaufman Publishers, USA, 2003.

9 Hours

9 Hours

9 Hours

U18ITE0012 PRINCIPLES OF COMPILER DESIGN

L	Τ	Р	J	С
3	0	0	0	3

COURSE OBJECTIVES:

- To introduce the major concept areas of language translation and compiler design.
- To enrich the knowledge in various phases of compiler ant its use, code optimization techniques, machine code generation, and use of symbol table.
- To extend the knowledge of parser by parsing LL parser and LR parsers.

COURSE OUTCOMES:

After successful completion of this course, the students should be able to

- CO1 Explain the various phases of a compiler
- CO2 Construct DFA from a given regular expression
- CO3 Outline the top-down and bottom-up parsing techniques
- **CO4** Develop the intermediate codes
- **CO5** Identify various types of optimizations on intermediate code and generate assembly code

Pre-requisite: Nil

CO/PO Mapping											PSO)		
(S/M/W indicates strength of correlation) S-Strong, M-Medium, W-Weak															
	Programme Outcomes(POs)														
COs	PO	PO	PO	PO	PO	PO	PO	PO	PO	PO	PO	PO	1	2	3
	1	2	3	4	5	6	7	8	9	10	11	12			
CO1	M	W											M		
CO2	S	М											M		
CO3	M	М										W	M		
CO4	M	М											M		
CO5	М	М								М			Μ		

COURSE ASSESSMENT METHODS:

Direct

- 1. Continuous Assessment Test I, II
- 2. Assignment, Group Presentation
- 3. End Semester Examination

Indirect

1. Course-end survey

THEORY COMPONENT CONTENTS INTRODUCTION AND LEXICAL ANALYSIS

9 Hours

Signature of BOS Chairman, IT

Language Processors - The Structure of Compiler - Applications of Compiler Technology -Programming Language Basics. Lexical Analysis - The Role of the Lexical Analyzer - Input Buffering - Specification of Tokens - Recognition of Tokens - The Lexical-Analyzer Generator - LEX- Finite Automata - From Regular Expression to Automata - Design of a Lexical-Analyzer Generator - Optimization of DFA-based Pattern Matchers.

SYNTAX ANALYSIS

Introduction - Context-Free Grammars - Writing a Grammar - Top-Down Parsing - Recursive-Descent Parsing and Predictive Parsers - Bottom-up Parsing - Shift-Reduce Parsing and Operator Precedence Parsing - Introduction to LR Parsing: Simple LR - More Powerful LR Parsers - Canonical LR and LALR Parsers.

INTERMEDIATE CODE GENERATION

Variants of Syntax Trees - Three-Address Code - Types and Declarations - Translation of Expressions - Type Checking - Control Flow - Back patching - Switch-Statements -Intermediate Code for Procedures.

CODE GENERATION

Issues in the Design of a Code Generator - The Target Language - Addresses in the Target Code - Basic Blocks and Flow Graphs - Optimization of Basic Blocks - A Simple Code Generator - Peephole Optimization.

CODE OPTIMIZATION AND RUN-TIME ENVIRONMENT 9 Hours

The Principal Sources of Optimization – Introduction of Data-Flow Analysis – Loops in Flow Graphs Run-Time Environments - Storage Organization - Stack Allocation of Space - Heap Management.

Tutorial: 0 **Project: 0 Total: 45 Hours** Theory: 45 **Practical:0**

REFERENCES:

- 1. Alfred V. Aho et al "Compilers Principles, Techniques and Tools", Second edition, Pearson Education,2011.
- 2. Allen I. Holub, "Compiler Design in C", Prentice Hall of India, 2003.
- 3. Fischer C.N. and LeBlanc R.J. "Crafting a Compiler with C", Benjamin Cummings, 2003.
- 4. Bennet J.P. "Introduction to Compiler Techniques", Second edition, Tata McGraw-Hill, 2003.
- 5. Kenneth C. Louden, "Compiler Construction: Principles and Practice", Thompson Learning, 2003.

9 Hours

9 Hours

U18ITE0013 GRAPHICS AND MULTIMEDIA

L	Т	Р	J	С		
3	0	0	0	3		

COURSE OBJECTIVES:

- To know the basics of computer graphics output primitives.
- To appreciate illumination and color models
- To gain knowledge about graphics hardware devices and software used
- To understand the 2D and 3D concepts with modeling.
- To know the basics of multimedia, compression, file handling and hypermedia.

COURSE OUTCOMES

After successful completion of this course, the students should be able to

CO1: Explain graphics output primitives and color models.

CO2: Apply 2D and 3D geometric transformations on objects.

CO3: Summarize the graphics modeling process.

CO4: Describe the basics of multimedia, compression, file handling and hypermedia.

CO5: Model a simple application with animation.

Pre-requisites: Nil

(S/M/	CO/PO Mapping (S/M/W indicates strength of correlation) S-Strong, M-Medium, W-Weak														
COs	Programme Outcomes(POs)												PSOs		
	PO	PO	PO	PO	PO	PO	PO	PO	PO	PO	PO	PO	PSO	PSO	PSO
	1	2	3	4	5	6	7	8	9	10	11	12	1	2	3
CO1	M	M													
CO2	S	М			М								М		
CO3	М	М													
CO4	M	М													
CO5	S	S			S	S			S	S	S	S	М		М

Course Assessment methods

Direct

- 1. Continuous Assessment Test I, II
- 2. Assignment
- 3. Mini Project
- 4. End Semester Examination

Indirect

1. Course-end survey

THEORY COMPONENT CONTENTS

ILLUMINATION AND COLOR MODELS

Light sources - basic illumination models - halftone patterns and dithering techniques; Properties of light - Standard primaries and chromaticity diagram; Intuitive color concepts -RGB color model - YIQ color model - CMY color model - HSV color model - HLS color model; Color selection. Output primitives - points and lines, line drawing algorithms, loading the frame buffer, line function; circle and ellipse generating algorithms; Pixel addressing and object geometry, filled area primitives.

TWO-DIMENSIONAL GRAPHICS

Two dimensional geometric transformations - Matrix representations and homogeneous coordinates, composite transformations; Two dimensional viewing – viewing pipeline, viewing coordinate reference frame; window-to-viewport coordinate transformation, Two dimensional viewing functions; clipping operations – point, line, and polygon clipping algorithms.

THREE-DIMENSIONAL GRAPHICS

Three dimensional concepts; Three dimensional object representations - Polygon surfaces-Polygon tables- Plane equations - Polygon meshes; Curved Lines and surfaces, Quadratic surfaces; Blobby objects; Spline representations - Bezier curves and surfaces -B-Spline curves and surfaces.

TRANSFORMATION AND VIEWING: Three dimensional geometric and modeling transformations – Translation, Rotation, Scaling, composite transformations; Three dimensional viewing - viewing pipeline, viewing coordinates, Projections, Clipping; Visible surface detection methods. CASE STUDY: OPENGL Programming

MULTIMEDIA SYSTEM DESIGN & MULTIMEDIA FILE 9 Hours HANDLING

Multimedia basics - Multimedia applications - Multimedia system architecture - Evolving technologies for multimedia - Defining objects for multimedia systems - Multimedia data interface standards - Multimedia databases. Compression and decompression - Data and file format standards - Multimedia I/O technologies - Digital voice and audio - Video image and animation - Full motion video - Storage and retrieval technologies.

HYPERMEDIA

Multimedia authoring and user interface - Hypermedia messaging - Mobile messaging -Hypermedia message component - Creating hypermedia message - Integrated multimedia message standards - Integrated document management - Distributed multimedia systems. CASE STUDY: BLENDER GRAPHICS - Blender Fundamentals-Drawing Basic Shapes-Modelling-Shading & Textures-Wrapping

Theory: 45 Tutorial: 0 **Practical: 0 Project: 0 Total: 45 Hours**

Signature of BOS Chairman, IT

11 Hours

7 Hours

9 Hours

REFERENCES

- 1. Donald Hearn, M. Pauline Baker, "Computer Graphics", Second edition, Prentice Hall, 2014.
- 2. PrabhatK.Andleigh, Kiran Thakrar, "Multimedia Systems Design", Prentice Hall India, 2013.
- 3. Foley, Vandam, Feiner and Hughes, "Computer Graphics: Principles and Practice", 3rdEdition, Addison Wesley Professional, 2013.
- 4. Jeffrey McConnell, "Computer Graphics: Theory into Practice", Jones and BartlettPublishers,2006.
- 5. Hill F S Jr., "Computer Graphics using OpenGL", 2nd edition, Maxwell Macmillan, 2001.
- 6. Ze-Nian Li and Mark S. Drew, "Fundamentals of Multimedia", First Edition, Pearson Education, 2004.
- 7. https://blender.org/support/tutorials/

U18ITE0014 BUSINESS INTELLIGENCE

L	Т	Р	J	С
3	0	0	0	3

COURSE OBJECTIVES:

• To provide insight to businesses and professionals, helping them make better decisions, gain competitive advantage and enhance return on investment.

COURSE OUTCOMES:

After successful completion of this course, the students should be able to

CO1:Explain the Business Intelligent Environment

CO2:Describe the Business Intelligence Architecture

CO3: Outline the usage of ETL in Business Intelligence

CO4:Explore the Emerging trends in Business Intelligence

Pre-requisite : NIL

CO/PO Mapping

(S/M/W indicates strength of correlation) S-Strong, M-Medium, W-Weak

COs		Programme Outcomes(POs)											PSOs		
	PO	PO	PO	PO	PO	PO	PO	PO	PO	PO	PO	PO	PSO	PSO	PSO
	1	2	3	4	5	6	7	8	9	10	11	12	1	2	3
CO1	M												М		
CO2	M												М		
CO3	М													М	
CO4	М	М	М		М			М		S	М				М

COURSE ASSESSMENT METHODS

Direct

- 1. Continuous Assessment Test I, II (Theory component)
- 2. Assignment, Group Presentation (Theory component)
- 3. End Semester Examination (Theory and Lab components)

Indirect

1. Course-end survey

THEORY COMPONENT CONTENTS

INRODUCTION

9 Hours

BI and Information Exploitation - BI Definitions & Concepts - Business Applications of BI-Organizational preparedness for BI and Analytics - Types of BI Users – Planning

BUSINESS INTELLIGENCE ENVIRONMENT

BI Framework - Services and system Evolution - Business Processes and Information flow - Data Requirements Analysis

BUSINESS INTELLIGENCE ARCHITECTURE

Data Modelling and Analytics - Analytical Platforms - Types of Metadata - Semantic Metadata Processes for Business Analytics - Data profiling - Business Rules

DATA QUALITY

Types of Data Flaws - Dimensions of Data Quality – Assessment – Rules - Data Cleansing - Data Integration – ETL - Data latency and Synchrony

BUSINESS INTELLIGENCE TRENDS

Knowledge Discovery and Data Mining for Predictive Analytics - Repurposing publicly available Data - Knowledge Delivery - Emerging BI Trends - Case study.

Theory: 45 Tutorial: 0 Practical: 0 Project: 0 Total: 45 Hours

REFERENCES:

- 1. David Loshin, "Business Intelligence", Second Edition, Morgan Kaufmann Series, 2013
- 2. Mike Bierre, "Business Intelligence for the Enterprise", IBM Press, 2003
- 3. Larissa T. Moss, ShakuAtre, "Business Intelligence Roadmap: The Complete Project Lifecycle for Decision-Support Applications", Addison-Wesley, 2003
- 4. CindiHowson, "Successful Business Intelligence: Secrets to Making BI a Killer App", McGraw-Hill, 2008
- 5. Brain, Larson, "Delivering business intelligence with Microsoft SQL server 2008", McGraw-Hill, 2009

Signature of BOS Chairman, IT

9 Hours

9 Hours

9 Hours

U18ITE0015 NATURAL LANGUAGE PROCESSING

L	Т	Р	J	С
3	0	0	0	3

COURSE OBJECTIVES:

- To learn the fundamentals of natural language processing
- To learn the language models in NLP
- To understand the role of semantics of sentences and pragmatics
- To identify the NLP techniques in IR applications

COURSE OUTCOMES:

After successful completion of this course, the students should be able to

CO1: Explain the language models

CO2:Analyze the natural language text

CO3: Generate the natural language

CO4:Do machine translation

CO5:Apply information retrieval techniques

Pre-requisite : NIL

CO/PO Mapping

(S/M/W indicates strength of correlation)

S-Strong, M-Medium, W-Weak

COs					Progra	amme O	utcome	s(POs)					PSOs			
	РО 1	PO 2	PO 3	PO 4	PO 5	PO 6	PO 7	PO 8	PO 9	PO 10	PO 11	PO 12	PSO 1	PSO 2	PSO 3	
CO1	М												M			
CO2	М		М	М	М					М			М			
CO3	М		М		М					М			М			
CO4	М		М		М					М			М			
CO5	М		М		М					М			М			

COURSE ASSESSMENT METHODS

Direct

- 1. Continuous Assessment Test I, II (Theory component)
- 2. Assignment, Group Presentation (Theory component)
- 3. End Semester Examination (Theory and Lab components)

Indirect

1. Course-end survey

- First Edition, OReilly Media, 2009.
- Manning, Christopher and Heinrich, Schutze, "Foundations of Statistical Natural Language 6. Processing", MIT Press, 1999.
- 7. Radford, Andrew et. al., "Linguistics, An Introduction", Cambridge University Press, 1999.

THEORY COMPONENT CONTENTS

OVERVIEW AND LANGUAGE MODELING

Overview: Origins and challenges of NLP-Language and Grammar-Processing Indian Languages - NLP Applications-Information Retrieval. Language Modeling: Various Grammar- based Language Models-Statistical Language Model

WORD LEVEL AND SYNTACTIC ANALYSIS

Word Level Analysis: Regular Expressions-Finite-State Automata-Morphological Parsing-Spelling Error Detection and correction-Words and Word classes-Part-of Speech Tagging. Syntactic Analysis: Context-free Grammar-Constituency- Parsing-Probabilistic Parsing.

SEMANTIC ANALYSIS AND DISCOURSE PROCESSING 9 Hours

Meaning Representation-Lexical Ambiguity-Semantic Analysis: Semantics-Word Sense Disambiguation. Discourse Processing: cohesion-Reference Resolution- Discourse Coherence and Structure

NATURAL LANGUAGE GENERATION AND MACHINE TRANSLATION 9 Hours

Natural Language Generation: Architecture of NLG Systems- Generation Tasks and Representations- Application of NLG. Machine Translation: Problems in Machine Translation-Characteristics of Indian Languages- Machine Translation Approaches-Translation involving Indian Languages

INFORMATION RETRIEVAL AND LEXICAL RESOURCES 9 Hours

Information Retrieval: Design features of Information Retrieval Systems-Classical, Nonclassical, Alternative Models of Information Retrieval - valuation Lexical Resources: World Net-Frame Net- Stemmers-POS Tagger- Research Corpora.

Theory: 45 Tutorial: 0 Practical: 0 Project: 0 **Total: 45 Hours**

REFERENCES:

- 1. Tanveer Siddiqui, U.S. Tiwary, "Natural Language Processing and Information Retrieval", Oxford University Press, 2008.
- 2. Daniel Jurafsky and James H Martin, "Speech and Language Processing: An introduction to Natural Language Processing, Computational Linguistics and Speech Recognition", 2 nd Edition, Prentice Hall, 2008.
- James Allen, "Natural Language Understanding", 2nd edition, Benjamin /Cummings 3. publishing company, 1995.
- Steven Bird, Ewan Klein and Edward Loper, "Natural Language Processing with Python", 4.
- Charniack, Eugene, "Statistical Language Learning", MIT Press, 1993. 5.



9 Hours

U18ITE0016 INFORMATION RETRIEVAL TECHNIQUES

L T P J C 3 0 0 0 3

COURSE OBJECTIVES:

- To understand the basics of information retrieval with pertinence to modeling, query operations and indexing
- To get an understanding of machine learning techniques for text classification and clustering.
- To understand the various applications of information retrieval giving emphasis to multimedia IR, web search
- To understand the concepts of digital libraries

COURSE OUTCOMES:

After successful completion of this course, the students should be able to

CO1:Build an Information Retrieval system using the available tools

CO2: Identify and design the various components of an Information Retrieval system **CO3:** Apply machine-learning techniques to text classification which is used for efficient Information Retrieval

CO4: Apply machine-learning techniques to text clustering

CO5:Design an efficient search engine and analyze the Web content structure

Pre-requisite : NIL

						С	O/PC) Maj	pping						
(S/M	[/W in	dicate	es stre	ength	of cor	relati	on)	S-S	trong,	M-M	Iediuı	n, W-	Weak		
COs					Duese	C		-(DO-)					1	DCO-	
COs	PO 1											PO 12	PSO 1	PSOs PSO 2	PSO 3
CO1	M	2	5	- -			/	0		10	11	12	M	2	5
CO2	М	М	М										М		
CO3	М		М		М								М		
CO4	М		М		М								М		
CO5	М		М	М	М					М		М	М		
Cour		essm	ent m	ethor	16				•						1

Course Assessment methods

Direct

- 1. Continuous Assessment Test I, II (Theory component)
- 2. Assignment, Group Presentation (Theory component)
- 3. End Semester Examination (Theory and Lab components)

Indirect

1. Course-end survey

INTRODUCTION: MOTIVATION

Basic Concepts - Practical Issues - Retrieval Process - Architecture - Boolean Retrieval -Retrieval Evaluation - Open Source IR Systems-History of Web Search - Web Characteristics-The impact of the web on IR ---IR Versus Web Search-Components of a Search engine **MODELING** 9 Hours

Taxonomy and Characterization of IR Models - Boolean Model - Vector Model - Term Weighting – Scoring and Ranking –Language Models – Set Theoretic Models - Probabilistic Models - Algebraic Models - Structured Text Retrieval Models - Models for Browsing 9 Hours

INDEXING

Static and Dynamic Inverted Indices - Index Construction and Index Compression. Searching -Sequential Searching and Pattern Matching. Query Operations -Query Languages - Query Processing - Relevance Feedback and Query Expansion - Automatic Local and Global Analysis - Measuring Effectiveness and Efficiency

CLASSIFICATION AND CLUSTERING

Text Classification and Naïve Bayes - Vector Space Classification - Support vector machines and Machine learning on documents. Flat Clustering - Hierarchical Clustering -Matrix decompositions and latent semantic indexing – Fusion and Meta learning

UNIT V – SEARCHING THE WEB

Searching the Web –Structure of the Web –IR and web search – Static and Dynamic Ranking – Web Crawling and Indexing - Link Analysis - XML Retrieval Multimedia IR: Models and Languages – Indexing and Searching Parallel and Distributed IR – Digital Libraries

Theory: 45 Tutorial: 0 **Practical:** 0 **Project: 0 Total: 45 Hours**

REFERENCES:

- 1. Christopher D. Manning, PrabhakarRaghavan, HinrichSchutze, -Introduction to Information Retrieval, Cambridge University Press, First South Asian Edition, 2008.
- 2. Implementing and Evaluating Search Engines, The MIT Press, Cambridge, Massachusetts London, England, 2010
- 3. Ricardo Baeza Yates, Berthier Ribeiro Neto, -Modern Information Retrieval: The concepts and Technology behind Search (ACM Press Books), Second Edition, 2011.
- 4. Stefan Buttcher, Charles L. A. Clarke, Gordon V. Cormack, —Information Retrieval

Signature of BOS Chairman, IT

9 Hours

9 Hours

L	Τ	Р	J	С
3	0	0	0	3

COURSE OBJECTIVES:

- Understand thesecurity and privacy challenges of IoT
- Understand system, application, and network security and privacy threats and vulnerabilities on IoT systems.

COURSE OUTCOMES:

After successful completion of this course, the students should be able to:

CO1: Explain the security and privacy requirements of IoT

CO2: Explain IoT security attacks.

CO3: Explain security issues in the front-end of IoT system

CO4: Explain security issues in the networking of IoT devices.

CO5: Explain security issues in the back-end of IoT system

Pre-requisite: U18ITT6002-Internet of Things – Architecture and Protocols

				C	O/PO I	Mappi	ng							PSC)
(S/M/W in	ndicate	s streng	gth of c	orrelati	on)	S-Stroi	ng, M	-Mediu	m, W-V	Veak					
	Programme Outcomes (POs)														
COs	PO	PO	PO	PO	PO	PO	PO	PO	PO	PO	PO	PO	1	2	3
	1	2	3	4	5	6	7	8	9	10	11	12			
CO 1	М	М											Μ		
CO 2	M	М											Μ		
CO 3	M	М											Μ		
CO 4	M	М			М								Μ		
CO 5	М	М			М								Μ		

COURSE ASSESSMENT METHODS:

DIRECT

- 1. Continuous Assessment Test I, II
- 2. Assignment, Group presentation
- **3.** End Semester Exam

INDIRECT

4. Course-end survey

THEORY COMPONENT CONTENTS

IoT Security Requirements

Fundamentals, Architecture of IoTs, IoT Security Requirements, IoT Privacy Preservation Issues.

Attack Models

Attack Models – Attacks to Sensors in IoTs, Attacks to RFIDs in IoTs, Attacks to Network Functions in IoTs, Attacks to Back-end Systems,

Security in Front-end

Security in Front-end Sensors and Equipment, Prevent Unauthorized Access to Sensor Data, M2M Security, RFID Security, Cyber-Physical Object Security, Hardware Security, Front-end System, Privacy Protection,

Networking Function Security

Networking Function Security- IoT Networking Protocols, Secure IoT Lower Layers, Secure IoT Higher Layers, Secure Communication Links in IoTs,

Security in Back-end

Back-end Security -Secure Resource Management, Secure IoT Databases, Security Products-Existing Testbed on Security and Privacy of IoTs, Commercialized Products

Practical: 0 Theory: 45 Tutorial: 0 **Project: 0 Total hours:45**

REFERENCES:

- 1. Fei HU, "Security and Privacy in Internet of Things (IoTs): Models, Algorithms, and Implementations", CRC Press, 2016
- 2. Russell, Brian and Drew Van Duren, "Practical Internet of Things Security", Packt Publishing, 2016.
- 3. Ollie Whitehouse, "Security of Things: An Implementers' Guide to Cyber-Security for Internet of Things Devices and Beyond", NCC Group, 2014

Signature of BOS Chairman, IT

9 Hours

9 Hours

9 Hours

9 Hours

U18ITE0018 PROFESSIONAL READINESS FOR

L T P J C 0 0 6 0 3

INNOVATION, EMPLOYABILITY AND ENTREPRENEURSHIP

COURSE OUTCOMES

After successful completion of this course, the students should be able to

CO1:	Upskill in emerging technologies and apply to real industry-level use cases.
CO2:	Understand agile development process.
CO3:	Develop career readiness competencies, Team Skills / Leadership qualities
CO4:	Develop Time management, Project management skills and Communication Skills.
CO5 :	Use Critical Thinking for Innovative Problem Solving
CO6:	Develop entrepreneurship skills to independently work on products.

Pre-requisites :Nil

()	CO/PO MAPPING (S/M/W indicates strength of correlation) S-Strong, M-Medium, W-Weak									ak	CO/PSO Mapping				
COs	PROGRAMME OUTCOMES (POs)											PSOs			
COS	PO1	PO2	PO3	PO4	PO5	PO6	PO7	PO8	PO9	PO10	PO11	PO12	PSO1	PSO2	PSO3
CO1	S	M	S	S	S				M			M	S		
CO2	S		М										М		
CO3									S			M			
CO4									M	S	S	S			
CO5	М	M	S	S									S		
CO6			М			S	М	М	S				Μ		

COURSE SESSMENT METHODS

DIRECT

Continuous Project Based Assessment

INDIRECT

Course-end survey

TABLE 1: ACTIVITIES

Activity Name	Activity Description	Time (weeks
Choosing a Project	Selecting a project from the list of projects categorized various technologies & business domains	2
Team Formation	Students shall form a team of 4 Members before enrolling to a project. Team members shall distribute the project activities among themselves.	1
Hands on Training	Students will be provided with hands-on training on selected technology in which they are going to develop the project.	2
Project Development	Project shall be developed in agile mode. The status of the project shall be updated to the mentors via appropriate platform	6
Code submission,Project Doc and Demo	Project deliverables must include the working code, project document and demonstration video. All the project deliverables are to be uploaded to cloud-based repository such as GitHub.	3
Mentor Review and Approval	Mentor will be reviewing the project deliverables as per the milestone schedule and the feedback will be provided to the team.	1
Evaluation and scoring	Evaluators will be assigned to the team to evaluate the project deliverables, and the scoring will be provided based on the evaluation metrics	1
TOTAL		16 WEEKS

MANDATORY COURSES

U18TLR1001- HERITAGE OF TAMILS

Course Outcomes

After successful completion of this course, the students should be able to

CO1: Enhance the fundamental knowledge of tamil language and literature

CO2: Understand the heritage ,rock art paintings to modern art sculpture

CO3: Acquire essential knowledge in the folk and martial arts

CO4: Understand the importance of role thinai concept of tamils.

CO5: Gain the knowledge of contribution by tamils to indian national movement and indian culture

UNIT I LANGUAGE AND LITERATURE

Language Families in India - Dravidian Languages – Tamil as aClassical Language - Classical Literature in Tamil – Secular Nature of Sangam Literature – Distributive Justice in Sangam Literature - Management Principles in Thirukural - Tamil Epics and Impact of Buddhism & Jainism in Tamil Land - Bakthi Literature Azhwars and Nayanmars - Forms of minor Poetry - Development of Modern literature in Tamil - Contribution of Bharathiyar and Bharathidhasan.

UNIT II HERITAGE - ROCK ART PAINTINGS TO MODERN ART – SCULPTURE

Hero stone to modern sculpture - Bronze icons - Tribes and their handicrafts - Art of temple car making - - Massive Terracotta sculptures, Village deities, Thiruvalluvar Statue at Kanyakumari, Making of musical instruments - Mridhangam, Parai, Veenai, Yazh and Nadhaswaram - Role of Temples in Social and Economic Life of Tamils.

UNIT III FOLK AND MARTIAL ARTS

Therukoothu, Karagattam, Villu Pattu, Kaniyan Koothu, Oyillattam, Leather puppetry, Silambattam, Valari, Tiger dance - Sports and Games of Tamils.

UNIT IV THINAI CONCEPT OF TAMILS

Flora and Fauna of Tamils & Aham and Puram Concept from Tholkappiyam and Sangam Literature - Aram Concept of Tamils - Education and Literacy during Sangam Age - Ancient Cities and Ports of Sangam Age - Export and Import during Sangam Age - Overseas Conquest of Cholas.

	L	Т	Р	J	С
ľ	1	0	0	0	1

UNIT V CONTRIBUTION OF TAMILS TO INDIAN NATIONAL MOVEMENT AND INDIAN CULTURE

Contribution of Tamils to Indian Freedom Struggle - The Cultural Influence of Tamils over the other parts of India – Self-Respect Movement - Role of Siddha Medicine in Indigenous Systems of Medicine – Inscriptions & Manuscripts – Print History of Tamil Books.

TOTAL : 15 PERIODS

TEXT-CUM-REFERENCE BOOKS

1. Social Life of Tamils (Dr.K.K.Pillay) A joint publication of TNTB & ESC and RMRL – (in print)

2. Social Life of the Tamils - The Classical Period (Dr.S.Singaravelu) (Published by: International Institute of Tamil Studies.

3. Historical Heritage of the Tamils (Dr.S.V.Subatamanian, Dr.K.D. Thirunavukkarasu) (Published by: International Institute of Tamil Studies).

4. The Contributions of the Tamils to Indian Culture (Dr.M.Valarmathi) (Published by: International Institute of Tamil Studies.)

5. Keeladi - 'Sangam City Civilization on the banks of river Vaigai' (Jointly Published by: Department ofArchaeology & Tamil Nadu Text Book and Educational Services Corporation, Tamil Nadu)

6. Studies in the History of India with Special Reference to Tamil Nadu (Dr.K.K.Pillay) (Publishedby: The Author)

7. Porunai Civilization (Jointly Published by: Department of Archaeology & Tamil Nadu Text Bookand Educational Services Corporation, Tamil Nadu)

8. Journey of Civilization Indus to Vaigai (R.Balakrishnan) (Published by: RMRL) – Reference Book

U18CSR1001

L	Т	Р	J	С
2	0	0	0	2

REAMBLE

This course introduces various emerging technologies to enable the students to stay relevant and to thrive towards domain.

OUTCOMES:

CO1- Understand the emergence of cutting-edge technologies and their impact on the businesses.

CO2 – Understand the evolution of techno entrepreneurial ecosystems

CO3- Analyse the ways in which the disruptive technologies play a pivotal role in solving contemporary and futuristic real-world operations.

DATA SCIENCE, ANALYTICS AND VISUALIZATION

Data as the new oil - Data-Driven Innovation- Big Data Technologies – Data Analysis vs Data Analytics – Data Visualization – Decision making through Data - Ethical and Privacy Challenges - Trends – opportunities – skills.

AUTOMATION & AI

Information Systems – ERP – CRM – Robotic Process Automation - AI basics - Machine Learning - Neural networks - Deep Learning - Natural Language Processing - Computer Vision -Generative Adversarial Networks (GANs) – Robotics – Ethical AI and Regulatory Considerations - Global Investments – Sustainability - Trends – opportunities – skills.

INTERNET OF THINGS & UNMANNED ARIAL VEHICLES

Characteristics of IoT – Physical Design of IoT - Logical Design of IoT – Enabling Technologies – IoT Components – IoT Prototyping – IoT Devices – Applications: Home Automation – Industry 4.0 - Smart Cities - Unmanned Aerial Vehicles & types - UAV Technologies: Urban Air Mobility (UAM), Vertically Integrated Drones, Drone Swarms - Counter-Drone Technology-Energy Efficiency and Sustainability - Trends – Opportunities – Skills.

CLOUD & EDGE COMPUTING

Cloud models – Cloud applications - storage, Collaborative documents, presentations, spreadsheets – SAAS – PAAS – IAAS -Benefits of cloud – Challenges in cloud computing – Edge Computing – Forms of Edge Computing – EDGE VS Cloud - Trends – opportunities – skills.

EXTENDED REALITY

Basics of XR - XR Landscape - Intro to AR-VR-MR Concepts – Metaverse - MR Strategy & Remote Collaboration – Spatial computing - Challenges and Ethical Considerations – Skills - Trends – opportunities.

Signature of BOS Chairman, IT

3 HRS

3 HRS

3 HRS

3 HRS

4 HRS

NETWORKING & DISTRIBUTED COMPUTING

Layered Architecture – Networking tools – 5G and Beyond – Software Defined Networks – Network Monitoring and analysis – Distributed Computing – Distributed Sensor Networks – Blockchain fundamentals – DAO - Trends – opportunities – skills.

WEB AND SOFTWARE DEVELOPMENT

Web Technologies - Web 3.0 – Need for Software Engineering – Full stack development – Mobile application development – front end - backend - Meta Developer Circles & forums - Cross-platform application development – UI & UX - Open-Source development – Responsive Web Design - Trends – opportunities – skills.

CYBERSECURITY

Fundamentals - Security goals, mechanisms and Services – Cyber Defence – Offensive Cyber Security - Cyber forensics – Malware Analysis – Threat Intelligence - Threat Hunting - Security technologies - Cyber warfare – Cyber Physical System – Trends – opportunities – skills. User behaviour analysis -

INNOVATION AND TECHNOPRENEURSHIP

Innovation and Creativity - Entrepreneurial Mindset - Identifying Opportunities - Business Planning - Product Development and Innovation - Technology Commercialization -Marketing and Branding - Entrepreneurial Leadership - Entrepreneurial Ecosystems - Trends – opportunities – skills.

TOTAL 30 HRS

REFERENCES

- 1. Davy Cielen, Arno D B Meysman, Mohamed Ali, "Introducing Data Science: Big Data, Machine Learning, and More, Using Python Tools", 2016.
- 2. S. Russell and P. Norvig, "Artificial Intelligence: A Modern Approach", Prentice Hall, Fourth edition, 2020.
- Höller, J., Tsiatsis, V., Mulligan, C., Karnouskos, S., Avesand, S., & Boyle, D., "From Machine-to-Machine to the Internet of Things: Introduction to a New Age of Intelligence", Springer, 2019. Daniel Tal and John Altschuld, "Drone Technology in Architecture, Engineering and Construction: A Strategic Guide to Unmanned Aerial Vehicle Operation and Implementation", 2021 John Wiley & Sons, Inc
- 4. B. Lawal, "Cloud Computing Fundamentals: Learn the Latest Cloud Technology and Architecture with Real-World Examples and Applications", A. B. Lawal publication, 2020.

Signature of BOS Chairman, IT

3 HRS

4 HRS

3 HRS

4 HRS

- 5. Ralf Doerner, Wolfgang Broll, Paul Grimm, Bernhard Jung," Virtual and Augmented Reality (VR/AR), Foundations and Methods of Extended Realities (XR)"Springer Cham
- 6. Andrew S Tanenaum, David Wetherall, "Computer Networks", Pearson Prentice Hall, Fifth edition, 2011.
- Joseph J. Bambara, Paul R. Allen, Kedar Iyer, Rene Madsen, Solomon Lederer, Michael Wuehler, "Blockchain: A Practical Guide to Developing Business, Law, and Technology Solutions", McGraw-Hill, 2018.
- 8. . Nico Loubser, "Software Engineering for Absolute Beginners: Your Guide to Creating Software Products", First edition, 2021.
- 9. William Stallings, "Cryptography and Network Security Principles and Practices", Pearson Education; Seventh edition, 2017.
- 10. Pankaj Goyal, "Before You Start Up : How to Prepare to Make Your Startup Dream a Reality", Fingerprint Publishing, 2017.

Assessments

- Continuous Assessment (50 marks)
 - MCQS (10 questions) on every cohort in Coursera- 9 assessments (one per cohort).
 - This can be aggregated to 50 marks.
- End Semester Examination (50 marks)

Students should register in anyone cohort of their interest and they should do a presentation (individual/2 per team) on what verticals they are interested in for 15 minutes. (poster presentation- one block on their interest, other part can be overall understanding on new technologies)

1	· · · · · · · · · · · · · · · · · · ·			1					
Presenting:		Mostly	Less focused; Content						
Clarity of	Content is very	focused; Content is	is less clear; Keeps	unfocussed;					
Presentation	clear; Good	mostly clear; Keeps	very almost to time	Content is unclear;					
[20 Marks]	timing	almost	[10]	Runs over time or					
	[20]	to time [15]		too brief [5]					
Engages audience:	Audience fully	Audience mostly	Audience slightly	Audience not					
Keeps	engaged; Invokes	engaged;	engaged; Invokes	engaged;					
audience attention /	useful discussion	Invokes some	some discussion	Inability to					
group engaged. [10	[10]	discussion [7.5]	[5]	invoke discussion					
Marks]				[2.5]					
Active discussion/	If the student raises	If the student raises an	If the student raises a	If the student raises a					
participation of the	an excellent	good question with	question with little	question					
presenter while others	question with proper	proper understanding	understanding of the	[2.5]					
are presenting. [10	understanding of the		context [5]						
Marks]	context [10]								
Clarifying Doubts [10	Convincing	Adequate response to	Few responses to	Inability to answer					
Marks	responses to	questions [7.5]	questions [5]	questions [2.5]					
	questions [10]								
	Tota	al Marks : 50 Marks							

The Challenges of ICT-enabled Financial Inclusion, Measurement and Metrics for ICT and theSDGs, Managing Data for the SDGs, ICT Innovation for Statistical Development, Engaging with Data: Communications and Citizen Empowerment, ICT for Monitoring the SDGs.

Module 3:

10 Hrs

Artificial Intelligence for Development, Implications for Discrimination and Exclusion, The Human Side of AI: Risks and Ethics ,Concerns for our Digital Future, Privacy and the Importance of Trust ,Knowing your Data Rights ,Cybersecurity, Combatting Disinformation , The Way Forward , The New Workforce: Six Points about the Future of Work ,The Open Movement ,Closing Thoughts on ICT for the SDGs

Theory: 15	Tutorial: 0	Practical: 30	Project: 0	Total: 30 Hours

References:

1. Ramanathan, U. (2015). Considering Social Implications of Biometric Registration. IEEE Technology and Society Magazine.

2. Tannam, E. (2018, Jul. 26). How can smart cities make data a public good before time runs out? Silicon Republic.

3. Garvie, C., Beydoya, A., & Frankle, J. (2016, Oct. 18). The Perpetual Line-Up: Unregulated Police Face Recognition in America. perpetuallineup.org. Georgetown Law Center on Privacy & Technology. [Executive Summary and Introduction only.]

4. Hollister, S. (2018, Jul. 27). Congressmen demand answers after Amazon facial recognition matches them to mugshots.

5. Raso, F., Hilligoss, H., Krishnamurthy, V., Bavitz, C., & Kim, L. (2018). Human Rights & Artificial Intelligence: Opportunities & Risks. Berkman Klein Center for Internet & Society at Harvard University.

6.Raso, F., Hilligoss, H., Krishnamurthy, V., Bavitz, C., & Kim, L. (2018). Human Rights & Artificial

Intelligence: Opportunities & Risks. Berkman Klein Center for Internet & Society at Harvard University.

7. Zadek, S., & Bayat-Renoux, F. (2018). "Harnessing Digital Finance for Sustainable

Development." Financing the UN Development System: Opening Doors. (Pages 130-131only)

U18CHT4000 Environmental Science and Engineering (Common to All branches)

L	Τ	Р	J	С
3	0	0	0	0

COURSE OUTCOMES

After successful completion of this course, the students would be able to

- CO 1: Analyze the impact of engineering solutions in a global and societal context.
- CO 2: Discuss contemporary issues that results in environmental degradation and would attempt to provide solutions to overcome those problems.
- CO 3: Highlight the importance of ecosystem and biodiversity.
- CO 4: Consider issues of environment and sustainable development in his/her personal and professional undertakings.
- CO 5: Paraphrase the importance of conservation of resources.
- CO 6: Play an important role in transferring a healthy environment for future generations.

PRE -REQUISITE: NIL

	CO/PO Mapping											
(S/M/W :	(S/M/W indicates strength of correlation) S-Strong, M-Medium, W-Weak											
]	Program	mme O	utcome	es (POs)			
COs	PO 1	PO 2	PO 3	PO 4	PO 5	PO 6	PO 7	PO 8	PO 9	РО	PO	PO
										10	11	12
CO 1		Μ					S		M			
CO 2						Μ				Μ		
CO 3							M					
CO 4						М	S					
CO 5							S					
CO 6			W				S					Μ

COURSE ASSESSMENT METHODS

Direct	Indirect
1. Internal Test I	Course end survey
2. Internal Test II	
3. Assignment	
4. Group presentation	
5. End Semester Exam	

INTRODUCTION TO ENVIRONMENTAL STUDIES AND ATURAL RESOURCES

14 Hours

Definition, scope and importance – Need for public awareness – Forest resources: Use and overexploitation, deforestation, case studies – Timber extraction, mining, dams and their effects on

forests and tribal people.

Water resources: Use and overutilization of surface and ground water, conflicts over water, dams – benefits and problems – Water conservation, rain water harvesting, watershed management.

Mineral resources: Use and exploitation, environmental effects of extracting and using mineral resources, case studies.

Food resources: World food problems, changes caused by agriculture and overgrazing, effects of modern agriculture, fertilizer-pesticide problems, case studies.

Energy resources: Growing energy needs, renewable and nonrenewable energy sources, use of alternate energy sources, case studies.

Land resources: Land as a resource, land degradation, man induced landslides, soil erosion and desertification, Wasteland reclamation – Role of an individual in conservation of natural resources.

ECOSYSTEMS AND BIODIVERSITY

ECOSYSTEM: Concept of an ecosystem – Structure and function of an ecosystem: Producers, consumers and decomposers, Food chain, Food web, Energy flow in the ecosystem and Ecological pyramids – Ecological succession – Introduction, types, characteristic features, structure and function of the (a) Forest ecosystem (b) Grassland ecosystem (c) Desert ecosystem (d) Aquatic ecosystems (ponds, streams, lakes, rivers, oceans, estuaries).

BIODIVERSITY: Introduction to Biodiversity – Definition: genetic, species and ecosystem diversity – Bio geographical classification of India – Value of biodiversity: consumptive use, productive use, social, ethical, aesthetic values – India as a mega-diversity nation – Hot-spots of biodiversity – Threats to biodiversity: habitat loss, poaching of wildlife, man-wildlife conflicts – Endangered and endemic species of India – Conservation of biodiversity: In-situ and Ex-situ conservation of biodiversity.

ENVIRONMENTAL POLLUTION

Definition – Causes, effects and control measures of: (a) Air pollution – Organic and inorganic pollution – cyclone separator, electrostatic precipitator (b) Water pollution (c) Heavy metal pollution (d) Noise pollution (e) Thermal pollution (f) Nuclear hazards – Role of an individual in prevention of pollution – Pollution case studies – Solid waste and hazardous Management: Causes, effects and control measures from factories, small scale and large scale industries – Waste minimization – Disaster management: floods, earthquake, cyclone and landslides.

SOCIAL ISSUES AND THE ENVIRONMENT

From Unsustainable to Sustainable development – Urban problems related to energy – Resettlement and rehabilitation of people; its problems and concerns, case studies – Issues and possible solutions – Climate change, global warming, acid rain, ozone layer depletion – Environment Production Act – Air (Prevention and Control of Pollution) Act – Water (Prevention and control of Pollution) Act – Wildlife Protection Act – Forest Conservation Act – Issues involved in enforcement of environmental legislation – Human Rights.

Signature of BOS Chairman, IT

7 Hours

8 Hours

HUMAN POPULATION AND THE ENVIRONMENT

Population growth and explosion – Welfare Program – Environment and human health – Communicable disease – Role of Information Technology in Environment and human health – Case studies.

Theory: 45Tutorial: 0Practical: 0Project: 0Total: 45 Hours

REFERENCES

- 1. G. Tyler Miller and Scott Spoolman, 'Environmental Science', Fourteenth Edition, Brooks Cole, 2012.
- 2. Gilbert M. Masters and Wendell P. Ela, 'Introduction to Environmental Engineering and Science', Third Edition, Pearson Education, 2013.
- 3. BharuchaErach, 'The Biodiversity of India', Mapin Publishing Pvt. Ltd., Ahmedabad, 2002.
- 4. Trivedi R.K and P.K.Goel, 'Introduction to Air Pollution', Techno-Science Publications, 2003.
- 5. Trivedi R.K., 'Handbook of Environmental Laws, Rules, Guidelines, Compliances and Standards', Vol. I and II, Enviro Media, 1996.
- 6. Cunningham, W.P.Cooper and T.H.Gorhani, 'Environmental Encyclopedia', Jaico Publication House, Mumbai, 2001.
- 7. Wager K.D., 'Environmental Management', W.B. Saunders Co., Philadelphia, USA, 1998.
- 8. Colin R. Townsend, Michael Begon and John L. Harper, 'Essentials of Ecology', Third Edition, Blackwell Publishing, 2008.

Signature of BOS Chairman, IT

U18INT5000

CONSTITUTION OF INDIA (Mandatory course)

L	Т	Р	J	С
2	0	0	0	0

COURSE OUTCOMES:

After successful completion of this course, the students will be able to:

CO 1: Gain Knowledge about the Constitutional Law of India

CO 2: Understand the Fundamental Rights and Duties of a citizen

CO 3: Apply the concept of Federal structure of Indian Government

CO 4: Analyze the Amendments and Emergency provisions in the Constitution

CO 5: Develop a holistic approach in their life as a Citizen of India

Pre-requisites :NIL

(S/M/	CO/PO Mapping (S/M/W indicates strength of correlation) S-Strong, M-Medium, W-Weak											
COs					Progr	amme(Dutcom	nes(POs	5)			
	PO1	PO2	PO3	PO4	PO5	PO6	PO7	PO8	PO9	PO10	PO11	PO12
CO1						Μ			W			S
CO2						S		S				М
CO3									M	S		W
CO4								W	M			М
CO5						М		M				S
CO6												

COURSE ASSESSMENT METHODS

Direct

- 1. Group Activity / Quiz/ Debate / Case studies
- 2. Class test / Assignment

Indirect Surveys

THEORY COMPONENT:

Module.1: Introduction to Indian Constitution

Meaning of the constitution law and constitutionalism - Historical perspective of the Constitution - Salient features and characteristics of the Constitution of India

Module.2: Fundamental Rights

Scheme of the fundamental rights - Right to Equality - Fundamental Right under Article 19 - Scope of the Right to Life and Liberty - Fundamental Duties and its

Signature of BOS Chairman, IT

8 hours

а

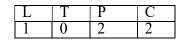
4 hours

legal status - Directive Principles of State Policy - Its importance and imple	ementation
Module.3:Federal Structure Federal structure and distribution of legislative and financial powers betwee the Union and the States - Parliamentary Form of Government in India - The constitutional powers and status of the President of India	8 hours en
Module.4:Amendment to Constitution Amendment of the Constitutional Powers and Procedure - The historical perspectives of the constitutional amendments in India	6 hours
Module.5:Emergency Provisions National Emergency, President Rule, Financial Emergency Local Self Government – Constitutional Scheme in India	4 hours
Theory: 30 Tutorial: 0 Practical: 0 Project: 0 Total: 3	0 hours

REFERENCES

 <u>Constitution of India - Ministry of Law & Justice</u> – PDF format awmin.nic.in/coi/coiason29july08.pdf
 <u>Introduction to the Constitution of India by</u> DurgadasBasu
 The Constitution of India – Google free material www.constitution.org/cons/india/const.html
 <u>Parliament of India</u> – PDF format download.nos.org/srsec317newE/317EL11.pdf
 The Role of the President of India – By Prof.Balkrishna
 Local Government in India – E Book - <u>Pradeep Sachdeva</u> https://books.google.com/books/.../Local Government in In...

FIRST YEAR- EDGE COURSES



U18ITR0001 Fundamentals of Digital Design

Faculty Coordinator: Ms .RAJALAKSHMI S/AP/CIVIL

Course Outcomes:

After successful completion of this course students should be able to:

CO1:Create and identify designs that adhere to the basic principles of graphic design.

CO2: Use and create simple visual designs and elements using Adobe software package (Adobe Illustrator or Adobe Photo shop or Adobe In Design)

CO3: Differentiate between good and bad user interfaces and analyse design aspects with positive user experience using Figma.

MODULE	COMPONENTS	HOURS
Fundamentals of	• What is Graphic Design?	
Graphic Design	Elements of Graphic Design	7
	Types and Formsof Graphic Design	,
	Colour Discord	
	RGBand CMYK	
	Raster and Vector differences	
Basics of Adobe	Canvas Settings, Layers	
Illustrator	Getting to know Shapes and Tools	7
	Pentool and masking	,
	Illustration process	
	Logo Designing	
	Common mistakes to avoid	
Introduction to	Getting to know Effects and Tools	
Photoshop	Key differences between Illustrator and Photoshop	
	• Popular design techniques in photo shop	7
	Masking	7
Basics of In Design	Understanding book layout	
	• Where can we use In Design	2
	Key features	

Basics of UI/UX	Difference between UI and UX	
	• Importance of UI	7
	• Identification of good and bad UI based on UX	
	Getting familiar with Figma	
	• Wire framing	
	Basic UI creation	

U18ITR0002 MOBILE APP DEVEPLOMENT USING MIT

Faculty Name & Designation/Dept: Mr.V.Gunaseela

Manikandan/Technical Lead/Innovate Engineering Products, Hosur

Course Outcomes:

After successful completion of this course, the students should be able to

CO1: Understand the MIT app inventor emulator environment

CO2: Troubleshoot installation, Repositories and compatibility issues

CO3 Handle advance features of MIT app inventor for interfacing sensors with cloud

CO4: Execute testing and debugging procedure to solve live app development issues

CO5: Apply MIT modern tools technology to implement app for given new project

Hours
10
10
10

Total: 30 Hours

Course Assessment: Continuous Assessment **Reference Books:**

 L
 T
 P
 C

 1
 0
 2
 2

- 1. David Wolber, Hal Abelson, Ellen Spertus, and Liz Looney, App Inventor 2: Create your own Android Apps, O'REILLY, 2014.
- 2. Karen Lang and Selim Tezel, Become an App Inventor, MIT Computer Science and Artificial Intelligence Laboratory, 2022.
- 3. Sarah Guthals, Building a Mobile App: Design and Program Your Own App, Dummies, 2017.

U18ITR0003 SOFTWARE ENTROPY

L	Т	Р	С
1	0	2	2

Faculty Name&Designation/Dept:Mr.M.Kalimuthu/Technical Lead/Innovate Engineering Products, Hosur

Course Outcomes:

After successful completion of this course, the students should be able to

CO1: Understand the MS Office working environment

CO2: Perform documentation tasks using MS Office

CO3 Handle Google tools for project presentation mailing communication

CO4: Execute editing steps to manipulate Imaging, Audio and video systems using Active presenter

CO5: Develop poster - Brochure and modern resume using canva

Module	Hours	
Module 1: EXPERTISE WITH MICROSOFT OFFICE		
Text Basics: Text Formatting and saving file - Working with Objects - Header & Footers - Working with bullets and numbered lists - Styles and ContentMerging Documents - Sharing and Maintaining Document - Proofing the document - Mail Merge - Formatting excel work book - Perform Calculations with Function - Sort and Filter Data with Excel - Create Effective Charts to Present Data Visually - Analyze Data Using Pivot- Tablesand Pivot Charts - Setting Up PowerPoint Environment: Creating slides and applyingthemes Working with bullets andnumbering - Hyperlinks and Action Buttons - Working with Movies and Sounds		
Module 2: WORKING WITH GOOGLE TOOLS Google Forms – Spreadsheets -G-meet – Emailing: Content writingHyperlinks -Digital Content Execution - Email attachments, Browsing, Search engines		
Module 3: IMAGE-AUDIO-VIDEO EDITING Introduction to Active Presenter : Content Creation - Importing Online Content - Introduction to Canva: Poster and Brochure design - Modern Resume Preparation		
Total: 30 Hours	1	

Course Assessment: Continuous Assessment **Reference Books**:

- 1. Peter Weverka and Timothy L. Warner, Office 365 All-in-One for Dummies, July 2019
- 2. Torben Lage Frandsen, Microsoft Office Word, bookboon, 2010
- 3. Book by Curtis Frye and Joan Preppernau, Microsoft Office 2019 Step by Step, 2018
- 4. by Tammy Worcester, and David Hoerger, Google Tools For Teaching and Learning: 4th Edition Spiral-bound,Google Inc 2010

5. Patrick Ejeke , Professional Tips and Tricks When You Design with Canva, Kindle Edition, 2022